MISSOURI PUBLIC SERVICE COMMISSION

STAFF REPORT COST OF SERVICE APPENDICES

KANSAS CITY POWER & LIGHT COMPANY

FILE NO. ER-2010-0355

Jefferson City, Missouri November 2010

NP

MISSOURI PUBLIC SERVICE COMMISSION

STAFF REPORT
COST OF SERVICE

APPENDIX 1Staff Credentials

KANSAS CITY POWER & LIGHT COMPANY

FILE NO. ER-2010-0355

APPENDIX 1

STAFF CREDENTIALS TABLE OF CONTENTS

Bax, Alan J.	. 1
Beck, Daniel I	. 4
Cecil, Walt	.7
Featherstone, Cary G	.9
Fred, Carol Gay	21
Gross, Randy S.	25
Harris, V. William	27
Harrison, Paul R.	32
Hyneman, Charles R.	43
Kang, Hojong.	50
Lakhanpal, Manisha	51
Lange, Shawn E.	53
Lyons, Karen.	54
Majors, Keith A.	55
Maloney, Erin L.	54
McMellen, Amanda C.	57
Murray, David	61
Prenger, Bret G	67
Rice, Arthur W., PE	69
Rogers, John A.	71
Warren, Henry E., Ph.D	73
Wan Saaung Joun	77

ALAN J. BAX

I graduated from the University of Missouri - Columbia with a Bachelor of Science degree in Electrical Engineering in December 1995. Concurrent with my studies, I was employed as an Engineering Assistant in the Energy Management Department of the University of Missouri - Columbia from the Fall of 1992 through the Fall of 1995. Prior to this, I completed a tour of duty in the United States Navy, completing a course of study at the Navy Nuclear Power School and a Navy Nuclear Propulsion Plant. Following my graduation from the University of Missouri - Columbia, I was employed by The Empire District Electric Company (Empire or Company) as a Staff Engineer until August 1999, at which time I began my employment with the Staff of the Missouri Public Service Commission (Staff). I am a member of the Institute of Electrical/Electronic Engineers (IEEE).

TESTIMONY AND REPORTS BEFORE THE MISSOURI PUBLIC SERVICE COMMISSION

BY ALAN J. BAX

COMPANY	CASE NUMBER
Aquila Networks – MPS	ER-2004-0034
Union Electric Company d/b/a AmerenUE	EO-2004-0108
Empire District Electric Company	ER-2002-0424
Kansas City Power and Light	EA-2003-0135
Union Electric Company d/b/a AmerenUE	EO-2003-0271
Aquila Networks – MPS	EO-2004-0603
Union Electric Company d/b/a AmerenUE	EC-2002-0117
Three Rivers and Gascosage Electric Coops	EO-2005-0122
Union Electric Company d/b/a AmerenUE	EC-2002-1
Empire District Electric Company	ER-2001-299
Aquila Networks – MPS	EA-2003-0370
Union Electric Company d/b/a AmerenUE	EW-2004-0583
Union Electric Company d/b/a AmerenUE	EO-2005-0369
Trigen Kansas City	HA-2006-0294
Union Electric Company d/b/a AmerenUE	EC-2005-0352
Missouri Public Service	ER-2001-672
Aquila Networks – MPS	EO-2003-0543
Kansas City Power and Light	ER-2006-0314
Macon Electric Coop	EO-2005-0076
Aquila Networks – MPS	EO-2006-0244
Union Electric Company d/b/a AmerenUE	EO-2003-0271
Union Electric Company d/b/a AmerenUE	EC-2004-0556
Union Electric Company d/b/a AmerenUE	EC-2004-0598
Empire District Electric Company	ER-2004-0570
Union Electric Company d/b/a AmerenUE	EC-2005-0110
Union Electric Company d/b/a AmerenUE	EC-2005-0177
Union Electric Company d/b/a AmerenUE	EC-2005-0313
Empire District Electric Company	EO-2005-0275
Aquila Networks – MPS	EO-2005-0270
Union Electric Company d/b/a AmerenUE	EO-2006-0145
Empire District Electric Company	ER-2006-0315
Aquila Networks – MPS	ER-2005-0436
Union Electric Company d/b/a AmerenUE	EO-2006-0096
Union Electric Company d/b/a AmerenUE	EO-2008-0031
Empire District Electric Company	ER-2008-0093
Missouri Rural Electric Cooperative	EO-2008-0332
Grundy Electric Cooperative	EO-2008-0414

Osage Valley Electric Cooperative	EO-2009-0315
Union Electric Company d/b/a AmerenUE	EO-2008-0310
Aquila Networks – MPS	EA-2008-0279
West Central Electric Cooperative	EO-2008-0339
Empire District Electric Company	EO-2009-0233
Union Electric Company d/b/a/ AmerenUE	EO-2009-0272
Empire District Electric Company	EO-2009-0181
Union Electric Company d/b/a AmerenUE	ER-2008-0318
Kansas City Power and Light	ER-2009-0089
Kansas City Power and Light – GMO	ER-2009-0090
Union Electric Company d/b/a AmerenUE	ER-2010-0036
Union Electric Company d/b/a AmerenUE	ER-2010-0036
Empire District Electric Company	ER-2010-0130
Laclede Electric Cooperative	EO-2010-0125
Union Electric Company d/b/a AmerenUE	EC-2010-0364
Union Electric Company d/b/a AmerenUE	ER-2011-0052
Kansas City Power and Light	ER-2010-0355
Kansas City Power and Light – GMO	ER-2010-0356

Daniel I. Beck, P.E.

Supervisor of the Engineering Analysis Section of the Energy Department Utility Operations Division

Missouri Public Service Commission P.O. Box 360 Jefferson City, MO 65102

I graduated with a Bachelor of Science Degree in Industrial Engineering from the University of Missouri at Columbia. Upon graduation, I was employed by the Navy Plant Representative Office in St. Louis, Missouri as an Industrial Engineer. I began my employment at the Commission in November, 1987, in the Research and Planning Department of the Utility Division (later renamed the Economic Analysis Department of the Policy and Planning Division) where my duties consisted of weather normalization, load forecasting, integrated resource planning, cost-of-service and rate design. In December, 1997, I was transferred to the Tariffs/Rate Design Section of the Commission's Gas Department where my duties include weather normalization, annualization, tariff review, cost-of-service and rate design. Since June 2001, I have been in the Engineering Analysis Section of the Energy Department, which was created by combining the Gas and Electric Departments. I became the Supervisor of the Engineering Analysis Section, Energy Department, Utility Operations Division in November 2005.

I am a Registered Professional Engineer in the State of Missouri. My registration number is E-26953.

List of Cases in which prepared testimony was presented by: DANIEL I. BECK

Company Name	Case No.
Union Electric Company	EO-87-175
The Empire District Electric Company	EO-91-74
Missouri Public Service	ER-93-37
St. Joseph Power & Light Company	ER-93-41
The Empire District Electric Company	ER-94-174
Union Electric Company	EM-96-149
Laclede Gas Company	GR-96-193
Missouri Gas Energy	GR-96-285
Kansas City Power & Light Company	ET-97-113
Associated Natural Gas Company	GR-97-272
Union Electric Company	GR-97-393
Missouri Gas Energy	GR-98-140
Missouri Gas Energy	GT-98-237
Ozark Natural Gas Company, Inc.	GA-98-227
Laclede Gas Company	GR-98-374
St. Joseph Power & Light Company	GR-99-246
Laclede Gas Company	GR-99-315
Utilicorp United Inc. & St. Joseph Light & P	ower Co. EM-2000-292
Union Electric Company d/b/a AmerenUE	GR-2000-512
Missouri Gas Energy	GR-2001-292
Laclede Gas Company	GR-2001-629
Union Electric Company d/b/a AmerenUE	GT-2002-70
Laclede Gas Company	GR-2001-629
Laclede Gas Company	GR-2002-356
Union Electric Company d/b/a AmerenUE	GR-2003-0517
Missouri Gas Energy	GR-2004-0209
Atmos Energy Corporation	GR-2006-0387
Missouri Gas Energy	GR-2006-0422
Union Electric Company d/b/a AmerenUE	GR-2007-0003
The Empire District Electric Company	EO-2007-0029/EE-2007-0030
Laclede Gas Company	GR-2007-
The Empire District Electric Company	EO-2008-0043
Missouri Gas Utility, Inc.	GR-2008-0060
The Empire District Electric Company	ER-2008-0093
Union Electric Company d/b/a AmerenUE	ER-2008-0318
Kansas City Power & Light Company	ER-2009-0089 Appendix 1, Page 5

0208

	Company Name	Case No.
	KCP&L Greater Missouri Operations Company	ER-2009-0090
	Missouri Gas Energy	GR-2009-0355
	The Empire District Gas Company	GR-2009-0434
	Union Electric Company d/b/a AmerenUE	ER-2010-0036
	Laclede Gas Company	GR-2010-
0171		
	Atmos Energy Corporation	GR-2010-0192

WALT CECIL

PRESENT POSITION:

I am a Regulatory Economist III in the Economic Analysis Section of the Energy Department, Utility Operations Division.

EDUCATIONAL BACKGROUND AND WORK EXPERIENCE:

I hold a B.A. in business administration from Baylor University and a M.A. in economics from the University of Kansas. I joined the Commission's Telecommunications Department Staff in 1999 and was assigned to the Energy Department in June 2008.

Cases in which Testimony was Filed and/or Cross Examination was Stood

	<u>Issues</u>			
<u>Case No.</u> ER-2010-0130	Empire District Electric Company; Weather Normalization of Usage (Sales), 365-Days Adjustment, Weather normalization of Net System Input			
ER-2010-0036	Union Electric Company d/b/a AmerenUE; Weather Normalization of Usage (Sales)			
ER-2009-0090	KCP&L d/b/a Greater Missouri Operating Company; Weather Normalization of Sales and Rate Design			
ER-2009-0089	KCP&L Weather Normalization of Sales			
TX-2008-0090	In the Matter of a Proposed Rulemaking to Amend 4 CSR 240-33.0160, Customer Proprietary Network Information			
CO-2006-0464	Eligible Telecommunications Carrier Designation			
IO-2006-0551	In the Matter of Embarq Missouri, Inc., for Competitive Classification under Section 392.245.5, RSMo 2005			
TO-2005-0308	Recommendation Concerning the Surcharge for Deaf Relay Service and Equipment Distribution Program Fund			
•				

TO-2005-0035	Directory Assistance
TO-2004-0207	Geographic Market Definition
TO-2002-227	Term Discounts
TO-2002-222	Arbitration Issues 9, 13, 15, 16, 17, 19, 20, 21, 23, 24, 26, 29, 30, 33, 48, 49, 50
TT-2002-108 and TT-2002-130	Tariff Winback Provisions; Multi-Year Contracts—Consolidated Cases
TO-2001-455	Physical Network Interconnection Issues; Inter-Carrier Compensation; Operations Support Services
TO-2001-347	Geographic Deaveraging
TO-2000-374	NPA Relief Plan for the 314 and 816 Area Codes

<u>Year</u>	Case No.	<u>Utility</u>	Type of Testimony/Issue	<u>Case</u>
1980	ER-80-53	St. Joseph Light & Power Company (electric rate increase)	Direct	Stipulated
1980	OR-80-54	St. Joseph Light & Power Company (transit rate increase)	Direct	Stipulated
1980	HR-80-55	St. Joseph Light & Power Company (industrial steam rate increase)	Direct	Stipulated
1980	GR-80-173	The Gas Service Company (natural gas rate increase)	Direct	Stipulated
1980	GR-80-249 Coordinated	Rich Hill-Hume Gas Company (natural gas rate increase)	No Testimony filed- revenues & rate base	Stipulated
1980	TR-80-235	United Telephone Company of Missouri (telephone rate increase)	Direct- construction work in progress Rebuttal	Contested
1981	ER-81-42	Kansas City Power & Light Company (electric rate increase)	Direct-payroll & payroll related benefits; cash working capital Rebuttal	Contested
1981	TR-81-208	Southwestern Bell Telephone Company (telephone rate increase)	Direct-cash working capital; construction work in progress; income taxes-flow- through Rebuttal Surrebuttal	Contested
1981	TR-81-302	United Telephone Company of Missouri (telephone rate increase)	Direct- construction work in progress	Stipulated
1981	TO-82-3	Investigation of Equal Life Group and Remaining Life Depreciation Rates (telephone depreciation case)	Direct- construction work in progress	Contested

<u>Year</u>	Case No.	<u>Utility</u>	Type of <u>Testimony/Issue</u>	<u>Case</u>
1982	ER-82-66 and HR-82-67	Kansas City Power & Light Company (electric & district steam heating rate increase)	Direct- fuel & purchased power; fuel inventories Rebuttal Surrebuttal	Contested
1982	TR-82-199	Southwestern Bell Telephone Company (telephone rate increase)	Direct- revenues & directory advertising	Contested
1983	EO-83-9	Investigation and Audit of Forecasted Fuel Expense of Kansas City Power & Light Company (electric forecasted fuel true-up)	Direct	Contested
1983	ER-83-49	Kansas City Power & Light Company (electric rate increase)	Direct- fuel & fuel inventories Rebuttal Surrebuttal	Contested
1983	TR-83-253	Southwestern Beil Telephone Company (telephone rate increase - ATT Divesture Case)	Direct- revenues & directory advertising	Contested
1984	EO-84-4	Investigation and Audit of Forecasted Fuel Expense of Kansas City Power & Light Company (electric forecasted fuel true-up)	Direct	Contested
1985	ER-85-128 and EO-85-185	Kansas City Power & Light Company (electric rate increase- Wolf Creek	Direct- fuel inventories; coordinated	Contested
	Coordinated	Nuclear Generating Unit Case)	construction audit	
1987	HO-86-139 Coordinated	Kansas City Power & Light Company (district steam heating discontinuance of public utility and	Direct- policy testimony on abandonment of steam service	Contested
		rate increase)	Rebuttal Surrebuttal	

<u>Year</u>	Case No.	<u>Utility</u>	Type of Testimony/Issue	<u>Case</u>
1988	TC-89-14	Southwestern Bell Telephone Company	Direct- directory advertising	Contested
	Coordinated Directory	(telephone rate complaint case)	Surrebuttal	
1989	TR-89-182	GTE North, Incorporated (telephone rate increase)	Direct- directory advertising Rebuttal Surrebuttal	Contested
1990	GR-90-50 Coordinated	Kansas Power & Light - Gas Service Division (natural gas rate increase)	Direct- prudency review of natural gas explosions	Stipulated
1990	ER-90-101	UtiliCorp United Inc., Missouri Public Service Division	Direct- Corporate Costs and Merger &	Contested
	Coordinated	(electric rate increase- Sibley Generating Station Life Extension Case)	Acquisition Costs Surrebuttal	
1990	GR-90-198 Coordinated	UtiliCorp United, Inc., Missouri Public Service Division (natural gas rate increase)	Direct- Corporate Costs and Merger & Acquisition Costs	Stipulated
1000			•	a . 1. 1
1990	GR-90-152	Associated Natural Gas Company (natural gas rate increase)	Rebuttal- acquisition adjustment; merger costs/savings	Stipulated
1991	EM-91-213	Kansas Power & Light - Gas Service Division (natural gas acquisition/merger case)	Rebuttal- acquisition adjustment; merger costs/savings tracking	Contested
1991	EO-91-358 and EO-91-360	UtiliCorp United Inc., Missouri Public Service Division (electric accounting authority	Rebuttal- plant construction cost	Contested
	Coordinated	orders)	deferral recovery; purchased power cost recovery deferral	

<u>Year</u>	Case No.	<u>Utility</u>	Type of Testimony/Issue	<u>Case</u>
1991	GO-91-359	UtiliCorp United Inc.,	Memorandum Recommendation-	Stipulated
	Coordinated	Missouri Public Service Division (natural gas accounting authority order)	Service Line Replacement Program cost recovery deferral	
1993	TC-93-224 and TO-93-192	Southwestern Bell Telephone Company	Direct- directory advertising	Contested
`	Coordinated Directory	(telephone rate complaint case)	Rebuttal Surrebuttal	
1993	TR-93-181	United Telephone Company of Missouri (telephone rate increase)	Direct- directory advertising Surrebuttal	Contested
1993	GM-94-40	Western Resources, Inc. and Southern Union Company (natural gas sale of Missouri property)	Rebuttal- acquisition adjustment; merger costs/savings tracking	Stipulated
1994	GM-94-252	UtiliCorp United Inc., acquisition of Missouri Gas Company and	Rebuttal- acquisition of assets	Contested
	Coordinated	Missouri Pipeline Company (natural gasacquisition case)	case	
1994	GA-94-325	UtiliCorp United Inc., expansion of natural gas to City of Rolla, MO	Rebuttal- natural gas expansion	Contested
	Coordinated	(natural gas certificate case)	Par arrhamore	
1995	GR-95-160	United Cities Gas Company (natural gas rate increase)	Direct- affiliated transactions; plant	Contested
	Coordinated	, , ,		
1995	ER-95-279	Empire District Electric Company (electric rate increase)	Direct- fuel & purchased power;	Stipulated
	Coordinated		fuel inventories	
1996	GA-96-130	UtiliCorp United, Inc./Missouri Pipeline Company (natural gas certificate case)	Rebuttal- natural gas expansion	Contested

<u>Year</u>	<u>Case No.</u>	<u>Utility</u>	Type of Testimony/Issue	Case
1996	EM-96-149 Coordinated	Union Electric Company merger with CIPSCO Incorporated (electric and natural gas-acquisition/merger case)	Rebuttal- acquisition adjustment; merger costs/savings	Stipulated
1996	GR-96-285 Coordinated	Missouri Gas Energy Division of Southern Union Company (natural gas rate increase)	Direct- merger savings recovery; property taxes Rebuttal Surrebuttal	Contested
1996	ER-97-82	Empire District Electric Company (electric interim rate increase case)	Rebuttal- fuel & purchased power	Contested
1997	GA-97-132	UtiliCorp United Inc./Missouri Public Service Company (natural gas—certificate case)	Rebuttal- natural gas expansion	Contested
1997	GA-97-133	Missouri Gas Company (natural gas—certificate case)	Rebuttal- natural gas expansion	Contested
1997	EC-97-362 and EO-97-144	UtiliCorp United Inc./Missouri Public Service (electric rate complaint case)	Direct fuel & purchased power; fuel inventories Verified Statement	Contested Commissio n Denied Motion
1997	ER-97-394 and EC-98-126	UtiliCorp United Inc./Missouri Public Service (electric rate increase and rate	Direct- fuel & purchased power; fuel inventories; re-	Contested
	Coordinated	complaint case)	organizational costs Rebuttal Surrebuttal	
1997	EM-97-395	UtiliCorp United Inc./Missouri Public Service (electric-application to spin-off generating assets to EWG subsidiary)	Rebuttal- plant assets & purchased power agreements	Withdrawn

Vaan	Coro No	TIANIA	Type of	Cons
<u>Year</u>	Case No.	<u>Utility</u>	Testimony/Issue	Case
1998	GR-98-140	Missouri Gas Energy Division of Southern Union Company	Testimony in Support of	Contested
	Coordinated	(natural gas rate increase)	Stipulation And Agreement	
1999	EM-97-515	Kansas City Power & Light Company merger with Western	Rebuttal- acquisition	Stipulated (Merger
	Coordinated	Resources, Inc. (electric acquisition/ merger case)	adjustment; merger costs/savings tracking	eventually terminated)
2000	EM-2000-292	UtiliCorp United Inc. merger with St. Joseph Light & Power Company	Rebuttal- acquisition	Contested (Merger
	Coordinated	(electric, natural gas and industrial steam acquisition/ merger case)	adjustment; merger costs/savings tracking	closed)
2000	EM-2000-369	UtiliCorp United Inc. merger with Empire District Electric Company	Rebuttal- acquisition	Contested (Merger
	Coordinated	(electric acquisition/ merger case)	adjustment; merger costs/savings tracking	eventually terminated)
2001	ER-2001-299	Empire District Electric Company (electric rate increase)	Direct- income taxes; cost of	Contested
	Coordinated		removal; plant construction costs; fuel- interim energy charge Surrebuttal True-Up Direct	
***	****		_	
2001	ER-2001-672 and EC-2002-265	UtiliCorp United Inc./Missouri Public Service Company (electric rate increase)	Verified Statement Direct- capacity purchased power	Stipulated
	Coordinated	(c.senie into morease)	agreement; plant recovery Rebuttal Surrebuttal	
2002	ER-2002-424	Empire District Electric Company (electric rate increase)	Direct- fuel-interim energy charge	Stipulated
	Coordinated	(Surrebuttal	

			Type of	
<u>Year</u>	Case No.	<u>Utility</u>	Testimony/Issue	<u>Case</u>
2003	ER-2004-0034 and HR-2004-0024 (Consolidated) Coordinated	Aquila, Inc., (formerly UtiliCorp United Inc) d/b/a Aquila Networks-MPS and Aquila Networks-L&P (electric & industrial steam rate increases)	Direct- acquisition adjustment; merger savings tracking Rebuttal Surrebuttal	Stipulated
2004	GR-2004-0072 Coordinated	Aquila, Inc., d/b/a Aquila Networks-MPS and Aquila Networks-L&P	Direct- acquisition adjustment; merger savings tracking	Stipulated
		(natural gas rate increase)	Rebuttal	
2005	HC-2005-0331	Trigen Kansas City Energy [Jackson County Complaint	Cross examination- relocation of plant	Contested
	Coordinated	relocation of plant for Sprint Arena] (steam complaint case)	assets	
2005	EO-2005-0156	Aquila, Inc., d/b/a Aquila Networks- MPS	Rebuttal- plant valuation	Stipulated
	Coordinated	(electric- South Harper Generating Station asset valuation case)	Surrebuttal	
2005	ER-2005-0436	Aquila, Inc., d/b/a Aquila Networks- MPS and Aquila	Direct- interim energy charge; fuel;	Stipulated
	Coordinated	Networks- L&P (electric rate increase)	plant construction; capacity planning Rebuttal Surrebuttal	
2005	HR-2005-0450	Aquila, Inc., d/b/a Aquila Networks- L&P	Direct	Stipulated
	Coordinated	(industrial steam rate increase)		
2006	ER-2006-0314	Kansas City Power & Light Company	Direct-construction audits	Contested
	Coordinated	(electric rate increase)	Rebuttal- allocations Surrebuttal- allocations	

<u>Year</u>	Case No.	<u>Utility</u>	Type of Testimony/Issue	Case
2006	WR-2006-0425 Coordinated	Algonquin Water Resources (water & sewer rate increases)	Rebuttal- unrecorded plant; contributions in aid of construction Surrebuttal unrecorded plant; contributions in aid of construction	Contested
2007	ER-2007-0004 Coordinated	Aquila, Inc., d/b/a Aquila Networks- MPS and Aquila Networks- L&P (electric rate increase)	Direct-fuel clause, fuel, capacity planning Rebuttal Surrebuttal	Contested
2007	HO-2007-0419 Coordinated	Trigen Kansas City Energy [sale of coal purchase contract] (steam)	Recommendation Memorandum	Stipulated
2007	HR-2007-0028, HR-2007-0399 and HR-2008-0340	Aquila, Inc., d/b/a Aquila Networks- L&P [Industrial Steam Fuel Clause Review] (industrial steam fuel clause review)	·	Pending
2008	HR-2008-0300 Coordinated	Trigen Kansas City Energy (steam rate increase)	Direct - sponsor Utility Services portion of the Cost of Service Report, overview of rate case, plant review and plant additions, fuel and income taxes	Stipulated

Year	Case No.	<u>Utility</u>	Type of <u>Testimony/Issue</u>	Case
2009	ER-2009-089	Kansas City Power & Light Company (electric rate increase)	Direct- sponsor Utility Services Cost of Service Report, Additional Amortizations and Iatan 1 construction Rebuttal- allocations Surrebuttal- allocations	Stipulated
2009	ER-2009-090	KCPL Greater Missouri Operations Company (former Aquila, Inc. Missouri electric properties) (electric rate increase)	Direct- sponsor Utility Services Cost of Service Report Surrebuttal- capacity planning	Stipulated
2009	HR-2009-092	KCPL Greater Missouri Operations Company (former Aquila, Inc. Missouri electric properties) (industrial steam rate increase)	Direct- sponsor Utility Services Cost of Service Report	Stipulated

CASES SUPERVISED AND ASSISTED:

<u>Year</u>	Case No.	<u>Utility</u>	Type of Testimony	<u>Case</u> <u>Disposition</u>
1986	TR-86-14	ALLTEL Missouri, Inc.		Stipulated
	Coordinated	(telephone rate increase)		
1986	TR-86-55	Continental Telephone Company of Missouri		Stipulated
	Coordinated	(telephone rate increase)		
1986	TR-86-55	Continental Telephone Company of Missouri		Stipulated
	Coordinated	(telephone rate increase)		
1986	TR-86-63	Webster County Telephone Company		Stipulated
	Coordinated	(telephone rate increase)		
1986	GR-86-76	KPL-Gas Service Company (natural gas rate increase)		Withdrawn
	Coordinated	(matural gas rate increase)		
1986	TR-86-117	United Telephone Company of Missouri	Withdrawn prior to filing	Withdrawn
-	Coordinated	(telephone rate increase)	to ming	
1988	GR-88-115	St. Joseph Light & Power Company	Deposition	Stipulated
	Coordinated	(natural gas rate increase)		
1988	HR-88-116	St. Joseph Light & Power Company (industrial steam rate increase)	Deposition	Stipulated

<u>Year</u>	Case No.	<u>Utility</u>	Tvpe of Testimony	<u>Case</u> <u>Disposition</u>
1994	ER-94-194	Empire District Electric Company (electric rate increase)		
2003	QW-2003-016 QS-2003-015	Tandy County (water & sewer informal rate increase)	Recommendation Memorandum	Stipulated
2004	HM-2004-0618	Trigen- Kansas City Energy		Stipulated
	Coordinated	purchase by Thermal North America (steam - sale of assets)		
2005	GM-2005-0136	Partnership interest of DTE Enterprises, Inc. and DTE	Recommendation Memorandum	Stipulated
	Coordinated	Ozark, Inc in Southern Gas Company purchase by Sendero SMGC LP (natural gas sale of assets)	Memorandum	
2005	WO-2005-0206	Silverleaf sale to Algonquin		Stipulated
,	Coordinated	(water & sewer- sale of assets)		
2006	WR-2006-0250	Hickory Hills (water & sewer- informal rate increase)	Recommendation Memorandum	Contested
2006	HA-2006-0294	Trigen Kansas City Energy (steam- expansion of service		Contested
	Coordinated	area)		
2007	SR-2008-0080 QS-2007-0008	Timber Creek (sewer- informal rate increase)	Recommendation Memo	Stipulated
2008	QW-2008-0003	Spokane Highlands Water Company (water- informal rate increase)	Recommendation Memorandum	Stipulated

Year	Case No.	<u>Utility</u>	Type of Testimony	<u>Case</u> <u>Disposition</u>
2009	WR-2010-0139 SR-2010-0140	Valley Woods Water Company	Recommendation Memorandum	Pending
2009	EO-2010-0060	KCPL Greater Missouri Operations— Blue Springs service center sale	Recommendation Memorandum	Withdrawn
2010	EO-2010-0211	KCPL Greater Missouri Operations— Liberty service center sale	Recommendation Memorandum	Stipulated
2010	WR-2010-0202	Stockton Water Company	Recommendation Memorandum	Stipulated
2010	SA-2010-0219	Canyon Treatment Company Certificate Case	Recommendation Memorandum	Pending
2010	SR-2010-0320	Timber Creek Sewer Company	Testimony	Pending
2009	EO-2010-0060	KCPL Greater Missouri Operations— Blue Springs service center sale	Recommendation Memorandum	Withdrawn
2010	EO-2010-0211	KCPL Greater Missouri Operations— Liberty service center sale	Recommendation Memorandum	Stipulated
2010	WR-2010-0202	Stockton Water Company	Recommendation Memorandum	Stipulated

Credentials and Background of

Carol "Gay" Fred

I am currently employed as the Consumer Services Department Manager, in the Staff Counsel Division of the Missouri Public Service Commission. I have been employed at the Missouri Public Service Commission since January 1987.

I received my Bachelor of Science Degree in Business Administration from Almeda University, at Wauconda, IL in May of 2002. I also received my Certification in Project Management from Boston University, at Boston, MA in December 1999.

Prior to joining the Commission, I was employed by United Telephone Company, now known as CenturyLink, from 1977 to 1987, as an internal consultant with primary functions that consisted of call center supervision, credit and collections, outside plant compliance audits, cable assignment specialist and central office switch conversion assistant.

My duties in the Commission have included my previous capacity as a Rate and Tariff Examiner II in the Telecommunications Department under the Operations Division of the Commission, Advisor/Policy Analyst to the Commission, EFIS Project Manager and in my current capacity as Manager of Consumer Services.

I have acquired general knowledge through my experience and analyses in prior rate, complaint, merger, rulemaking and working group cases before this Commission. I have also acquired knowledge of topics through review of Staff work papers for prior complaint and rate cases brought before this Commission. I have reviewed prior Commission decisions with regard to these areas.

I have attended various in-house training seminars and NARUC training seminars and conferences. I am an active member of the NARUC Subcommittee on Consumer Affairs. I

have also participated in and supervised the work on a number of informal and formal complaint proceedings. As the manager of consumer services department I supervise and provide instructions to Consumer Specialist Is and IIs, on similar matters within the Staff Counsel Division.

TESTIMONY AND REPORTS BEFORE THE MISSOURI PUBLIC SERVICE COMMISSION Of CAROL "GAY" SMITH FRED

CASE NUMBER

COMPANY

TO868	INVESTIGATION FOR ALL ISSUES RELATED TO EAS			
TO87143	UNITED TELELPHONE & SWB CALLING STUDY			
T087144	CONTINENTAL TELEPHONE & SWB CALLING STUDY			
TO87145	CONTINENTAL TELEPHONE & CENTRAL TELEPHONE			
	CALLING STUDY			
TO87160	CONTINENTAL TELEPHONE & GENERAL TELEPHONE			
	CALLING STUDY			
TO87161	CONTINENTAL TELEPHONE CALLING STUDY			
TO88229	CONTEL OF MO & SWB CALLING STUDY			
TO8824	CONTINENTAL TELEPHONE CALLING STUDY			
TO88240	UNITED TELEPHONE & SWB CALLING STUDY			
TO88251_	SWB CALLING STUDY			
TO88267	CONTEL OF MO & SWB CALLING STUDY			
TO88162	SWB CALLING STUDY			
TO89163	CONTEL OF MO & UNTIED TELEPHONE CALLING			
	STUDY			
TO883	CONTINENTAL TELEPHONE & UNTIED TELEPHONE CO			
	CALLING STUDY			
TO8944	DISCONTINUANCE OF EAS -TEBBETTS EXCH TO JC			
TO8952	GTE NORTH CALLING STUDY			
TO8972	FIDELITY TELELPHONE CALLING STUDY			
TO9064	CONTEL OF MO COS REQUEST			
TR9034	NEW LONDON TELEPHONE RATE INCREASE			
TO90107	UNITED TELEPHONE CALLING STUDY			
TO90181	CONTEL & SWB COS			
TO90182	SWB COS			
TO90183	SWB COS			
TO90184	SWB COS			
TO90185	ORCHARD FARM TELEPHONE COS			
TO90186	UNITED TELEPHONE COS			
TO90187	CONTEL COS			
TO90191	UNITED COS			
T090192	CONTEL & SWB COS			
TO90194	MISSOURI TELEPHONE & SWB COS			
TO90195	GTE NORTH & UNTIED TELEPHONE COS			
TO90196	CONTEL & SWB COS			

TO90197	SWB COS		
TO90200	CONTEL COS		
TO90201	CONTEL & SWB COS		
TO90202	CONTEL COS		
TO90203	KINGDOM TELEPHONE COS		
TO90229	SWB COS		
TO90230	CONTEL COS		
TO90231	CONTEL COS		
TO90238	CONTEL COS		
TO90239	MID MO TELEPHONE & SWB COS		
TO90241	GREEN HILLS & SWB COS		
TO90242	WHEELING TELEPHONE COS		
TO90337	SWB COS REQUEST		
TO90317	SWB COS REQUEST		
TO90328	SWB COS REQUEST		
TO90329	CONTEL OF MO COS REQUEST		
TO90329	CONTEL OF MO COS REQUEST		
TO90331	SWB COS REQUEST		
TO90332	CONTEL OF MO COS REQUEST		
TR93181	UNITED TELEPHONE RATE CASE		
TT94175	UNITED TELEPHONE TO OFFER NEW SERVICES		
AX-2003-0574	RULEMAKING – CHAPTER 13 DENIAL OF SERVICE		
GW-2004-0452	WORKING GROUP ON ENERGY AFFORDABILITY		
GX-2004-0496	AMENDMENTS TO RULE 4 CSR 240-13.055		
GC-2006-0318	STAFF COMPLAINT CASE AGAINST LACLEDE		
GX-2006-0181	EMERGENCY AMENDMENT TO RULE 4 CSR 240-13.055		
GC-2006-0390	USW 11-6 V. LACLEDE GAS COMPANY		
GC-2006-0549	COMPLAINT CASE SHEWMAKER VS LACLEDE GAS COMPANY		
EC-2007-0186	COMPLAINT CASE BUSH VS KCPL		
GC-2007-0164	COMPLAINT CASE RAPP VS LACLEDE		
GC-2007-0192	COMPLAINT CASE LIEBE VS LACLEDE		
GW-2007-0099	INVESTIGATION INTO THE SERVICE AND BILLING PRACTICES FOR RESIDENTIAL CUSTOMER OF ELECTRIC, GAS AND WATER UTILITIES		
GX-2006-0434	AMENDMENTS TO RULE 4 CSR 240-13.055		
GC-2008-0042	COMPLAINT CASE BELTZ VS ATMOS		
GT-2008-0374	LACLEDE ESTIMATED BILLING VS. ACTUAL USAGE		
GT-2009-0026	LACLEDE GAS (QUALITY OF SERVICE ISSUE)		
GR-2009-0434	EMPIRE DISTRICT GAS COMPANY RATE CASE		
GR-2009-0355	MISSOURI GAS ENERGY RATE CASE		
ER-2010-0130	EMPIRE DISTRICT ELECTRIC COMPANY RATE CASE		
GC-2010-0121	COMPLAINT CASE BARNES-MAY VS LACLEDE		

Randy S. Gross

Educational Background and Work Experience

I have Master and Bachelor of Science degrees in Electrical Engineering from the University of Missouri at Columbia. I am an active licensed Professional Engineer in the states of Kansas and Missouri with inactive licenses in Arizona and Illinois. I belong to the Institute of Electrical and Electronics Engineers (IEEE) and the Instrument Society of America (ISA) professional organizations and have co-authored nine technical papers in the areas of process instrumentation and controls, power plant performance monitoring and information technology. My work experience spans more than 38 years in electrical and instrumentation and control detailed design, information technology, training, software verification and validation, telecommunication, project management and controls, construction management, contract administration, plant start-up, project oversight, plant operating procedures, design basis reconstitution, equipment technical specifications and procurement, nuclear plant and site, detailed design engineering, plant modifications and engineering procedures. From 1972-1997, I was employed by Black & Veatch with responsibilities in electrical, instrumentation and control engineering and project management. From 1997-2001, I was employed by the Foxboro Company (Invensys) as a Principal Account Manager for Distributed Control Systems (DCS) that included hardware, software and instrumentation. From 2001-2002, I provided consulting services for the Argosy Console company in the areas of process engineering and re-engineering, supply chain management, Quality Assurance, Six Sigma and Safety program implementations. From 2002-2005, I provided contract engineering services to AmerenUE at the Callaway Nuclear Station in the areas of Software Verification and Validation, INPO accredited training, Project Management, Cost and Schedule controls, Digital Control System procedures and Plant Operation procedures. In 2005, I provided contract detailed instrumentation and control engineering services for the Process Division of Burns & McDonnell Engineering for the Conoco Phillips refinery in Amarillo, TX. In 2006, I was employed by CIBER as a Senior Strategist with responsibilities in Project Oversight for large software development projects and Continuity of Operations Plans. From 2007-2009, I provided staff augmentation contract engineering services for the Wolf Creek Nuclear Operating Company (WCNOC) at their Wolf Creek Nuclear Power Station as a Senior Design Professional Engineer for major design projects, emergent engineering issues and plant refueling outage engineering. In 2009, I was employed with Black & Veatch as the Nuclear Division Business Line Manager with responsibilities for business development, outside sale and marketing. I have been employed by the Missouri Public Service Commission since February 2010 as a staff Engineer to provide technical expertise in the areas of smart grid deployment and implementation, transmission, distribution, demand response, renewable/alternative energy sources, plug in hybrid and electric vehicles and coal carbon capture and sequestration.

Rate Cases

Date Filed	Case Number	Company Name	Exhibit	Issue
09/01/1995	ER-95-279	Empire District Electric Company	Direct	Payroll, Payroll Taxes, Incentive Pay, 401K Retirement Plan
	GR-96-285	Missouri Gas Energy (Southern Union Company)	Direct	Plant In Service, Depreciation Expense, Depreciation Reserve, Service Line Replacement Program
	GR-96-285	Missouri Gas Energy (Southern Union Company)	Rebuttal	Service Line Replacement Program
	GR-96-285	Missouri Gas Energy (Southern Union Company)	Surrebuttal	Service Line Replacement Program
06/26/1997	GR-97-272	Associated Natural Gas Company and Division of Arkansas Western Gas Company	Direct	Revenues, Plant in Service, Customer Billing Expense, Normalized Bad Debt Expense, Depreciation Expense, Depreciation Reserve
10/8/1998	EC-98-573	St. Joseph Light and Power Company	Direct	Fuel Expense Adjustment, Miscellaneous Administrative and General Expenses, PSC Assessment, Capacity Demand Costs, Rate Case Expense, Fuel Inventory
12/16/1998	EC-98-573	St. Joseph Light and Power Company	Additional Direct	Fuel Expense Adjustment, Fuel Inventory, Insurance and Other Admin. Expenses
05/13/1999	ER-99-247 – EC-98-573	St. Joseph Light & Power Company	Direct	Purchased Power Demand Cost, Fuel Expense, Fuel Inventory, PSC Assessment, Rate Case Expense
05/13/1999	HR-99 - 245	St. Joseph Light & Power Company	Direct	Steam Revenues
06/10/1999	HR-99-245	St. Joseph Light & Power Company	Rebuttal	Fuel Inventories, Rate Case Expense
06/10/1999	GR-99-246	St. Joseph Light & Power Company	Rebuttal	Rate Case Expense
06/10/1999	ER-99-247 EC-98-573	St. Joseph Light & Power Company	Rebuttal	Fuel Price, Fuel Inventories, Rate Case Expense
06/22/1999	HR-99-245	St. Joseph Light & Power Company	Surrebuttal	Fuel Inventory, Possible Loss on the Sale of No. 6 Fuel Oil, Rate Case Expense
06/22/1999	GR-99-246	St. Joseph Light & Power Company	Surrebuttal	Rate Case Expense
06/22/1999	ER-99-247 – EC-98-573	St. Joseph Light & Power Company	Surrebuttal	Fuel Price, Fuel Inventories, Possible Loss on the Sale of No. 6 Fuel Oil, Rate Case Expense
05/2/2000	EM-2000-292	UtiliCorp United Inc. / St. Joseph Light and Power	Rebuttal	Merger Savings

Date Filed	Case Number	Company Name	Exhibit	Issue
06/21/2000	EM-2000-369	UtiliCorp United Inc. / Empire District Electric Company	Rebuttal	Merger Savings
10/11/2000	EO-2000-845	St. Joseph Light and Power Company	Rebuttal	Accounting Authority Order
10/23/2000	EO-2000-845	St. Joseph Light and Power Company	Revised Rebuttal	Accounting Authority Order
11/30/2000	TT-2001-115	Green Hills Telephone Corporation	Rebuttal	Revenue Requirements
2001	TC-2001-401	Green Hills Telephone Corporation	Direct	Revenue Requirement
04/03/2001	ER-2001-299	The Empire District Electric Company	Direct	Fuel Stock Inventory Levels
04/03/2001	ER-2001-299	The Empire District Electric Company	Direct	Fuel and Purchase Power Expenses
05/17/2001	ER-2001-299	The Empire District Electric Company	Surrebuttal	Fuel and Purchased Power
08/07/2001	ER-2001-299	The Empire District Electric Company	True-up Direct	Fuel and Purchased Power Expense
08/07/2001	ER-2001-299	The Empire District Electric Company	True-up Direct	Allowance for Funds Used During Construction
12/06/2001	ER-2001-672	UtiliCorp United Inc. d/b/a Missouri Public Service	Direct	Purchased Power Expense
01/08/2002	ER-2001-672/ EC-2002-265	UtiliCorp United Inc. d/b/a Missouri Public Service	Rebuttal	Purchase Power Expense, Fuel
01/22/2002	ER-2001-672/ EC-2002-265	UtiliCorp United Inc. d/b/a Missouri Public Service	Surrebuttal	Natural Gas Price
08/16/2002	ER-2002-424	The Empire District Electric Company	Direct	Rate Base, Plant in Service, Depreciation, Income Statement Adjustment, Income Taxes
12/09/2003	ER-2004-0034 HR-2004-0024	Aquila, Inc. d/b/a Aquila Networks-MPS and Aquila Networks – L&P	Direct	Purchased Power Analysis, Off-System Interchange Sales, Income Tax Expense
01/06/2004	GR-2004-0072		Direct	Revenue Annualization, Bad Debt Expense, Income Tax Expense
02/13/2004	GR-2004-0072	Aquila, Inc. d/b/a Aquila Networks-MPS and Aquila Networks – L&P	Rebuttal	Bad Debt Expense

Date Filed	Case Number	Company Name	Exhibit	Issue
03/11/2004	GR-2004-0072	Aquila, Inc. d/b/a Aquila Networks-MPS and Aquila Networks – L&P	Surrebuttal	Bad Debt Expense
10/14/2005	ER-2005-0436	Aquila, Inc. d/b/a Aquila Networks-MPS and Aquila Networks – L&P	Direct	Purchased Power Analysis, Off-System Interchange Sales, Income Tax Expense
10/14/2005	HR-2005-0450	Aquila, Inc, d/b/a Aquila Networks – L&P	Direct	Income Tax Expense
04/13/2006	HA-2006-0294	Trigen-Kansas City Energy Corporation	Rebuttal	Staff's Position on Expansion
08/08/2006	ER-2006-0314	Kansas City Power and Light	Direct	Incentive Compensation, Supplemental Executive Retirement (SERP), Other Executive Bonuses, Maintenance Expense, Regulatory Expense, Accumulated Deferred Income Taxes – Rate Base Offset
10/6/2006	ER-2006-0314	Kansas City Power and Light	Surrebuttal	Incentive Compensation, Maintenance Expense
01/18/2007	ER-2007-0004	Aquila, Inc. d/b/a Aquila Networks-MPS and Aquila Networks – L&P	Direct	Purchased Power Analysis, Off-System Interchange Sales, Incentive Compensation
02/11/09	ER-2009-0089	Great Plains Energy, Inc Kansas City Power & Light Company	Direct	Fuel and Purchased Power costs, Fuel Inventories, Off-system Sales
02/13/09	ER-2009-0090	Great Plains Energy, Inc. – Greater Missouri Operations Company	Direct	Fuel and Purchased Power costs, Fuel Inventories, Off-system Sales
03/11/09	ER-2009-0089	Great Plains Energy, Inc Kansas City Power & Light Company	Rebuttal	Off-system Sales Margin
03/13/09	ER-2009-0090	Great Plains Energy, Inc. – Greater Missouri Operations Company	Rebuttal	Off-system Sales Margin
01/14/10	SR-2010-0110 WR-2010-0111	Lake Region Water and Sewer Company	Direct	Executive Management Oversight
03/12/10	SR-2010-0110 WR-2010-0111	Lake Region Water and Sewer Company	Surrebuttal	Executive Management Oversight

<u>List of Informal Cases Processed Under the</u> <u>Commission Informal Rate Case Procedure</u>

(Served as Lead Auditor or in a supervisory capacity on all but U.S. Water/Lexington and Raytown Water.)

Company Name	Case No.	Other Auditors
Valley Woods Water Company	WR-2010-0139	Karen Herrington
	SR-2010-0140	
West 16 th Street Sewer Company	SR-2008-0389	Bret Prenger
WPC Sewer Company	SR-2008-0388	Bret Prenger
Spokane Highlands Water Company	WR-2008-0314	Karen Herrington Keith Majors
Timber Creek Sewer Company	SR-2008-0080	Graham Vesely (left) (then) Phil Williams
Timber Creek Sewer Company	SR-2004-0532	None
Taney County Utilities	WR-96-418 SR-96-418	David Mansfield David Mansfield
Ozark Mountain Water Company	WR-96-237	None
Hickory Hills Water and Sewer Co.	WR-95-432 SR-95-432	Robert O'Keefe Brett Peter
Raytown Water Company	WR-92-85	Phil Williams (Lead)
U.S. Water / Lexington	WR999	Phil Williams (Lead)

Other Non-Rate Case Assignments

List of assigned cases with primary responsibility for the Auditing Department scope of work, but for which testimony was not required. (NOTE: Did not have primary responsibility in Cass County Telephone Company Case Nos. TO-2005-0237 and TC-2005-0357 which were performed by a team of several auditors and other Staff.)

Company Name	Case No.	Docket / Case Type
Canyon Treatment Facility	SA-2010-0219	Certificate
Timber Creek Sewer Company	SA-2010-0100	Certificate
Timber Creek Sewer Company	SA-2010-0063	Certificate
Savannah Heights Industrial Treatment	SO-2008-0094	Sale
Aquila, Inc.	EO-2006-0309	Certificate
Missouri Gas Energy	GO-2006-0201	ISRS
Aquila, Inc.	EO-2006-0036	Sale
Missouri Gas Energy	GO-2005-0273	ISRS
Kansas City Power & Light	EO-2005-0270	Sale
Cass County Telephone Company	TC-2005-0357	Complaint
Cass County Telephone Company	TO-2005-0237	Investigation
Sendero SMGC	GM- 2005-0136	Acquisition
Missouri Gas Energy	GA-2005-0107	Certificate
Missouri Gas Energy	GA-2005-0053	Certificate
Missouri Gas Energy	GO-2005-0019	Acquisition
Trigen-Kansas City Energy Corp.	HM-2004-0618	Sale
Atmos Energy Corporation	GM-2004-0607	Acquisition
Emerald Pointe Utility Company	WA-2004-0582	Certificate
Emerald Pointe Utility Company	WA-2004-0581	Certificate
DOD-CO Enterprise / Shell Rock	WM-2004-0449	Sale (Water & Sewer)
Missouri Gas Energy	GA-2003-0492	Certificate
Wilden Heights Water Company	WO-2003-0086	Sale
Aquila, Inc.	EM-2003-0091	Sale
Missouri Public Service Company	EM-99-551	Sale
Savannah Heights Industrial Treatment	SA-98-294	Certificate
Kansas City Power & Light Co.	EM-97-305	Sale
Oregon Farmer's Mutual Telephone	TO-00-049	Investigation

Paul R. Harrison

Education, Background and Case Participation

I am a Utility Regulatory Auditor IV with the Missouri Public Service Commission (PSC or Commission). I have performed duties as a Utility Regulatory Auditor within the Auditing Department at the Commission since January 18, 2000. I have also been responsible for the supervision of other Audit Department employees in rate cases and other regulatory proceedings before the Commission.

I graduated from Park College, Kansas City, Missouri, where I earned Bachelor of Science degrees in both Accounting and Management with Magna Cum Laude honors in July 1995. I also earned an Associate degree in Missile Maintenance Technology from the Community College of the Air Force in June 1990.

Prior to coming to work at the Commission, I was the manager for Tool Warehouse Inc. for four and one-half years. As the manager, I managed; supervised, coordinated and scheduled daily activities of personal assigned to the Tool Warehouse. In addition, I created and maintained corporate monthly budgets; performed monthly inventory and generated inventory loss reports to corporate headquarters. I was responsible for the daily sales volume and ordered all merchandise, (\$2.5million), for the tool warehouse in accordance with Tool Warehouse policy and procedures.

Prior to being the manager of the Tool Warehouse Inc, I was in the United States Air Force (USAF) for twenty-three years. During my career in the USAF, I was assigned many different duty positions with various levels of responsibility. I retired from active duty on May 1, 1994 as Superintendent of the 321st Strategic Missile Wing Missile Mechanical Flight.

In that capacity, I supervised 95 missile maintenance technicians and managed assets valued in excess of \$50 million.

My duties at the Commission include performing audits of the books and records of regulated public utilities under the jurisdiction of the MoPSC, in conjunction with other Commission Staff (Staff) members. In this capacity, I am required to prepare testimony and serve as a Staff expert witness on rate cases concerning the ratemaking philosophy and methodology of issues that I am assigned.

I have acquired general knowledge of these topics through my experience and analyses in prior rate cases before this Commission. I have also acquired knowledge of these topics through review of Staff work papers for prior rate cases brought before this Commission. I have reviewed prior Commission decisions with regard to these areas. I have reviewed the Company's testimony, annual reports, work papers and responses to Staff's data requests addressing these topics. In addition, my college coursework included accounting and auditing classes. Since commencing employment with the Commission in January 2000, I have attended various in house training seminars and National Association of Regulatory Utility Commission (NARUC) conferences. I have participated in approximately twenty-five formal rate case proceedings. I have also participated in and supervised the work on a number of informal rate proceedings. As a senior auditor and the Lead Auditor on a number of cases, I have participated in the supervision and instruction of new accountants and auditors within the Utility Services Division.

The Schedule below lists the rate cases in which I filed testimony, the issues that I have successfully accomplished and the small informal rate cases that I have completed.

PAUL R. HARRISON

COMPANY	CASE NO.	TESTIMONY/ISSUES				
	SUMMARY OF FORMAL CASES					
The Empire District Electric Company	ER-2010-0130	April 2010 Surrebuttal Testimony – Bad Debt Expense; Infrastructure Rule Expense; State Income Tax Flow Through Prior to 1994 – Tax Timing Differences				
		Lead Auditor				
The Empire District Electric Company	ER-2010-0130	April 2010 Rebuttal Testimony – State Income Tax Flow-Through Prior to 1994 – Tax Timing Differences Lead Auditor				
The Empire District Electric Company	ER-2010-0130	February 2010 Cost of Service Report- Allocations; Pensions & OPEBS; DSM Program; Amortization Rate Base & Expense; Revenues; Bad Debt; Banking Fees; Infrastructure & Tree Trimming Expense; Employee Benefits; Lease Expense; O&M Expenses New Plant; Carrying Cost New Plant; Current Income & Deferred Taxes. Lead Auditor				
The Empire District Gas Company	GR-2009-0434	October 2009 Cost of Service Report- Allocations/Rents; Right-of-Way Clearing; AAO-MGP Costs; Franchise Fees; Reconciliation; Current Income & Deferred Taxes. Lead Auditor				
Kansas City Power & Light (KCPL)	ER-2009-0089	April 2009 Surrebuttal- Non-Talent Assessment Severance Costs True-Up - Pensions & OPEBS; Current Income & Deferred Taxes				

COMPANY	CASE NO.	TESTIMONY/ISSUES
KCPL-GMO MPS & L&P Electric	ER-2009-0090	April 2009
		Surrebuttal-Cost of Removal-Income Taxes, Regulatory Asset Amortization.
		True-Up - Pensions & OPEBS; Income & Deferred Taxes
		Lead Auditor
Kansas City Power & Light (KCPL)	ER-2009-0089	March 2009
(ICCI D)		Cost of Service Report- Pensions & OPEBS; Non-Talent Assessment Severance Costs; Officer Expenses; Meals & Entertainment Expense; Employee Relocation Expense; Lobbying Expense; Lease Expenses; Non-Operating Cost Adjustment; Income & Deferred Taxes
KCPL-GMO MPS & L&P	ER-2009-0090 /	March 2009
Licente		Cost of Service Report- Pensions & OPEBS; Miscellaneous Adjustments; SJLP Merger Transition Costs; Employee Relocation Expense; Lease Expenses; Income & Deferred Taxes
		Lead Auditor
KCPL-GMO L&P Steam	HR-2009-0092	March 2009
		Cost of Service Report- Pensions & OPEBS; Miscellaneous Adjustments; Income & Deferred Taxes
		Lead Auditor
Missouri American Water Company	WR-2008-0311	October 2008
		Surrebuttal- Belleville Lab Allocations; Compensation for Services MAWC Provided to AWR
		Litigated- Corporate Allocations
		True-Up - Corporate Allocations; Income & Deferred Taxes
		Lead Auditor

COMPANY	CASE NO.	TESTIMONY/ISSUES
Missouri American Water Company	WR-2008-0311	August 2008 Cost of Service Report- Case Reconciliation; Corporate Allocations & Expenses; Belleville Lab Allocations; Compensation for Services MAWC Provided to AWR; Income & Deferred Taxes Lead Auditor
Laclede Gas Company		In Progress Investigation of Affiliated Transactions, Corporate Allocations & Appropriate Time Charges Between Laclede's Regulated & Unregulated Subsidiaries
Missouri Gas Utility	GR-2008-0060	February 2008 Cost of Service Report- Revenue Requirement Run (EMS) Merger & Acquisition Costs (Start-Up Costs); Corporate Allocations; Income & Deferred Taxes Lead Auditor
Missouri Gas Energy	GU-2007-0480	July 2008 Rebuttal- AAO Manufactured Gas Plant Litigated- Manufactured Gas Plant Lead Auditor
Missouri Gas Energy	GU-2007-0480	September 2007 Memorandum – AAO Manufactured Gas Plant Lead Auditor
Laclede Gas Company	GR-2007-0208	May 2007 Direct – Affiliated Operations; HVAC & Home Sale Inspection; Injuries & Damages; Insurance; 401 (k) Expenses; Pensions & OPEBS; Non-Qualified Pension Plan Expenses; Current & Deferred Income Taxes True-UP – Current & Deferred Income Taxes
Missouri Gas Energy	GR-2006-0422	November 2006

COMPANY	CASE NO.	TESTIMONY/ISSUES
		Rebuttal- Environmental Response Fund, Manufactured Gas Plant
		Litigated- Manufactured Gas Plant
Missouri Gas Energy	GR-2006-0422	October 2006
		Direct- Revenues; Purchased Gas Adjustments; Bad Debt Expense; ECWR AAO Bad Debt: Rent; Pensions & OPEBS; Income Taxes; Franchise Taxes; Manufactured Gas Plant, and Case Reconciliation
		Litigated- Emergency Cold Weather Rule
		True-Up - Revenues; Bad Debt Expense; Pensions
		& OPEBS; Income Taxes
Empire Electric Company	ER-2006-0315	July 2006
		Rebuttal- Storm Damage Tracker
Empire Electric Company	ER-2006-0315	June 2006
		Direct- Tree Trimming Expense and Construction Over- Run Costs
Missouri Pipeline & Missouri Gas Company LLC	GC-2006-0378	November 2006
Gas Company LLC		Plant in Service, Depreciation Reserve, Depreciation Expense, Transactions & Acquisition Costs and Income Taxes
New Florence Telephone	TC-2006-0184	October 2006
		Plant in Service; Depreciation Reserve; Depreciation Expense; Plant Overage; and Materials & Supplies
Cass County	TC-2005-0357	July 2006
Telephone		Plant in Service; Depreciation Reserve; Depreciation Expense; Plant Overage; Plant Held for Future Use and Missouri Universal Service Fund
Cass County Telephone &	TO-2005-0237	May 2006
New Florence Telephone Fraud Investigation Case		Fraud Investigation case involving Cass County Telephone and New Florence Telephone

COMPANY	CASE NO.	TESTIMONY/ISSUES
Missouri Gas Energy	GR-2004-0209	June 2004
		Surrebuttal - Revenues and Bad Debt Expense
		True-Up - Revenues; Bad Debt Expense; Income Taxes
Missouri Gas Energy	GR-2004-0209	May 2004
		Rebuttal - Revenues; Bad Debt Expense; and Manufactured Gas Plant
		Litigated- Manufactured Gas Plant
Missouri Gas Energy	GR-2004-0209	April 2004
		Direct – Revenues; Purchased Gas Adjustments; Bad Debt Expense; Medical Expense; Rents; and Income Taxes
Union Electric Company d/b/a AmerenUE (Gas)	GR-2003-0517	October 2003 Direct – Corporate Allocations; UEC Missouri Gas
		Allocations; CILCORP Allocations; Rent Expense; Maintenance of General Plant Expense; Lease Agreements; and Employee Relocation Expense
Union Electric Company d/b/a AmerenUE	EC-2002-1	June 2002
a sta America		Surrebuttal - Coal Inventory; Venice Power Plant Fire; Tree Trimming Expense; and Automated Meter Reading Service
Laclede Gas Company	GR-2002-356	June 2002
		Direct - Payroll; Payroll Taxes; 401k Pension Plan; Health Care Expenses; Pension Plan Trustee Fees; and Clearing Account:
		True- Up – Payroll; Payroll Taxes; and Clearing Accounts

COMPANY	CASE NO.	TESTIMONY/ISSUES
Union Electric Company d/b/a AmerenUE (2 nd period, 3 rd EARP)	EC-2002-1025	April 2002 Direct - Revenue Requirement Run; Plant in Service; Depreserve; Other Rate Base items; Venice Power Plant Fire expenditures; Tree Trimming Expense; and Coal Inventory
2 nd Complaint Case, Union Electric Company d/b/a AmerenUE New Test Year ordered by the Commission.	EC-2002-1	March 2002 Direct - Materials and Supplies; Prepayments; Fuel Inventory; Customer Advances for Construction; Customer Deposits; Plant in Service; Depreciation Reserve; Venice Power Plant Fire Expenditures; Tree-Trimming Expense; Automated Meter Reading Expense; Customer Deposit Interest Expense; Year 2000 Computer Modification Expense; Regulatory Advisor's Consulting Fees; and Property Taxes Deposition – April 11, 2002
1 st Complaint Case, Union Electric Company d/b/a AmerenUE	EC-2002-1	July 2001 Direct - Materials and Supplies; Prepayments; Fuel Inventory; Customer Advances for Construction; Customer Deposits; Plant in Service; Depreciation Reserve; Power Plant Maintenance Expense; Tree-Trimming Expense; Automated Meter Reading Expense; Customer Deposit Interest Expense; Year 2000 Computer Modification Expense; Computer Software Expense; Regulatory Advisor's Consulting Fees; Board of Directors Advisor's Fees and Property Taxes. Deposition – November 27 2001
Union Electric Company d/b/a AmerenUE (2 nd period, 2 nd EARP)	EC-2001-431	February 2001 Coal Inventory
Union Electric Company d/b/a AmerenUE (Gas)	GR-2000-512	August 2000 Direct - Cash Working Capital; Advertising Expense; Missouri PSC Assessment; Dues and Donations; Automated Meter Reading Expenses; Computer System Software Expenses (CSS); Computer System Software Expenses (Y2K); Computer System Software Expenses (EMPRV); Generation Strategy Project Expenses; Regulatory Advisor's Consulting fees and Board of Directors Advisor's fees.

COMPANY	CASE NO.	TESTIMONY/ISSUES		
SUMMARY OF INFORMAL CASES				
Tri-State Water Company	WR-2011-0037	In Progress Cost of Service; Rate Case Expense; Medical; Insurance; Communications Expense; Transportation Expense; Office Expense: Miscellaneous maintenance expenses; Rate Base and Income Taxes. Lead Auditor		
Raytown Water Company	WR-2010-0304	In Progress Cost of Service; Affiliated Transactions; Tank Painting; Hydrant Maintenance; City Permit Fees; EIERA Insurance Costs; I&D & Workers Comp; CIAC; Board of Directors Fees; DNR Fees; Education Expense; Software & IT Expenses; Office Expense & Lease Equipment; Franchise Taxes; Income & Deferred Taxes. Lead Auditor		
Noel Water Company	WR-2009-0395	August 2009 Cost of Service; All Revenues & Expenses related to Noel Water Company; Plant in Service; Depreciation Reserve & other Rate Base Items. Lead Auditor		
Tri-State Water Company	WR-2009-0058	May 2008 Cost of Service; Payroll; rent expense; miscellaneous maintenance expenses; Rate Base and Income Taxes. Lead Auditor		
Big Island Water & Sewer	WA-2006-0480 SA-2006-0482	January 2007 Direct - Certificate of Necessitate Application Case: Cost of Service; All Revenues & Expenses related to Big Island Water & Sewer; Plant in Service; Depreciation Reserve & other Rate Base Items. Lead Auditor		

COMPANY	CASE NO.	TESTIMONY/ISSUES '
Aqua Missouri Water and Sewer	QS-2005-0008 QW-2005-009 QS-2005-0010 QW-2005-0011	October 2006 All Revenues & Expenses related to Aqua MO Water & Sewer; Plant in Service; Depreciation Reserve & other Rate Base Items. Lead Auditor
Lake Region Water and Sewer Certificate Case	WA-2005-0463	October 2006 Certificate of Necessitate Application Case Lead Auditor
Tri-State Utility Inc.	WA-2006-0241	May 2006 Certificate of Necessitate Application Case Lead Auditor
Osage Water Company Environmental Utilities Missouri American Water	WO-2005-0086	February 2005 Rate Base; Cost of Service; Income Statement Items; Pre-Post Sale of OWC, Sale of EU Assets to MAWC
North Suburban Water & Sewer	WF-2005-0164	December 2004 Sale of All Stocks of Lake Region Water & Sewer to North Suburban Water & Sewer, Value of Rate Base Assets, Acquisition Premium Lead Auditor
Mill Creek Sewer	SR-2005-0116	December 2004 Cost of Service; All Revenues & Expenses related to Mill Creek Sewer; Plant in Service; Depreciation Reserve & other Rate Base Items. Lead Auditor

COMPANY	CASE NO.	TESTIMONY/ISSUES
Roark Water and Sewer	WR-2005-0153 SR-2005-0154	September 2004
		Cost of Service; All Revenues & Expenses related to
		Roark Water & Sewer; Plant in Service; Depreciation
		Reserve & other Rate Base Items.
		Lead Auditor
Osage Water Company	WT-2003-0583 SR-2003-0584	December 2003
		Cost of Service; All Revenues & Expenses related to
		Osage Water; Plant in Service; Depreciation Reserve &
		other Rate Base Items

SUMMARY OF NON-CASE RELATED AUDITS

January 2006 – Environmental Utilities and Osage Water Company Audit Concerning

Provision of Service to Eagle Woods Subdivision and Disconnect Notice

November 2004 - Internal Audit of Public Service Commission (PSC) Fixed Assets, Physical
Inventory Control Process and Location of Assets

Charles R. Hyneman

Educational and Employment Background and Credentials

I am employed as a Utility Regulatory Auditor V for the Missouri Public Service Commission (Commission). Prior to serving with the Commission I served 12 years on active duty in the United States Air Force in the missile operations and contracting career fields. My experience in defense contracting included the contract administration of construction and services contracts in accordance with the Federal Acquisition Regulation (FAR). I was promoted to the rank of Captain in 1989. I was honorably discharged from the Air Force in December 1992 and joined the Commission Staff in April 1993.

I have approximately 17 year experience in the field of utility rate regulation. During my tenure at the Commission I have been involved in and testified before the Commission in numerous utility rate cases and several utility merger and acquisition cases.

I was awarded a Masters of Business Administration from the University of Missouri at Columbia in 1988. I also earned a Bachelor of Science degree (cum laude) with a double major in Accounting and Business Administration from Indiana State University in 1985. For the past 15 years I have been a licensed Certified Public Accountant (CPA) licensed in Missouri.

Date Filed	Case Name	Case Number	Issue	Exhibit
08/06/2010 11/03/2010	Kansas City Power and Light Company-Greater Missouri Operations	ER-2010-0356	Iatan 1 AQCS Construction Audit and Prudence Review	Staff's Construction Audit And Prudence Review Of latan 1 Environmental Upgrades (Air Quality Control System - AQCS) For Costs Reported As Of April 30, 2010
	Kansas City Power and Light Company	ER-2010-0355	Iatan 1 AQCS Construction Audit and Prudence Review	Staff's Construction Audit And Prudence Review Of latan 1 Environmental Upgrades (Air Quality Control System - AQCS) For Costs Reported As Of April 30, 2010
01/01/2010	Kansas City Power and Light Company-Greater Missouri Operations	ER-2009-0090	Iatan I AQCS Construction Audit and Prudence Review	Staff's Report Regarding Construction Audit and Prudence Review of Environmental Upgrades to latan 1 and latan Common Plant
12/31/2009	Kansas City Power and Light Company	ER-2009-0089	Iatan 1 AQCS Construction Audit and Prudence Review	Staff's Report Regarding Construction Audit and Prudence Review of Environmental Upgrades to latan 1 and latan Common Plant
04/09/2009	Kansas City Power and Light Company-Greater Missouri Operations	ER-2009-0090	Transition costs, SJLP SERP, Acquisition Detriments, Capacity Costs, Crossroads Deferred Taxes	Surrebuttal

Date Filed	Case Name	Case Number	Issue	Exhibit
03/13/2009	Kansas City Power and Light Company-Greater Missouri Operations	ER-2009-0090	Crossroads Energy Center, Acquisition Saving and Transition Cost Recovery	Rebuttal
02/27/2009	Kansas City Power and Light Company-Greater Missouri Operations	ER-2009-0090	Various Ratemaking issues	Direct COS Report
04/07/2009	Kansas City Power and Light Company	ER-2009-0089	Transition Costs, Talent Assessment Program, SERP, STB Recovery, Settlements, Refueling Outage, Expense Disallowance	Surrebuttal
03/11/2009	Kansas City Power and Light Company	ER-2009-0089	KCPL Acquisition Savings and Transition Costs	Rebuttal
02/11/2009	Kansas City Power and Light Company	ER-2009-0089	Corporate Costs, Merger Costs, Warranty Payments	Direct COS Report
09/24/2007	Kansas City Power and Light Company	ER-2007-0291	Miscellaneous A&G Expense	Surrebuttal
07/24/2007	Kansas City Power and Light Company	ER-2007-0291	Miscellaneous	Staff COS Report
07/24/2007	Kansas City Power and Light Company	ER-2007-0291	Talent Assessment, Severance, Hawthorn V Subrogation Proceeds	Direct
03/20/2007	Aquila, Inc. d/b/a Aquila Networks-MPS and Aquila Networks-L&P	ER-2007-0004	Hedging Policy Plant Capacity	Surrebuttal
02/20/2007		ER-2007-0004	Natural Gas Prices	Rebuttal
01/18/2007	Aquila, Inc. d/b/a Aquila Networks-MPS and Aquila Networks-L&P	ER-2007-0004	Fuel Prices Corporate Allocation	Direct
11/07/2006	Kansas City Power and Light Company	ER-2006-0314	Fuel Prices	True-Up
10/06/2006	Kansas City Power and Light Company	ER-2006-0314	Severance, SO ₂ Liability, Corporate Projects	Surrebuttal
08/08/2006	 	ER-2006-0314		Direct
12/13/2005		ER-2005-0436	Natural Gas Prices; Supplemental Executive Retirement Plan Costs; Merger Transition Costs	Surrebuttal

Date Filed	Case Name	Case Number	Issue	Exhibit
12/13/2005	Aquila, Inc. d/b/a Aquila Networks-MPS and Aquila Networks-L&P	HR-2005-0450	Natural Gas Prices; Supplemental Executive Retirement Plan Costs; Merger Transition Costs	Surrebuttal
11/18/2005	Aquila, Inc. d/b/a Aquila Networks-MPS and Aquila Networks-L&P	ER-2005-0436	Natural Gas Prices	Rebuttal
10/14/2005	Aquila, Inc. d/b/a Aquila Networks-MPS and Aquila Networks-L&P	ER-2005-0436	Corporate Allocations, Natural Gas Prices Merger Transition Costs	Direct
10/14/2005	Aquila, Inc. d/b/a Aquila Networks-MPS and Aquila Networks-L&P	HR-2005-0450	Corporate Allocations, Natural Gas Prices Merger Transition Costs	Direct
02/15/2005	Missouri Gas Energy	GU20050095	Accounting Authority Order	Direct
01/14/2005	Missouri Gas Energy	GU20050095	Accounting Authority Order	Direct
06/14/2004	Missouri Gas Energy	GR20040209	Alternative Minimum Tax; Stipulation Compliance; NYC Office; Executive Compensation; Corporate Incentive Compensation; True-up Audit; Pension Expense; Cost of Removal; Lobbying.	Surrebuttal
04/15/2004	Missouri Gas Energy	GR20040209	Pensions and OPEBs; True- Up Audit; Cost of Removal; Prepaid Pensions; Lobbying Activities; Corporate Costs; Miscellaneous Adjustments	Direct
02/13/2004	Aquila, Inc. d/b/a Aquila Networks-MPS and Aquila Networks-L&P	HR20040024	Severance Adjustment; Supplemental Executive Retirement Plan; Corporate Cost Allocations	Surrebuttal
02/13/2004	Aquila, Inc. d/b/a Aquila Networks-MPS and Aquila Networks-L&P	ER20040034	Severance Adjustment; Corporate Cost Allocations; Supplemental Executive Retirement Plan	Surrebuttal
01/06/2004	Aquila, Inc.	GR20040072	Corporate Allocation Adjustments; Reserve Allocations; Corporate Plant	Direct

Date Filed	Case Name	Case Number	Issue	Exhibit
12/09/2003	Aquila, Inc. d/b/a Aquila Networks-MPS and Aquila Networks-L&P	HR20040024	Current Corporate Structure; Aquila's Financial Problems; Aquila's Organizational Structure in 2001; Corporate History; Corporate Plant and Reserve Allocations; Corporate Allocation Adjustments	Direct
12/09/2003	Aquila, Inc. d/b/a Aquila Networks-MPS and Aquila Networks-L&P	ER20040034	Corporate Plant and Reserve Allocations; Corporate Allocation Adjustments; Aquila's Financial Problems; Aquila's Organizational Structure in 2001; Corporate History; Current Corporate Structure	Direct
03/17/2003	Southern Union Co. d/b/a Missouri Gas Energy	GM20030238	Acquisition Detriment	Rebuttal
08/16/2002	The Empire District Electric Company	ER2002424	Prepaid Pension Asset; FAS 87 Volatility; Historical Ratemaking Treatments- Pensions & OPEB Costs; Pension Expense-FAS 87 & OPEB Expense-FAS 106; Bad Debt Expense; Sale of Emission Credits; Revenues	Direct
04/17/2002	UtiliCorp United, Inc. d/b/a Missouri Public Service & St. Joseph Light & Power	GO2002175	Accounting Authority Order	Rebuttal
01/22/2002	UtiliCorp United, Inc. d/b/a Missouri Public Service	ER2001265	Acquisition Adjustment	Surrebuttal
01/22/2002	UtiliCorp United, Inc. d/b/a Missouri Public Service	EC2001265	Acquisition Adjustment; Corporate Allocations;	Surrebuttal
01/08/2002	UtiliCorp United, Inc. d/b/a Missouri Public Service	EC2002265	Acquisition Adjustment	Rebuttal
01/08/2002	UtiliCorp United, Inc. d/b/a Missouri Public Service	ER2001672	Acquisition Adjustment	Rebuttal

Date Filed	Case Name	Case Number	Issue	Exhibit
12/06/2001	UtiliCorp United, Inc. d/b/a Missouri Public Service	ER2001672	Corporate Allocations	Direct
12/06/2001	UtiliCorp United, Inc. d/b/a Missouri Public Service	EC2002265	Corporate Allocations	Direct
04/19/2001	Missouri Gas Energy, a Division of Southern Union Company	GR2001292	Revenue Requirement; Corporate Allocations; Income Taxes; Miscellaneous Rate Base Components; Miscellaneous Income Statement Adjustments	Direct
11/30/2000	Holway Telephone Company	TT2001119	Revenue Requirements	Rebuttal
06/21/2000	UtiliCorp United, Inc. / Empire District Electric Company	EM2000369	Merger Accounting Acquisition	Rebuttal
05/02/2000	UtiliCorp United, Inc. / St. Joseph Light and Power	EM2000292	Deferred Taxes; Acquisition Adjustment; Merger Benefits; Merger Premium; Merger Accounting; Pooling of Interests	Rebuttal
03/01/2000	Atmos Energy Company and Associated Natural Gas Company	GM2000312	Acquisition Detriments	Rebuttal
09/02/1999	Missouri Gas Energy	GO99258	Accounting Authority Order	Rebuttal
04/26/1999	Western Resources Inc. and Kansas City Power and Light Company	EM97515	Merger Premium; Merger Accounting	Rebuttal
07/10/1998	Missouri Gas Energy, a Division of Southern Union Company	GR98140	SLRP AAOs; Reserve; Deferred Taxes; Plant	True-Up
05/15/1998	Missouri Gas Energy, a Division of Southern Union Company	GR98140	SLRP AAOs; Automated Meter Reading (AMR)	Surrebuttal
04/23/1998	Missouri Gas Energy, a Division of Southern Union Company	GR98140	Service Line Replacement Program; Accounting Authority Order	Rebuttal
03/13/1998		GR98140	Miscellaneous Adjustments; Plant; Reserve; SLRP; AMR; Income and Property Taxes;	Direct

Date Filed	Case Name	Case Number	Issue	Exhibit
11/21/1997	UtiliCorp United, Inc. d/b/a Missouri Public Service	ER97394	OPEB's; Pensions	Surrebuttal
08/07/1997	Associated Natural Gas Company, Division of Arkansas Western Gas Company	GR97272	FAS 106 and FAS 109 Regulatory Assets	Rebuttal
06/26/1997	Associated Natural Gas Company, Division of Arkansas Western Gas Company	GR97272	Property Taxes; Store Expense; Material & Supplies; Deferred Tax Reserve; Cash Working Capital; Postretirement Benefits; Pensions; Income Tax Expense	Direct
10/11/1996	Missouri Gas Energy	GR96285	Income Tax Expense; AAO Deferrals; Acquisition Savings	Surrebuttal
09/27/1996	Missouri Gas Energy	GR96285	Income Tax Expense; AAO Deferrals; Acquisition Savings	Rebuttal
08/09/1996	Missouri Gas Energy	GR96285	Income Tax Expense; AAO Deferrals; Acquisition Savings	Direct
05/07/1996	Union Electric Company	EM96149	Merger Premium	Rebuttal
04/20/1995	United Cities Gas Company	GR95160	Pension Expense; OPEB Expense; Deferred Taxes; Income Taxes; Property Taxes	Direct
05/16/1994	St. Joseph Light & Power Company	HR94177	Pension Expense; Other Postretirement Benefits	Direct
04/11/1994	St. Joseph Light & Power Company	ER94163	Pension Expense; Other Postretirement Benefits	Direct
08/25/1993		TR93181	Cash Working Capital	Surrebuttal
08/13/1993		TR93181	Cash Working Capital	Rebuttal
07/16/1993	United Telephone Company of Missouri	TR93181	Cash Working Capital; Other Rate Base Components	Direct

Hojong Kang

Educational Background and Work Experience

I have a Ph.D degree in Economics from the University of Missouri, Columbia in 2005, a Master of Business Administration degree from California State University at East Bay in 1996 and a Bachelor of Science degree in Business Administration from Hong-Ik University, Korea in 1991. Prior to my current employment, I spent four years as the Associate Director for the International Economic Research Institute at the University of Missouri and facilitated government policy discussions with Korean government officials in the international scholar community at the University of Missouri. From 2006 to 2008, I taught economics classes including Money. Banking and Financial Market. Firm Theories. and Intermediate Macroeconomics as an Adjunct Assistant Teaching Professor. While I was in the Doctoral program, I worked as a Teaching Assistant for various economics classes and a Research Assistant of economic analysis projects for Missouri's social benefit programs.

I have been employed by the Missouri Public Service Commission since March 2010 and am responsible for Staff's review of electric utility resource planning compliance filings and energy efficiency and demand response programs.

Manisha Lakhanpal

Present Position: Regulatory Economist III

I joined Missouri Public Service Commission in August 2007 as a Regulatory Economist II in the

Economic Analysis Section of the Energy Department, Operations Division.

Educational Background:

In December 2005, I graduated with a Masters of Science in Applied Economics, specializing in

Electricity, Natural Gas and Telecommunication, from Illinois State University, Normal, Illinois. I

have a Post Graduate Diploma in Business Management from Chetana's Institute of

Management and Research, Mumbai, India and an undergraduate degree in Political Science

and History from University of Delhi, New Delhi, India.

Work Experience:

2006 first joined Missouri Public Service Commission as an intern

(May 2006 - August 2006). Prior to returning to PSC I was employed by the Indiana Utility

Regulatory Commission, Indianapolis, as a Utility Analyst (September 2006- August 2007).

During my time in Indiana I worked on a variety of cases and projects, including a major rate

case, wholesale power cost trackers for municipal utilities, environmental cost recovery cases, a

certificate of need for the first wind power project in Indiana as well as a related case involving

the purchase of output from the facility, and annual report to the legislature on the state of the

industry in Indiana.

In the summer of 2005 (May 2005-July 2005), I worked as an Intern at CommonWealth Edison

(ComEd), Chicago, on projects related to deregulation of electric markets in Illinois.

In India I have worked as an Operations Executive for an insurance company

(June 2001 - December 2003).

Case Proceeding Participation

Company	Case Number	Issue
Missouri Gas Utility	GR-2008-0060	Weather normal variables for weather normalization
Empire District Electric Company	ER-2008-0093	Weather normal variables for weather normalization, Revenue for Large Power and Large Transmission rate class
Trigen-Kansas City Energy Corporation-(Steam/Heat)	HR-2008-0300	Weather normal variables and weather normalization factors
Ameren UE	ER-2008-0318	Weather normal variables for weather normalization, Revenue for Large Power and Large Transmission rate class
Kansas City Power & Light Company	ER-2009-0089	Weather normal variables for weather normalization, Retail Rate Revenue
KCP&L GMO Company	ER-2009-0090	Weather normal variables for weather normalization
MGE (filed rebuttal and surrebuttal testimony)	GR-2009-0355	Weather normal variables for weather normalization
Ameren UE	ER-2010-0036	Weather normal variables for weather normalization, Revenue for Large Power and Large Transmission rate class
Empire Gas	GR-2009-0434	Weather normal variables for weather normalization
Empire District Electric Company	ER-2010-0130	Weather normal variables for weather normalization, Revenue for Large Power and Large Transmission rate class
Laclede Gas Company (filed rebuttal)	GR-2010-0171	Weather normal variables for weather normalization
Atmos	GR-2010-0192	Weather normal variables for weather normalization

Publications: "Educational Attainment and AIDS Incidence: A Cross-Country Study", coauthored with Dr. Rati Ram, Department of Economics, Illinois State University, Economics of Education Review, 2008, vol. 27, issue 1, pages 14-21.

SHAWN E. LANGE

PRESENT POSITION:

I am a Utility Engineering Specialist III in the Engineering Analysis Section, Energy Department, Utility Operations Division.

EDUCATIONAL BACKGROUND AND WORK EXPERIENCE:

In December 2002, I received a Bachelor of Science Degree in Mechanical Engineering from the University of Missouri, at Rolla now known as the Missouri University of Science and Technology. I joined the Commission Staff in January 2005. I am a registered Engineer-in-Training in the State of Missouri.

TESTIMONY FILED:

Case Number	Utility	Testimony	Issue
ER-2005-0436	Aquila Inc.	Direct	Weather Normalization
		Rebuttal	Weather Normalization
		Surrebuttal	Weather Normalization
ER-2006-0314	Kansas City Power & Light	Direct	Weather Normalization
	Company	Rebuttal	Weather Normalization
ER-2006-0315	Empire District Electric	Direct	Weather Normalization
	Company	Surrebuttal	Weather Normalization
ER-2007-0002	Union Electric Company	Direct	Weather Normalization
	d/b/a AmerenUE		
ER-2007-0004	Aquila Inc.	Direct	Weather Normalization
ER-2007-0291	Kansas City Power & Light	Staff Report	Weather Normalization
	Company	Rebuttal	Weather Normalization
ER-2008-0093	Empire District Electric Company	Staff Report	Weather Normalization
ER-2008-0318	Union Electric Company d/b/a AmerenUE	Staff Report	Weather Normalization
ER-2009-0089	Kansas City Power & Light Company	Staff Report	Net System Input
ER-2009-0090	KCP&L Greater Missouri Operations Company	Staff Report	Net System Input
ER-2010-0036	Union Electric Company d/b/a AmerenUE	Staff Report	Net System Input
ER-2010-0130	Empire District Electric Company	Staff Report	Variable Fuel Costs
	Company	Surrebuttal	Variable Fuel Costs

Educational and Employment Background and Credentials of Karen K. Lyons

I am currently employed as a Utility Regulatory Auditor IV for the Missouri Public Service Commission (Commission). I was employed by the Commission in April 2007. Previously, I was employed by AT&T as a Regulatory Complaint Manager from December 1999 to February 2007. In that capacity I was responsible for addressing consumer and business complaints filed with various state and federal regulatory agencies. I earned a Bachelor of Science degree in Management Accounting and a Masters in Business Administration from Park University.

As a Utility Regulatory Auditor, IV I perform rate audits and prepare miscellaneous filings as ordered by the Commission. In addition, I review all exhibits and testimony on assigned issues, develop accounting adjustments and issue positions which are supported by workpapers and written testimony. For cases that do not require prepared testimony, I prepare Staff Recommendation Memorandums.

Cases I have been assigned are shown in the following table:

Case/Tracking Number	Company Name - Issue	
QW-2008-0003	Spokane Highlands Water Company	
GO-2008-0113	Missouri Gas Energy - Infrastructure Service Replacement Surcharge (ISRS).	
ER-2008-0089	Kansas City Power and Light	
ER-2008-0090 and HR-2008-0092	Kansas City Power and Light, Greater Missouri Operation	
GR-2009-0355	Missouri Gas Energy	
SR-2010-0110 and WR-2010-0111	Lake Region Water and Sewer	
WR-2010-0139 and SR-2010-0140	Valley Woods Water Company	
WR-2010-0202	Stockton Water Company	
SA-2010-0219	Canyon Treatment Facility	

Keith A. Majors

Educational and Employment Background and Credentials

I am currently employed as a Utility Regulatory Auditor IV for the Missouri Public Service Commission (Commission). I was employed by the Commission in June 2007. I earned a Bachelor of Science degree in Accounting from Truman State University in May 2007.

As a Utility Regulatory Auditor, I perform rate audits and prepare miscellaneous filings as ordered by the Commission. In addition, I review all exhibits and testimony on assigned issues, develop accounting adjustments and issue positions which are supported by workpapers and written testimony. For cases that do not require prepared testimony, I prepare Staff Recommendation Memorandums.

Prior Case Assignments:

Date Filed	Case Name	Case Number	Issues	Exhibit
8/6/2010	Kansas City Power &	ER-2010-0355	AFUDC, Property Taxes	Staff Report
11/3/2010	Light Company			-
8/6/2010	KCP&L - Greater	ER-2010-0356	AFUDC, Property Taxes	Staff Report
11/3/2010	Missouri Operations Company		• •	-
12/31/2009	KCP&L Construction	EO-2010-0259	AFUDC, Property Taxes	Staff Report
8/3/2010	Audit and Prudence		• •	•
11/3/2010	Review			
2/13/2009	KCP&L - Greater	HR-2009-0092	Payroll, Employee Benefits,	Direct COS
3/13/2009	Missouri Operations		Incentive Compensation	Report,
4/9/2009	Company		-	Rebuttal,
				Surrebuttal
2/13/2009	KCP&L - Greater	ER-2009-0090	Payroll, Employee Benefits,	Direct COS
3/13/2009	Missouri Operations		Incentive Compensation	Report,
4/9/2009	Company			Rebuttal,
				Surrebuttal
2/11/2009	Kansas City Power &	ER-2009-0089	Payroll, Employee Benefits,	Direct COS
3/11/2009	Light Company		Incentive Compensation	Report,
4/7/2009				Rebuttal,
				Surrebuttal
8/1/2008	Trigen Kansas City	HR-2008-0300	Fuel Inventories, Prepayments,	Direct COS
	Energy Corporation		Materials and Supplies,	Report
			Property Taxes, Non-wage	
i			Maintenance, PSC Assessment	
			Rate Case Expense	
4/28/2008	Spokane Highlands	WR-2008-0314	Plant, CIAC	Staff
	Water Company			Recommendation
12/17/2007	Missouri Gas Energy ISRS	GO-2008-0113		Staff Memorandum

Erin L. Maloney

Education

Bachelor of Science Mechanical Engineering University of Las Vegas Nevada, May 1992

Professional Experience

Missouri Public Service Commission, Jefferson City, MO
January 2005 – Present
Utility Engineering Specialist III
Electronic Data Systems, Kansas City, Missouri
August 1995 – November 2002
System Engineer

Previous Testimony Filed Before the Commission

Case Number	Type of Testimony	Issue
ER-2005-0436	Direct	Reliability
ER-2006-0315	Direct	System Losses and Jurisdictional Demand and Energy Allocation
ER-2006-0314	Direct, Rebuttal, Surrebuttal, True-up Direct	System Losses and Jurisdictional Demand and Energy Allocation
ER-2007-0002	Direct	System Losses and Jurisdictional Demand and Energy Allocation
ER-2007-0004	Direct	System Losses and Jurisdictional Demand and Energy Allocation
ER-2007-0291	Staff Report	System Losses and Jurisdictional Demand and Energy Allocation
ER-2008-0093	Staff Report	System Losses and Jurisdictional Demand and Energy Allocation
ER-2008-0318	Staff Report, Rebuttal, Surrebuttal	Fuel and Purchased Power Prices
ER-2009-0090	Staff Report	Purchased Power Prices
ER-2009-0089	Staff Report	Allocation Factor for Fuel & Purchased Power
ER-2010-0036	Staff Report	Fuel and Purchased Power Prices

Amanda C. McMellen Utility Regulatory Auditor IV

EDUCATION

Bachelors of Science DeVry Institute of Technology, Kansas City, MO-June 1998

PROFESSIONAL EXPERIENCE

Missouri Public Service Commission
Utility Regulatory Auditor IV
November 2006 – Present
Utility Regulatory Auditor III
June 2002 – November 2006
Utility Regulatory Auditor II
June 2000 – June 2002
Utility Regulatory Auditor I
June 1999 – June 2000

I am a Utility Regulatory Auditor for the Missouri Public Service Commission (Commission). I graduated from the DeVry Institute of Technology in June 1998 with a Bachelor of Science degree in Accounting. Before coming to work at the Commission, I worked as an accounts receivable clerk. I commenced employment with the Commission Staff in June 1999. As a Utility Regulatory Auditor, I am responsible for assisting in the audits and examinations of the books and records of utility companies operating within the state of Missouri.

Amanda C. McMellen

SUMMARY OF RATE CASE TESTIMONY FILED

COMPANY	CASE NO.	ISSUES
Osage Water Company	SR-2000-556	Plant in Service Depreciation Reserve Depreciation Expense Operation & Maintenance Expense
Osage Water Company	WR-2000-557	Plant in Service Depreciation Reserve Depreciation Expense Operation & Maintenance Expense
Empire District Electric Company	ER-2001-299	Plant in Service Depreciation Reserve Depreciation Expense Cash Working Capital Other Working Capital Rate Case Expense PSC Assessment Advertising Dues, Donations & Contributions
UtiliCorp United, Inc./ d/b/a Missouri Public Service	ER-2001-672	Insurance Injuries and Damages Property Taxes Lobbying Outside Services Maintenance SJLP Related Expenses
BPS Telephone Company	TC-2002-1076	Accounting Schedules Separation Factors Plant in Service Depreciation Reserve Revenues Payroll Payroll Related Benefits Other Expenses

Amanda C. McMellen

SUMMARY OF RATE CASE TESTIMONY FILED

COMPANY Aquila, Inc. d/b/a	CASE NO.	ISSUES
Aquila Networks-MPS & Aquila Networks-L&P	ER-2004-0034	Revenue Annualizations Uncollectibles
Fidelity Telephone Company	IR-2004-0272	Revenue Revenue Related Expenses
Aquila, Inc. d/b/a Aquila Networks-MPS &	TD 2005 0436	P
Aquila Networks-L&P	ER-2005-0436	Revenue Annualizations Uncollectibles
Empire District Electric Company	ER-2006-0315	Payroll Payroll Taxes 401(k) Plan Health Care Costs Incentive Compensation Depreciation Expense Amortization Expense Customer Demand Program Deferred State Income Taxes Income Taxes
Aquila, Inc. d/b/a Aquila Networks-MPS &		
Aquila Networks-L&P	ER-2007-0004	Revenue Annualizations Uncollectibles Maintenance Expenses Turbine Overhaul Maintenance
Empire District Electric Company	ER-2008-0093	Revenues Bad Debts Employee Benefits Tree Trimming Storm Costs Customer Programs Amortizations Current Income Taxes Deferred Income taxes Jurisdictional Allocations Corporate Allocations

Amanda C. McMellen

SUMMARY OF RATE CASE TESTIMONY FILED

COMPANY	CASE NO.	ISSUES
Missouri Gas Energy, a Division of Southern Union Company	GR-2009-0355	Staff Report Cost of Service Revenues-Customer Growth Corporate Allocations Other Rate Base Items Amortization Expense Interest expense on customer Deposits Rents and Leases
Missouri-American Water Company	WR-2010-0131	Staff Report Cost of Service Corporate and District Allocations Lobbying Costs Net Negative Salvage Amortization of Regulatory Assets Belleville Lab Expenses Comprehensive Planning Study Payroll Payroll Taxes

DAVID MURRAY

Educational and Employment Background and Credentials

I am currently the Acting Utility Regulatory Manager of the Financial Analysis Department for the Missouri Public Service Commission (Commission). I accepted the position of a Public Utility Financial Analyst in June 2000 and my position was reclassified in August 2003 to an Auditor III. I was promoted to the position of Auditor IV, effective July 1, 2006. I was employed by the Missouri Department of Insurance in a regulatory position before I began my employment at the Missouri Public Service Commission.

I was authorized in October 2010 to use the Chartered Financial Analyst (CFA) designation. The use of the CFA designation requires the passage of three rigorous examinations addressing many investment related areas such as valuation analysis, portfolio management, statistical analysis, economic analysis, financial statement analysis and ethical standards. In addition to the passage of the examinations a CFA charterholder must have four years of relevant professional work experience.

In May 1995, I earned a Bachelor of Science degree in Business Administration with an emphasis in Finance and Banking, and Real Estate from the University of Missouri-Columbia. I earned a Masters in Business Administration from Lincoln University in December 2003.

I have been awarded the professional designation Certified Rate of Return Analyst (CRRA) by the Society of Utility and Regulatory Financial Analysts (SURFA). This designation is awarded based upon experience and successful completion of a written examination, which I completed during my attendance at a SURFA conference in April 2007.

Date Filed	Case Number	Company Name	Testimony Type	Issue(s)
05/06/10	WR-2010-0131	Missouri-American Water Company	Surrebuttal	Rate of Return Capital Structure
04/15/10	WR-2010-0131	Missouri-American Water Company	Rebuttal	Rate of Return Capital Structure
03/09/10	WR-2010-0131	Missouri-American Water Company	Cost of Service Report	Rate of Return Capital Structure
03/05/10	ER-2010-0036	Union Electric Company d/b/a AmerenUE	Surrebuttal	Rate of Return Capital Structure
02/11/10	ER-2010-0036	Union Electric Company d/b/a AmerenUE	Rebuttal	Rate of Return Capital Structure
12/18/09	ER-2010-0036	Union Electric Company d/b/a AmerenUE	Cost of Service Report	Rate of Return Capital Structure
10/14/09	GR-2009-0355	Missouri Gas Energy	Surrebuttal	Rate of Return Capital Structure
09/28/09	GR-2009-0355	Missouri Gas Energy	Rebuttal	Rate of Return Capital Structure
08/21/09	GR-2009-0355	Missouri Gas Energy	Cost of Service Report	Rate of Return Capital Structure
04/09/09	HR-2009-0092	KCP&L Greater Missouri Operations Company	Surrebuttal	Rate of Return Capital Structure
04/09/09	ER-2009-0090	KCP&L Greater Missouri Operations Company	Surrebuttal	Rate of Return Capital Structure
04/07/09	ER-2009-0089	Kansas City Power & Light Company	Surrebuttal	Rate of Return Capital Structure
03/13/09	HR-2009-0092	KCP&L Greater Missouri Operations Company	Rebuttal	Rate of Return Capital Structure
03/13/09	ER-2009-0090	KCP&L Greater Missouri Operations Company	Rebuttal	Rate of Return Capital Structure
03/11/09	ER-2009-0089	Kansas City Power & Light Company	Rebuttal	Rate of Return Capital Structure
02/13/09	HR-2009-0092	KCP&L Greater Missouri Operations Company	Cost of Service Report	Rate of Return Capital Structure

Date Filed	Case Number	Company Name	Testimony Type	Issue(s)
02/13/09	ER-2009-0090	KCP&L Greater Missouri Operations Company	Cost of Service Report	Rate of Return Capital Structure
02/11/09	ER-2009-0089	Kansas City Power & Light Company	Cost of Service Report	Rate of Return Capital Structure
08/01/2008	HR-2008-0300	Trigen-Kansas City Energy Corporation	Cost of Service Report	Rate of Return Capital Structure
01/18/2008	GR-2008-0060	Missouri Gas Utility, Inc.	Cost of Service Report	Rate of Return Capital Structure
07/31/2007	WR-2007-0216	Missouri-American Water Company	Surrebuttal	Rate of Return Capital Structure
07/13/2007	WR-2007-0216	Missouri-American Water Company	Rebuttal	Rate of Return Capital Structure
06/05/2007	WR-2007-0216	Missouri-American Water Company	Direct	Rate of Return Capital Structure
12/27/2006	GR-2006-0422	Missouri Gas Energy	True-up Direct	Rate of Return Capital Structure
12/11/2006	GR-2006-0422	Missouri Gas Energy	Surrebuttal	Rate of Return Capital Structure
11/21/2006	GR-2006-0422	Missouri Gas Energy	Rebuttal	Rate of Return Capital Structure
10/13/2006	GR-2006-0422	Missouri Gas Energy	Direct	Rate of Return Capital Structure
08/18/2006	ER-2006-0315	Empire District Electric Co.	Surrebuttal	Rate of Return Capital Structure
07/28/2006	ER-2006-0315	Empire District Electric Co.	Rebuttal	Rate of Return Capital Structure
06/23/2006	ER-2006-0315	Empire District Electric Co.	Direct	Rate of Return Capital Structure
12/13/2005	ER-2005-0436	Aquila, Inc. dba Aquila Networks-MPS and Aquila Networks-L&P	Surrebuttal	Rate of Return Capital Structure
11/18/2005	ER-2005-0436	Aquila, Inc. dba Aquila Networks-MPS and Aquila Networks-L&P	Rebuttal	Rate of Return Capital Structure

Date Filed	Case Number	Company Name	Testimony Type	Issue(s)
10/14/2005		Aquila, Inc. dba Aquila Networks-MPS and Aquila Networks-L&P	Direct	Rate of Return Capital Structure
11/24/2004	ER-2004-0570	Empire District Electric Co.	Surrebuttal	Rate of Return Capital Structure
11/04/2004	ER-2004-0570	Empire District Electric Co.	Rebuttal	Rate of Return Capital Structure
09/20/2004	ER-2004-0570	Empire District Electric Co.	Direct	Rate of Return
07/19/2004	GR-2004-0209	Missouri Gas Energy	True-Up Direct	Rate of Return Capital Structure
06/14/2004	GR-2004-0209	Missouri Gas Energy	Surrebuttal	Rate of Return Capital Structure
05/24/2004	GR-2004-0209	Missouri Gas Energy	Rebuttal	Rate of Return Capital Structure
04/15/2004	GR-2004-0209	Missouri Gas Energy	Direct	Rate of Return Capital Structure
03/11/2004	IR-2004-0272	Fidelity Telephone Company	Direct	Rate of Return Capital Structure
02/13/2004	GR-2004-0072	Aquila, Inc. dba Aquila Networks-MPS and Aquila Networks-L&P	Rebuttal	Rate of Return Capital Structure
02/13/2004	ER-2004-0034	Aquila, Inc. dba Aquila Networks-MPS and Aquila Networks-L&P	Surrebuttal	Rate of Return Capital Structure
02/13/2004	HR-2004-0024	Aquila, Inc. dba Aquila Networks-MPS and Aquila Networks-L&P	Surrebuttal	Rate of Return Capital Structure
01/26/2004	HR-2004-0024	Aquila, Inc. dba Aquila Networks-MPS and Aquila Networks L&P	Rebuttal	Rate of Return Capital Structure
01/26/2004	ER-2004-0034	Aquila, Inc. dba Aquila Networks-MPS and Aquila Networks L&P	Rebuttal	Rate of Return Capital Structure
01/09/2004	WT-2003-0563	Osage Water Company	Rebuttal	Rate of Return Capital Structure
01/09/2004	ST-2003-0562	Osage Water Company	Rebuttal	Rate of Return Capital Structure
01/06/2004	GR-2004-0072	Aquila, Inc.	Direct	Rate of Return Capital Structure

Date Filed	Case Number	Company Name	Testimony Type	Issue(s)
12/19/2003	ST-2003-0562	Osage Water Company	Direct	Rate of Return Capital Structure
12/19/2003	WT-2003-0563	Osage Water Company	Direct	Rate of Return Capital Structure
12/09/2003	ER-2004-0034	Aquila, Inc.	Direct	Rate of Return Capital Structure
12/09/2003	HR-2004-0024	Aquila, Inc.	Direct	Rate of Return Capital Structure
12/05/2003	WC-2004-0168	Missouri-American Water Co	Surrebuttal	Rate of Return Capital Structure
12/05/2003	WR-2003-0500	Missouri-American Water Co	Surrebuttal	Rate of Return Capital Structure
11/10/2003	WR-2003-0500	Missouri-American Water Company	Rebuttal	Rate of Return Capital Structure
11/10/2003	WC-2004-0168	Missouri-American Water Company	Rebuttal	Rate of Return Capital Structure
10/03/2003	WC-2004-0168	Missouri-American Water Company	Direct	Rate of Return Capital Structure
10/03/2003	WR-2003-0500	Missouri-American Water Company	Direct	Rate of Return Capital Structure
03/17/2003	GM-2003-0238	Southern Union Co. dba Missouri Gas Energy	Rebuttal	Insulation
10/16/2002	ER-2002-424	The Empire District Electric Company	Surrebuttal	Rate of Return Capital Structure
09/24/2002	ER-2002-424	The Empire District Electric Company	Rebuttal	Rate of Return Capital Structure
08/16/2002	ER-2002-424	The Empire District Electric Company	Direct	Rate of Return Capital Structure
08/06/2002	TC-2002-1076	BPS Telephone Company	Direct	Rate of Return Capital Structure
01/22/2002	ER-2001-672	UtiliCorp United Inc. dba Missouri Public Service	Surrebuttal	Rate of Return Capital Structure
01/22/2002	EC-2002-265	UtiliCorp United Inc. dba Missouri Public Service	Surrebuttal	Rate of Return Capital Structure
01/08/2002	ER-2001-672	UtiliCorp United Inc. dba Missouri Public Service	Rebuttal	Rate of Return Capital Structure
01/08/2002	EC-2002-265	UtiliCorp United Inc. dba Missouri Public Service	Rebuttal	Rate of Return Capital Structure

Date Filed	Case Number	Company Name	Testimony Type	Issue(s)
12/06/2001	ER-2001-672	UtiliCorp United Inc. dba Missouri Public Service	Direct	Rate of Return Capital Structure
12/06/2001	EC-2002-265	UtiliCorp United Inc. dba Missouri Public Service	Direct	Rate of Return Capital Structure
05/22/2001	GR-2001-292	Missouri Gas Energy, A Division of Southern Union Company	Rebuttal	Rate of Return Capital Structure
04/19/2001	GR-2001-292	Missouri Gas Energy, A Division of Southern Union Company	Direct	Rate of Return Capital Structure
03/01/2001	TT-2001-328	Oregon Farmers Mutual Telephone Company	Rebuttal	Rate of Return Capital Structure
02/28/2001	TR-2001-344	Northeast Missouri Rural Telephone Company	Direct	Rate of Return Capital Structure
01/31/2001	TC-2001-402	Ozark Telephone Company	Direct	Rate of Return Capital Structure

Bret G. Prenger

Education and Employment Background and Credentials

I am currently employed as a Utility Regulatory Auditor III for the Missouri Public Service Commission (Commission). I began my employment with the Commission on June 2, 2008. I earned a Bachelor of Science in Accounting from Missouri State University, in Springfield, MO in May 2008. In earning this degree I completed numerous core Accounting and business classes. I look forward to earning my Masters in Business Administration in the near future.

As a Utility Regulatory Auditor, I perform rate audits and prepare miscellaneous filings as ordered by the Public Service Commission. In addition, I review all exhibits and testimony on my assigned issues, develop adjustments and issue positions which I then support by work papers and written testimony. For those cases that do not require prepared testimony, I prepare Staff Recommendation Memorandums.

Other cases I have been assigned to or participated are:

Case Number	Company Name - Issue
ER-2010-0356	KCP&L-Greater Missouri Operations Company-(GMO)
ER-2010-0355	Kansas City Power and Light Company-Electric
SR-2010-0320	Timber Creek Sewer Company
WR-2010-0202	Stockton Hills Water Company
WR-2010-0111	Lake Region Water and Sewer Company (LRWS)
SR-2010-0110	Lake Region Water and Sewer Company (LRWS)
GR-2009-0355	Missouri Gas Energy (MGE), a Division of Southern Union (Electric)
HR-2009-0092	KCP&L Greater Missouri Operations Company (GMO) - L&P (Steam)

Case Number	Company Name - Issue
ER-2009-0090	KCP&L Greater Missouri Operations Company (GMO) - MPS and L&P (Electric)
ER-2009-0089	Kansas City Power & Light Company – Direct Report- Material and Supplies, Prepayments, Advertising and Rate Case Expenses
GO-2009-0009	Missouri Gas Energy (MGE) – Infrastructure Service Replacement Surcharge (ISRS)
SR-2008-0389	West 16 th Sewer Company
SR-2008-0388	WPC Sewer Company

Educational and Employment Background and Credentials

Of

Arthur W. Rice PE

I am currently employed as a Utility Regulatory Engineer I for the Missouri Public Service Commission (Commission). I was employed by the Commission in April of 2008. Currently a Staff Expert on Utility Company Regulatory Depreciation for water, sewer, gas distribution, and electrical companies.

I received a Bachelors of Science in Chemical Engineering from the University of Massachusetts in 1979. I am a licensed professional engineer in the state of Missouri, License No. 028012

From 1998 to 2008 worked as a self employed business owner. I established Arthur Rice Contracting LLC and developed a residential subdivision on 270 Acres in Callaway County Missouri., obtained the appropriate permits, installed infrastructure and built residential homes. Thirty seven families have moved into the development resulting in approximately \$8,000,000 added to the Callaway County property tax base. I continue to be the President of the Homeowner's association, operate the subdivision sewer company, and maintain the subdivision roads.

From 1979 to 1998 I was employed by Monsanto Company and then Air Products and Chemicals as an engineer and project manager in an industrial equipment manufacture and sales division. I was assigned progressively responsible assignments in equipment and process development, plant operations and plant construction. The processes revolved around manufacturing, installation and operation of gas separation equipment for oil refineries, chemical plants and natural gas processing.

From 1972 to 1977 I was employed by General Electric Company as a tool and die maker apprentice. The facility I worked at produced power, distribution and pole transformers, plus electrical switch gear, surge arrestors and electrical connectors.

From 1966 to 1972 I was trained and employed by the U.S. Navy as a nuclear propulsion plant operator, plant water chemist, and radiological controls specialist. Qualified in submarines and served 3 ½ years on a nuclear submarine. I served the last six months of my tour of duty as an engine room supervisor on a large ammunitions transport ship which was powered by oil fired boilers.

CASE PARTICIPATION of Arthur W. Rice

Case/Tracking Number	Company Name - Issue
SR-2008-0388	WPC Sewer, Depreciation Review
SR-2008-0389	West 16Th Street, Depreciation Review
WA-2008-0403	Seges Mobile Home Park, Depreciation Assignment
WR-2009-0098	Raytown Water Company, Depreciation Review
SR-2009-0144	Cannon Home Assoc. Depreciation Review
WR-2009-0145	Peaceful Valley Service Co., Depreciation Review
SR-2009-0146	Peaceful Valley Service Co., Depreciation Review
WR-2009-0218	Terre Du Lac Utilities Corp., Depreciation Review
SR-2009-0219	Terre Du Lac Utilities Corp., Depreciation Review
WR-2009-0227	Lakeland Heights Water, Depreciation Review
WR-2009-0228	Wispering Hills Water, Depreciation Review
WR-2009-0229	Oakbrier Water Company, Depreciation Review
SR-2009-0226	R. D. Sewer Company, Depreciation Review
GA-2009-0264	Missouri Gas Utilities, Depreciation Assignment
WA-2009-0316	Highway H Utilities, Depreciation Assignment
SA-2009-0317	Highway H Utilities, Depreciation Assignment
SA-2009-0319	Mid Mo Sanitiation LLC, Depreciation Assignment
SR-2009-0298	Port Perry Service Company, Depreciation Review
WR-2009-0299	Port Perry Service Company, Depreciation Review
SA-2009-0401	Seges Mobile Home Park, Depreciation Assignment
SR-2009-0392	Highway H Utilities, Depreciation Review
WR2009-0393	Highway H Utilities, Depreciation Review
WR-2009-0418	Gladlo Water and Sewer, Depreciation Review
SR-2009-0419	Gladlo Water and Sewer, Depreciation Review
WR-2009-0395	Noel Water Co., Depreciation Review
ER-2010-0036	AmerenUE, Staff Expert for Depreciation
SR-2010-0095	Mid Mo Sanitiation LLC, Depreciation Review
WR-2010-0139	Valley Woods Water Company, Depreciation Review
SR-2010-0140	Valley Woods Water Co., Depreciation Review
WA-2010-0281	Holtgrewe Farms Water, Depreciation Assignment
SA-2010-0282	Holtgrewe Farms Sewer, Depreciation Assignment
WR-2010-0304	Raytown Water Company, Depreciation Review
WR-2010-0309	Middlefork Water, Depreciation Review

John A. Rogers

Educational Background and Work Experience

I have a Master of Business Administration degree from the University of San Diego and a Bachelor of Science degree in Engineering Science from the University of Notre Dame and am a registered professional engineer. My work experience includes 34 years in energy utility engineering, system operations, strategic planning, regulatory affairs and management consulting. From 1974 to 1985, I was employed by San Diego Gas & Electric with responsibilities in gas engineering, gas system planning and gas system operations. From 1985 to 2000, I was employed by Citizens Utilities in leadership roles for gas operations in Arizona, Colorado and Louisiana. From 2000 to 2003, I was an executive consultant for Convergent Group (a division of Schlumberger) providing management consulting services to energy companies. From 2004 to 2008, I was employed by Arkansas Western Gas and was responsible for strategic planning and resource planning. I have provided expert testimony before the California Public Utilities Commission. Arizona Corporation Commission, Arkansas Public Service Commission and Missouri Public Service Commission in general rate cases, applications for special projects and gas resource plan filings. I have been employed by the Missouri Public Service Commission since December 2008 and am responsible for Staff's review of electric utility resource planning compliance filings, demand-side management programs and fuel adjustment clauses.

John A. Rogers

Testimony, Reports and Rulemakings

BEFORE THE MISSOURI PUBLIC SERVICE COMMISSION

File Number	Company/Organization	<u>Issues</u>
ER-2010-0036	Ameren Missouri	Fuel Adjustment Clause Demand-Side Programs (DSM) DSM Cost Recovery
EX-2010-0368 EW-2010-0254	Missouri Public Service Commission	Missouri Energy Efficiency Investment Act Rulemaking
EX-2010-0254 EW-2009-0412	Missouri Public Service Commission	Electric Utility Resource Planning Rulemaking
EO-2009-0237	KCP&L Greater Missouri Operations Company	Electric Utility Resource Planning Compliance Filing
ER-2009-0090	KCP&L Greater Missouri Operations Company	Fuel Adjustment Clause

BEFORE THE ARKANSAS PUBLIC SERVICE COMMISSION

Docket Number	Company	<u>Issue</u>
07-079-TF	Arkansas Western Gas	Arkansas Weatherization Program
07-078-TF	Arkansas Western Gas	Initial Energy Efficiency Programs
07-041-P	Arkansas Western Gas	Special Contract
06-028-R	Arkansas Western Gas	Resource Planning Guidelines for Electric Utilities
05-111-P	Arkansas Western Gas	Gas Conservation Home Weatherization Program

HENRY WARREN, PHD

REGULATORY ECONOMIST
UTILITY OPERATIONS DIVISION
ENERGY DEPARTMENT

EDUCATION AND EXPERIENCE

I received my Bachelor of Arts and my Master of Arts in Economics from the University of Missouri-Columbia, and a Doctor of Philosophy (PhD) in Economics from Texas A&M University. Prior to joining the PSC Staff (Staff), I was an Economist with the U.S. National Oceanic and Atmospheric Administration (NOAA). At NOAA I conducted research on the economic impact of climate and weather. I began my employment at the Commission on October 1, 1992 as a Research Economist in the Economic Analysis Department. My duties consisted of calculating adjustments to test-year energy use based on test-year weather and normal weather, and I also assisted in the review of Electric Resource Plans for investor owned utilities in Missouri. From December 1, 1997, until May 2001, I was a Regulatory Economist II in the Commission's Gas Department, where my duties included analysis of issues in natural gas rate cases and were expanded to include reviewing tariff filings, applications and various other matters relating to jurisdictional gas utilities in Missouri. On June 1, 2001 the Commission organized an Energy Department and I was assigned to the Tariff/Rate Design Section of the Energy Department. My duties in the Energy Department include analysis of issues in rate cases of natural gas and electric utilities, tariff filings, applications, and various other matters relating to jurisdictional gas and electric utilities in Missouri, including review of Electric Resource Plans and Regulatory Plans for investor owned electric utilities in Missouri. I have also served on various task forces, collaboratives, and working groups dealing with issues relating to jurisdictional natural gas and electric utilities.

MISSOURI PUBLIC SERVICE COMMISSION CASES IN WHICH PREPARED TESTIMONY, REPORT, OR REVIEW WAS SUBMITTED BY:

HENRY E. WARREN, PHD

COMPANY NAME	Case Number
St. Joseph Light and Power Company	GR-93-042 ¹
Laclede Gas Co.	GR-93-149
Missouri Public Service	GR-93-172 ¹
Western Resources	GR-93-240 ¹
Laclede Gas Co.	GR-94-220 ¹
Kansas City Power & Light Co.	EO-94-3601 ²
United Cities Gas Co.	GR-95-160 ¹
UtiliCorp United, Inc.	EO-95-187 ²
The Empire District Electric Co.	ER-95-279 ¹
The Empire District Electric Co.	EO-96-56 ²
St. Joseph Light and Power Company	EO-96-198 ²
Laclede Gas Co.	GR-96-193 ¹
Missouri Gas Energy	GR-96-285 ¹
The Empire District Electric Co.	ER-97-081 ¹
Union Electric Co.	GR-97-393 ¹
Missouri Gas Energy	GR-98-140 ¹
Laclede Gas Co.	GR-98-374 ¹
St. Joseph Light & Power Company	GR-99-246 ¹
Laclede Gas Co.	GR-99-315 ¹
Union Electric Company (d/b/a AmerenUE)	GR-2000-512 ¹
Missouri Gas Energy	GR-2001-292 ¹
Laclede Gas Co.	GR-2001-629 ¹

¹Testimony includes computations to adjust test year volumes, therms, or kWh to normal weather.

²Staff Report or Review

MISSOURI PUBLIC SERVICE COMMISSION CASES IN WHICH PREPARED TESTIMONY, REPORT OR REVIEW WAS SUBMITTED BY:

HENRY E. WARREN, PHD

(CONTINUED)

COMPANY NAME	Case Number
Laclede Gas Company	GC-2002-0110 ²
Laclede Gas Company	GR-2002-0356 ¹
Aquila, Inc.	GC-2003-0131 ²
Laclede Gas Company	GC-2003-0212 ²
Laclede Gas Company	GT-2003-0117
Aquila, Inc., (d/b/a Aquila Networks MPS and L&P)	GR-2004-0072 ¹
Missouri Gas Energy	GR-2004-0209
Laclede Gas Company	GC-2004-0240 ²
Kansas City Power & Light Company	EO-2005-0329 ²
Union Electric Company (d/b/a AmerenUE)	EO-2006-0240 ²
The Empire District Electric Company	ER-2006-0315
The Atmos Energy Corporation	GR-2006-0387 ¹
Missouri Gas Energy	GR-2006-0422 ¹
Union Electric Company (d/b/a AmerenUE)	GR-2007-0003 ¹
Kansas City Power & Light Company	EO-2007-0008 ²
Aquila, Inc., (d/b/a Aquila Networks MPS and L&P)	EO-2007-0298 ²
Laclede Gas Company	GR-2007-0208 ²
Missouri Gas Energy - The Empire District Gas Company	GA-2007-0289, et al
Union Electric Company (d/b/a AmerenUE)	EO-2007-0409 ²

¹Testimony includes computations to adjust test year volumes, therms, or kWh to normal weather.

²Staff Report or Review

MISSOURI PUBLIC SERVICE COMMISSION CASES IN WHICH PREPARED TESTIMONY, REPORT OR REVIEW WAS SUBMITTED BY:

HENRY E. WARREN, PHD

(CONTINUED)

The Empire District Electric Company	EO-2008-0069 ²
Union Electric Company (d/b/a AmerenUE)	ER-2008-0318
Missouri Gas Energy	GR-2009-0355 ¹
The Empire District Gas Company	GR-2009-0434
The Empire District Electric Company	ER-2010-0130
Laclede Gas Company	GR-2010-0171 ²
Atmos Energy Corporation	GR-201000192

¹Testimony includes computations to adjust test year volumes, therms, or kWh to normal weather.

²Staff Report or Review

Credentials and Background of

Seoung Joun Won

I am currently employed as a Regulatory Economist I in the Economic Analysis Section, Energy Department, Utility Operation Division of the Missouri Public Service Commission. I have been employed at the Missouri Public Service Commission since May 2010.

I received my Bachelor of Arts, Master of Arts, and Doctor of Philosophy in Mathematics from Yonsei University in Seoul, South Korea, and earned my Doctor of Philosophy in Economics from the University of Missouri - Columbia. Also, I passed several certificate examinations for Finance Specialist in South Korea such as Enterprise Resource Planning Consultant, Financial Risk Management, Derivatives Consultant, and Financial Planner.

Prior to joining the Commission, I taught both undergraduate and graduate level mathematics in the Korean Air Force Academy and Yonsei University for 13 years. I served as the director of the Education and Technology Research Center in NeoEdu for 5 years.

My duties in the Commission include managing weather data, calculating normal weather, and analyzing revenues and rate designs.

MISSOURI PUBLIC SERVICE COMMISSION

STAFF REPORT COST OF SERVICE

APPENDIX 2 Support for Staff Cost of Capital Recommendations

KANSAS CITY POWER & LIGHT COMPANY

FILE NO. ER-2010-0355

Slump Over, Pain Persists

Bureau Calls End to Recession, Longest Since 1930s; Jobs Recovery Still Slow

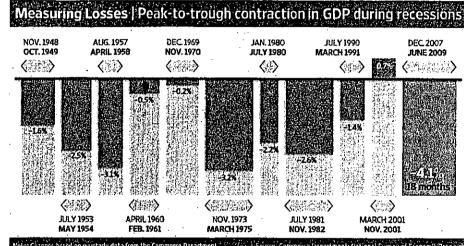
By Sara Murray


It's official: The 2007-2009 recession, which wiped out 7.3 million jobs, cut 4.1% from economic output and cost Americans 21% of their net worth, marked the longest slump since the Great Depression.

The end of the recession occurred in June 2009, 18 months after the economy began sliding into a downturn in December 2007, said the National Bureau of Economic Research's Business Cycle Dating Committee, a group of academic economists that determines the widely accepted benchmarks for U.S. recessions. The next-longest postwar slumps were those of the early 1970s and the early 1980s, both of which lasted 16 months.

But while the declaration marks a milestone, the economy still faces stubbornly slow growth and thus persistently high joblessness. That point was driven home by a report Monday from the Organization for Economic Cooperation and Development in Paris, which said it doesn't expect the U.S.'s unemployment rate to fall to prerecession levels until at least 2013.

Yet the economy is also showing signs that it has at least avoided a swoon back into recession, including a recent string of better-than-expected data on housing, manufacturing and em-

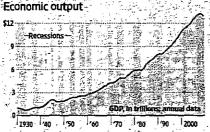






Please turn to page A2 Unemployment rates are still high. Hundreds of applicants turned out for work at the Port of Miami Tunnel

THE ECONOMY

GDP and Jobs In and out of recession





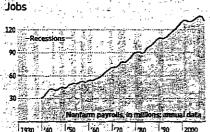



Percentage change from trough

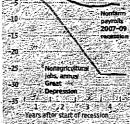
in the number of nonfarm payrolls



0%







$Recession\, Declared\, Over\, but\, Pain\, Persists$

ployment. Another upbeat signal

is that companies have notched strong earnings in recent quarand are expected to do so again when they start reporting third-marter results month—raising hopes that firms might soon crank up hiring.

Stocks continued their recent rebound yesterday, with the Dow Jones Industrial Average rising 145.77 points to close at 10753.62. Stock-market investors have taken heart from the good signals, pushing up the Dow nearly 7.4% this month.

Monday's close was the highest for the Dow since May 13, just one week after the May 6 "flash crash." At the time, the Dow was on its way to a 14% tumble from its highs for the year. The Dow has since erased most of those losses, as the mar ket's worst fears of the spring risk of a European financial crisis, another computer-driven stock-market debacle and a double-dip recession in U.S.—have gradually faded. the

The market has also gotten a lift recently from a rising tide of corporate merger activity, which promises big payoffs for shareholders. Companies have been luring investors to buy stock with dividends and share buybacks.

But the uncertainties that

Obarna hints at changes to his economic team

haunted investors earlier this year haven't entirely faded, and the stock market is still off its highs for the year, and even further below the levels before the Lebroan Brothers bankruptcy in 2008.

News of the recession's official end point was greeted with near silence in Washington, Republicans weren't keen to say the economy has been growing for more than a year now. And Democrats, with ordinary Americans feeling little relief, weren't trumpeting the findings either. The White House has taken considerable heat for launching "re covery summer" in Jun aren't about to hoist a "Mission Accomplished" banner now, Accomplished" banner now, White House officials say.

Popular frustration with the economy was on display at a town hall meeting in Washing ton, aired by CNBC, where Presi dent Barack Ohama was pep-pered with questions. The chief financial officer of AmVets, a veterans organization, stood to tell him, "quite frankly, I'm exhausted. I'm exhausted of defending you, defending your administration, defending the mantle of change that I voted for and deeply disappointed with where we are right now."

A man who described himself as a 30-year-old recent lawschool graduate struggling to make interest payments on his student loans asked: "Is the American Dream dead to me?

The president was careful to

express more sympathy than confidence. "Even though economists may say that the recession officially ended last year, obviously, for the millions of people who are still out of work, people who have seen their home values decline, people who are struggling to pay the bills day to day, it's still very real for them," President Obama said.

The NBER acknowledged in announcement that the end of the recession doesn't signify a healthy economy, only that the period of declining economic activity, measured by indicators such as economic output and in-

comes, has come to an end.
Robert Hall, chair of the NRER committee and an economics professor at Stanford University, said the group was conscious that announcing the recession ended over a year ago could be confusing. Many people think recession means bad time and there's no question we're [still] in bad times," he said. The economy has a long way

to go to regain the levels it hit before the downturn.

The U.S. only recently began adding jobs, at a very low rate, which means the country has lost 7.6 million positions since the start of the recession in Decem ber 2007. That's about 300,000 more than were lost by the recession's June 2009 end point.

tic product has made up only 2.9 percentage points of the 4.1%

lost during the recession, while household net worth has recovered only 4 percentage points of the 21% lost.

"We see low growth and high unemployment and high deficits for a few years to come." Angel Gurria, secretary general for the OECD, said in an interview, "a rather mediocre scenario in the absence of policy intervention."

That means the government may need to continue providing extraordinary support for the la-bor market, according to the OECD's recommendations, contained in the group's report or the U.S. economy. Steps would include additional job training and education programs to better match workers' skills to busiess needs and to update the skills of the long-term unemployed, the OECD wrote.

Some 6.2 million unemployed American workers have been out of a job for at least 27 weeks. The longer they're unemployed. the more their skills can degrade and the more difficult it can be for them to rejoin the labor market, presenting a long-term em-ployment problem. Previous U.S. recessions have exhibited no long-term damage to the econor long-term increase in unemployment, but it is possible this recession will trigger these effects," the OECD report states.

-Jonathan Weisman Jonathan Cheng and Mark Gongloff contributed to this article.

CORRECTIONS & AMPLIFICATIONS

The global telecom equipment market is set to grow to €150 billion (\$196 billion) by 2013, according to Idate, a French research group. A Mon-day Corporate News article about Alcatel-Lucent incorrectly gave the dollar conversion as \$196 million.

The surnames of designers Joseph Altuzarra and Yigal Azrouel were misspelled, respectively, as Altazurra and Azruel in a Sept. 16 Fashion Week arti-cle about a new Dolce & Gabbana store in Milan.

Mike Pence is a member of instance in the article.

the House of Representatives. In some editions Monday, a photo caption accompanying a U.S. News article about the congressman incorrectly iden-tified him as a senator. In addition. Mr. Pence was incorrectly referred to as Mr. Pace in one

Michelle Obama wore a redand-black dress by designer Thakoon Panichgul at the Democratic National Convention in 2008. A Sept. 16 Fashion Week article about the designer incorrectly said Ms. Obama wore the dress on the night of her husband's election.

Residers can elect The Wall Street Journal to any errors in news articles by emailing wijcontact@west.com or by calling 888-410-2667

U.S. NEWS

To Boost Recovery

AND LUCA DI LEG

Federal Reserve officials of fered their clearest signal yet Tuesday that they are laying the groundwork for new steps to bolster the recovery if they don't see growth pick up soon or if inflation falls further.

The central bank held its regular policy-setting session Tues-day in Washington amid a growing internal debate over whether to restart a controversial bondpurchase program aimed at driv-ing down long-term interest rates and lowering borrowing costs for households, businesses and the U.S. government.

The Fed "is prepared to pro-vide additional accommodation if needed to support the eco-nomic recovery," afficials said in a statement at the conclusion of the meeting. Inflation, they said, is below the Fed's long-run objective and growth is likely to be 'modest" in the near term. The nent echoed comments by Fed Chairman Ben Bernanke last

month in Jackson Hole, Wyo. Central-bank officials have grown uneasy about a disap-pointingly slow recovery, which has failed to bring down unem-

The Fed's next steps depend in part on how its outlook for growth and inflation evolves.

ployment. And while many officials dismiss the possibility of a Japan-style deflation, diey are worried inflation is getting too low for comfort.

Deflation is seen as an especially pernicious threat because it can be accompanied by falling wages, which reduce the ability of consumers to spend, and be cause it raises the inflation-adjusted cost of borrowing.
Tuesday's statement was

widely seen in financial markets as a sign Mr. Bernanke is building consensus toward restarting bond purchases to counter slow growth and very low inflation. Stocks initially rallied after

the statement was released be fore finishing the day nearly flat. The Dow Jones Industrial Average is now up 8% since Mr. Ber-nanke formally opened the door to a new Fed program of bond hases in the speech at Jackson Hole, Bond prices also rose pushing the yield on 10-year Treasury notes down to 2.607%. The dollar fell and gold prices rose amid signs the Fed wants more inflation.

Several Fed officials are reluc tant to restart the program of purchasing Treasury bonds or mortgage-backed securities because long-term interest rates are already very low and it isn't clear such a program would be very effective. Mr. Bernanke said in Jackson Hole that he was weighing the costs and benefits of such a program.

setup statement to another round of asset purchases," said Shiart Hoffman, chief economist at PNC Financial Services Group.

The Fed concluded a bond purchase program at the end of March, which added \$1.7 trillion of mortgage debt and Treasury securities to its portfolio. A new program may not be as aggres-sive because the economy and finuncial system aren't in as much jeopardy as they were in March 2009, when the last bond-pur-

chase program ramped up.

The central bank has already pushed short-term interest rates to near zero, so it can't use this traditional lever for managing the economy to growth any further.

The Fed's next steps depend in part on how its outlook for growth and inflation evolves in the weeks ahead

The central bank wants to keep inflation from getting too low to keep the economy from slipping into a Japan-like period of outright price declines, or deflation. The latest statement ele vates this concern.

Most Fed officials have an informal inflation goal between 1.7% and 2%, though some can tolerate it as low as 1.5%. The consumer-price index, excluding volatile food and energy prices has been below that for several months, up just 0.9% from a year earlier in August.

This statement was significant because it put the low level of inflation at the center of the debate," said Roberto Perli, a former Fed economist who is an analyst with ISI Group, a Wall Street research firm. He said the Fed could announce the begin ning of a bond-buying program when it next meets Nov. 2 and 3.

the course of inflation is dependent in part on how much slack there is in the economy and on how fast a growing economy takes up that slack—an economy with lots of slack tends to put downward pressure on inflation. One example of slack is high unemployment, which puts downward pressure on wages. This connection between growth and inflation is likely to bring the Fed's growth outlook under increased scrutiny

The Fed's last official forecast was in June, when it said it ex-pected 2010 growth between 3.0% and 3.5% and 2011 growth between 3.5% and 4.2%. Officials will update their forecast when they next meet

Those June projections look increasingly out of line with mainstream expectations. A Wall Street Journal poll of forecasters earlier this month put 2010 growth at 2.5% and 2011 at 2.8%. Fed officials have acknowledged the risks to their 2010 outlook, by pointing to modest growth in the "near term."

I Investors brace for prospect of further Fed action . Heard on the Street: Central

bank guns for inflation

Fed Hints at Move | Economy Czar Summers to Ste

Continued from Page One Tyson, an economist at the University of California, Berkeley, who served in the Clinton administration as chair of the Council of Economic Advisers.

Mr. Summers' resignation is partially driven by a personal concern, friends say. If he doesn't return to Harvard by January, he will have overstayed a two-year leave of absence and his tenure would be revoked. He would then have to reapply.

"I will miss working with the President and his team on the daily challenges of economic poiicy making," Mr. Summers said in a written statement

A senior administration official said Mr. Summers had expected to be named Treasury secretary, a post he held under President Clinton. When he instead was offered a job inside the White House, he initially thought he would stay for a year, then possibly be named chairman of the Federal Reserve ard, Instead, Mr. Obama decided to re-nominate Ren S. Bernanke to head the Fed, and with health-care and financial-regulation bills still in flux, he decided to stay for another year.

As a campaign adviser, Mr. Summers—a former president of Harvard, a former Treasury Secretary and an accomplished academic economist-gave heft to then-candidate Obama. But as he Obama inner circle, liberals at-tacked him as too conservative and too tied to Wall Street. Women's groups continued to grumble about his time at Harwomen faculty over a comment that women might not be as suited to the rigors of the hard sciences. That controversy led to his stepping down as president.

The criticism has only grown louder, from both the left and the right. House Minority Leader John A. Boehner (R, Ohio) called on the president to fire him and Treasury Secretary Tim Geithner earlier this month as a first sten toward remaking his economic also called for his ouster.

A senior administration official said such criticism didn't figure in his departure. "I think Larry's pretty used to being in the public eye with all its pros and cons," said the official, who is also a friend of Mr. Summers

With the long list of recent departures. Treasury Secretary Timothy Geithner appears to be the last of the top "economic principals" who came into the White House with Mr. Obama The Treasury secretary had to survive recriminations over his failure to pay all his taxes even before he was confirmed. When he unveiled the administration's plan to stem the fiscal crisis,



stock prices plunced on fears

that he had no real plans. But his handling of the complex financial-regulation bill buoyed his stature in the White House, and administration offi-cials say he isn't about to leave.

Mr. Summers was one of the chief architects of the giant economic stimulus plan signed into law in February 2009. He was a key advocate even before the president's inauguration of a larger, more robust package than one that eventually passed. Mr. Summers also helped guide the rescue of General Motors and Chrysler, a move White House officials regard as a major

GOP Halts Repeal of Military

Continued from Page One Reid (D., Nev.) voted "no" in a tactic that leaves him the option

to revive the bill later. Ms. Lincoln expressed frustration at limits placed by Mr. Reid on amendments, as did Sen. Susan Collins (R., Maine), one of the moderate Republicans that Democrats had hoped would

support the bill.

Mr. Pryor said the bill had

become a "political football."

The vore highlights a significant difference between the two parties on a controversial social issue just weeks before a hardfought election, and it could spur activists on both sides.

Republicans may use the vote to argue that Democrats are out of touch with mainstream values. Some among the Democrats' liberal base, meanwhile, have

been galvanized by the issue.

But unlike gay marriage, the debate over allowing gays and lesbians to serve in the military has become less divisive than in

1993, when the "Don't Ask, Don't Tell" ban was put in place. A majority of the public now supports ending the prohibition. opinion polls show. Republican objections to the bill Tuesday centered on its timing and other aspects of the legislation. Beyond that, strategists don't

believe either party has much to gain from campaigning hard on

The current election cam paign has centered on economic issues, and leaders of both parwill punish politicians who ap-pear to be focusing on anything





Dollar vs. Yen: 15-Year Low Is Hit STOCKS & CURRENCIES C5

BP's Private Road To Public Value

HEARD ON THE STREET C12

Florida's BankUnited is preparing an IPO, and a push

Assured Guaranty units lose their AAA ratings; plus.

Roth reversals keep options open for investors; plus.

Tuesday, October 26, 2010 CL

ht 2010 Dow Jones & Company, All Rights Reserved 1164,05 A 31,49 0,28% S&P 1185,62 A 0,21%

NASDAQ 2490.85 A 0.46%

10-YR TREAS. A 3/32, yield 2,554%

THE WALL STREET JOURNAL.

OIL \$82.52 A \$0.83 EURO \$1.3970 YEN 80.81 See more on C5 and at W5JMarkets.com

AME

tectionist ads Blow unst BHP

IS K. BERMAN

If money were a measure of muscle, the world's largest mining company could

askatchewan with its nds. BHP Billiton Ltd. \$54 billion in revenue a past 12 months, some ater than the Canadian e's entire 2009 gross ic product.

t is Saskatchewan now ng BHP, as it hopes to biggest running deal in verse: the Anglo-Austraner's \$40 billion hostile the homegrown Potash of Saskatchewan, Last he province's leader. 'all, said he wouldn't t a takeover. The preien got punchy, publishal newspaper ads and

Yields on TIPS Go Negative

Big Demand for Bonds Suggests Fed Is Winning Deflation Battle; It 'Is Striking'

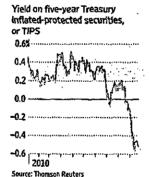
By Mark Gongloff AND DEBORAH LYNN BLUMBERG

COMBINATION OF LOW Interest rates and growing fears of rising prices enabled the U.S. government to sell inflation-protected Treasury bonds with a negative yield for the first time ever on Monday.

That means if inflation doesn't appear as investors expect, they could end up paying to lend money to **CREDIT** the government.

MARKETS The Treasury sold \$10 billion of five-year Treasury inflation protected securities, or TIPS, at an auction on Monday with a yield

of negative 0.55%. The big demand is a sign the Federal Reserve is gaining some traction in its efforts to kickstart Tipping Over



the economy and nudge inflation higher. TIPS are designed to protect investors against inflation. offering a return that rises as

times of inflation, they are more attractive than standard Treasurv bonds, whose fixed income stream is worth less as other prices are rising.

"While the yield on many TIPS is negative, investors in these securities expect a positive return overall," Tony Crescenzi, portfolio manager at Pacific Investment Management Co. in Newport Beach, Calif.

Financial-market investors, economists and even Federal Reserve officials have been engaged in a months-long debate over whether inflation or deflation is the bigger threat to the economy. In some ways, Monday's auction is a sign that some investors are tilting in favor of inflation. There are other signs, too. Gold, a traditional hedge

the cost of goods increase. In against inflation, is trading near record highs and the U.S. dollar has been falling.

> TIPS investors won't lose money as long as the economy avoids deflation for the next five years, as TIPS investors get extra money every year to keep up with the inflation rate. If inflation is high enough to offset the negative yield, investors will end up with a positive return.

> Yields on Treasurys have turned negative before, particularly at the depth of the financial crisis. Then, investors in shortterm Treasurys did pay a small amount of money to lend to the government, but were willing to do so because they were able to protect most of their investment from market turmoil.

Today's extraordinarily low Please turn to the next page



AIG's Robert Benmosche, shown on May 25, said that 'I feel fine.'

AIG Chief Is Being **Treated** For Cancer

By SERENA NG AND JOANN S. LUBLIN

ABANDONED LOTS BREED DEATH FOR FLORIDA CROPS

Robert Benmosche, chief exec-

Attachment C -1

Negative TIPS Yield Seems to Be a Positive Sign

Continued from the prior page yields are a result of Fed efforts to fend off deflation by buying up Treasurys and TIPS to push their yields to rock-bottom levels. Investors expect the Fed to announce another round of Treasury purchases after its policy meeting on Nov. 3. Investors have been buying both TIPS and Treasurys in anticipation, but

lately TIPS have outperformed.

If negative TIPS yields reflect anxiety about inflation, then that suggests the Fed may be succeeding. Deflation is partly a result of consumers delaying purchases because they think prices are going to fall.

meeting on Nov. 3. Investors
have been buying both TIPS and
Treasurys in anticipation, but

The negative yield on fiveyear TIPS owes partly to the fact
that nominal five-year Treasurys

yield just 1.18%, which is barely higher than consumer price inflation for the past year.

The difference between regular Treasury yields and TIPS yields, often called the "breakeven inflation rate," is a rough measure of the market's inflation expectations for the future. That breakeven inflation rate has grown since the Fed

made it clear it was going to restart its bond buying, an effort known as quantitative easing.

In the case of five-year TIPS, the negative yield suggests inflation expectations of about 1.70%—hardly runaway inflation, but better than deflation.

Auction results	7
■ Heard on the Street	C12

WHICH HAS IMM SAY OVER THE

HUKIIL IOHOW

Head to Head

Canada's Saskatchewan province opposes BHP's nearly \$40 billio offer for Potash Corp. of Saskatchewan. How the company and t province compares.

,			1.7	CHARLES IN SECTION	1	3007 177 477	41.0
	• ,	- 1	Sasi	KATCHE	WAN	ВН	Ρ.,
GDP/Re	JE J			- 0 Lu	12.4 10.5 10.6 10.6 10.6 10.6 10.6 10.6 10.6 10.6	AFA A	PART -
O PARE	Veliues W	級型	35	6.9 bil	lion	\$54.21	OIIIIC
Labor fo	rce/Empl	OVEPS		35.00	Δ.	100,0	300
1923 1930							100
Foundet				1905	di militari Mariana	188	15
PORTOR OF SAME	STATE OF THE PARTY	A Charles	体影響	17.25	mal problems	- 相至行為	

Source: WSJ research

FINANCIAL BRIEFING BOOK: OCT. 26

♦ CORPORATE BOARDS Caterpillar's Owens to Join Morgan Stanley's Board

Morgan Stanley said it has named outgoing Caterpillar Inc. Chairman James Owens to its board, effective Jan. 1.

Mr. Owens, 64 years old, served as chief executive of Caterpillar from 2004 until June 2010, and will step down from the chairman role at the maker of construction equipment on Nov. 1

His addition to the board brings the number of directors at the investment bank back up to 13. In May, Charles Noski, chief financial officer of Northrop Grumman Corp., left the board when he was named Bank of America Corp.'s finance chief.

Mr. Owens's election brings the number of Independent directors at Morgan Stanley to 10 from nine on Jan. 1. Brett Philbin

◆ DEAL & DEAL MAKERS Autotrader.com Buys Kelley Blue Book

Autotrader.com is expected to announce Tuesday the \$500 million-plus acquisition of venerable Kelley Blue Book Co, the best-known provider of information about the value of new and used cars. The deal will unite two closely held companies in an effort to create the leading player for car buyers using the internet to research purchases.

AutoTrader.com acts as a middleman for car sellers and buyers. Originally known for its blue-bound guides, Kelley Blue Book now does most of its business on the Internet, where it provides vehicle information, including up-to-date resale values and what buyers are paying for new vehicles.

Gina Chon



SAY CHEESE: A rendering of the Leadenhall building in London.

◆ COMMERCIAL REAL ESTATE British Land Signs 'Cheese Grater' Pact

The U.K's second-largest landlord, British Land Co. PLC, on Mionday said it has signed a joint-venture agreement with Oxford Properties—the real-estate arm of the Omers Worldwide Group of Cos., one of Canada's largest pension funds—to develop the Leadenhall Bullding, dubbed the "cheese grater" because of its tapered design.

The 47-story Leadenhall building, which will cost £340 million to develop, will combine public space, retail and lelsure facilities with office space.

The building, which will be one of the tallest in the City of London, is to be raised on stilts, opening up the space below to the public.

Anita Likus

◆ REGULATION Berkshire Defends Accounting to SEC

Berkshire Hathaway defended its decision not to write down \$186 billion in unrealized losses sustained for more than a year in its share holdings of Kraft Foods and U.S. Bancorp.

The SEC said in an April letter to Berkshire that the losses appeared to be more than temporary.

"We believe it is reasonably possible that the market prices of Kraft Foods and U.S. Bancorp will recover to our cost within the next one to two years assuming that there are no material adverse events affecting these companies or the industries in which they operate," Berkshire Chief Financial Officer Marc Hamburg wrote.

Liz Moyer and Brett Philbin

◆ DERIVATIVES Credit Agricole Unit S Over Marketing of CC

A group of Channel Islar investment companies succ Agricole SA's Investment b. claiming fraud in the marke and sale of three collaterall debt obligations.

The lawsuit daims Credi Agricole Corporate and Inve Bank secretly allowed a her to select weak and poor qu assets underlying two of the

The hedge fund then be against the success of the investments, according to complaint. A Credit Agricol spokeswoman said the sui related to Credit Agricole's litigation against IKB in the "We are confident this cou action by IKB is without m she said.

Chi

Attachment C-2

Stock Performance

Q3 2010 FINANCIAL UPDATE

QUARTERLY REPORT OF THE U.S. SHAREHOLDER-OWNED ELECTRIC UTILITY INDUSTRY



About EEI

The Edison Electric Institute is the association of U.S. shareholderowned electric companies. Our members serve 95% of the ultimate customers in the shareholder-owned segment of the industry, and represent approximately 70% of the U.S. electric power industry. We also have 79 international electric companies as Affiliate members and more than 190 industry suppliers and related organizations as Associate members.

About EEI's Quarterly Financial Updates

EEI's quarterly financial updates present industry trend analyses and financial data covering 63 U.S. shareholder-owned electric utility companies. These 63 companies include 58 electric utility holding companies whose stocks are traded on major U.S. stock exchanges and eleven electric utilities who are subsidiaries of non-utility or foreign companies. Financial updates are published for the following topics:

Dividends

Rate Case Summary

Stock Performance Credit Ratings SEC Financial Statements (Holding Companies)
FERC Financial Statements (Regulated Utilities)

Construction F

For EEI Member Companies

The EEI Finance and Accounting Division is developing current year and historical data sets that cover a wide range of industry financial and operating metrics. We look forward to serving as a resource for member companies who wish to produce customized industry financial data and trend analyses for use in:

Investor relations studies and presentations Internal company presentations Performance benchmarking Peer group analyses Annual and quarterly reports to shareholders

We Weicome Your Feedback

EEI is interested in ensuring that our financial publications and industry data sets best address the needs of member companies and the financial community. We welcome your comments, suggestions and inquiries.

Contact: Mark Agnew Director, Financial Analysis (202) 508-5049, magnew@eei.org

Aaron Trent Manager, Financial Analysis (202) 508-5526, atrent@eei.org

Erin Hailes Financial Assistant (202) 508-5419, ehailes@eei.org

Future EEI Finance Meetings 45th EEI Financial Conference October 31-November 3, 2010 Desert Springs JW Marriott Resort & Spa Palm Desert, California

EEI International Utility Conference March 13-15, 2011 London Hilton on Park Lane London, United Kingdom

For more information about EEI Finance Meetings, please contact Debra Henry, (202) 508-5496, dhenry@eei.org

Edison Electric Institute 701 Pennsylvania Avenue, N.W. Washington, D.C. 20004-2696 202-508-5000 www.eei.org

The 63 U.S. Shareholder-Owned **Electric Utilities**

The companies listed below all serve a regulated distribution territory. Other utilities, such as transmission provider ITC Holdings, are not shown below because they do not serve a regulated distribution territory. However, their financial information is included in relevant EEI data sets, such as transmission-related construction spending.

Allegheny Energy, Inc. (AYE)

ALLETE, Inc. (ALE)

Alliant Energy Corporation (LNT)

Ameren Corporation (AEE)

American Electric Power Company, Inc. (AEP)

Avista Corporation (AVA)

Black Hills Corporation (BKH)

CenterPoint Enérgy, Inc. (CNP)

Central Vermont Public Service Corporation (CV)

CH Energy Group, Inc. (CHG)

Cleco Corporation (CNL)

CMS Energy Corporation (CMS)

Consolidated Edison, Inc. (ED)

Constellation Energy Group, Inc. (CEG)

Dominion Resources, Inc. (D)

DPL, Inc. (DPL)

DTE Energy Company (DTE)

Duke Energy Corporation (DUK)

Edison International (EIX)

El Paso Electric Company (EE)

Empire District Electric Company (EDE)

Energy East Corporation

Energy Future Holdings Corp. (formerly TXU

Corp.)

Entergy Corporation (ETR)

Exelon Corporation (EXC)

FirstEnergy Corp. (FE)

Great Plains Energy Incorporated (GXP)

Hawaiian Electric Industries, Inc. (HE)

IDACORP, Inc. (IDA)

Integrys Energy Group, Inc. (TEG)

IPALCO Enterprises, Inc.

Maine & Maritimes Corporation (MAM)

MDU Resources Group, Inc. (MDU)

MGE Energy, Inc. (MGEE)

MidAmerican Energy Holdings Company

NextEra Energy, Inc. (NEE)

NiSource Inc. (NI)

Northeast Utilities (NU)

NorthWestern Corporation (NWE)

NSTAR (NST)

NV Energy, Inc. (NVE)

OGE Energy Corp. (OGE)

Otter Tail Corporation (OTTR)

Pepco Holdings, Inc. (POM)

PG&E Corporation (PCG)

Pinnacle West Capital Corporation (PNW)

PNM Resources, Inc. (PNM)

Portland General Electric Company

(POR)

PPL Corporation (PPL)

Progress Energy (PGN)

Public Service Enterprise Group Inc. (PEG)

Puget Energy, Inc.

SCANA Corporation (SCG)

Sempra Energy (SRE)

Southern Company (SO)

TECO Energy, Inc. (TE)

UIL Holdings Corporation (UIL)

UniSource Energy Corporation (UNS)

Unitil Corporation (UTL)

Vectren Corporation (VVC)

Westar Energy, Inc. (WR)

Wisconsin Energy Corporation (WEC)

Xcel Energy, Inc. (XEL)

Companies Listed by Category

(as of 12/31/09)

Please refer to the Quarterly Financial Updates webpage for previous years' lists.

Given the diversity of utility holding company corporate strategies, no single company categorization approach will be useful for all EEI members and utility industry analysts. Never-theless, we believe the following classification provides an informative framework for tracking financial trends and the capital markets' response to business strategies as companies depart from the traditional regulated utility model.

Regulated Mostly Regulated Diversified 80%+ of total assets are regulated 50% to 80% of total assets are regulated Less than 50% of total assets are regulated Categorization of the 58 publicly traded utility holding companies is based on year-end business segmentation data presented in 10Ks, supplemented by discussions with company IR departments. Categorization of the five non-publicly traded companies (shown in italics) is based on estimates derived from FERC Form 1 data and information provided by parent company IR departments.

The EEI Finance and Accounting Division continues to evaluate our approach to company categorization and business segmentation. In addition, we can produce customized categorization and peer group analyses in response to member company requests. We welcome comments, suggestions and feedback from EEI member companies and the financial community.

Regulated (38 of 63)

ALLETE, Inc.

Alliant Energy Corporation

Ameren Corporation

American Electric Power Company, Inc.

Avista Corporation

Central Vermont Public Service

Corporation

CH Energy Group, Inc.

Cleco Corporation

CMS Energy Corporation

Consolidated Edison, Inc.

DPL, Inc.

DTE Energy Company

El Paso Electric Company

Empire District Electric Company

Energy East Corporation

Great Plains Energy Incorporated

IDACORP, Inc.

IPALCO Enterprises, Inc.

Maine & Maritimes Corporation

Northeast Utilities

NorthWestern Energy

NSTAR

NV Energy, Inc.

PG&E Corporation

Pinnacle West Capital Corporation

PNM Resources, Inc.

Portland General Electric Company

Progress Energy

Puget Energy, Inc.

Southern Company

TECO Energy, Inc.

UIL Holdings Corporation

UniSource Energy Corporation

Unitil Corporation

Vectren Corporation

Westar Energy, Inc.

Wisconsin Energy Corporation

Xcel Energy, Inc.

Mostly Regulated (20 of 63)

Allegheny Energy, Inc.

Black Hills Corporation

CenterPoint Energy, Inc.

Dominion Resources, Inc.

Duke Energy Corporation

Edison International

Entergy Corporation

Exelon Corporation

First Energy Corp.

Integrys Energy Group

MGE Energy, Inc.

MidAmerican Energy Holdings

NextEra Energy, Inc.

NiSource Inc.

OGE Energy Corp.

Otter Tail Corporation

Pepco Holdings, Inc.

Public Service Enterprise Group, Inc.

SCANA Corporation

Sempra Energy

Diversified (5 of 63)

Constellation Energy Group, Inc.

Energy Future Holdings

Hawaiian Electric Industries, Inc.

MDU Resources Group, Inc.

PPL Corporation

Note: Based on assets at 12/31/09

Stock Performance

HIGHLIGHTS

- The EEI Index returned 12.5% during Q3, slightly outpacing the Dow Jones Industrials' 11.1% return, the S&P 500's 11.3% return and the Nasdaq Composite's 12.3% gain. This was the second consecutive quarter that the EEI Index outperformed the broad market, reversing the underperformance seen during Q1.
- Regulated companies returned an average 10.5% during the first nine months of 2010 versus the Mostly Regulated group's 7.0% and the Diversified group's negative 4.9%. Dividends boosted regulated shares and weak natural gas prices weighed on competitive generators.
- EEI Index companies averaged a strong 4.5% dividend yield on September 30, two percentage points more than the 10-year Treasury bond's 2.5% yield.
- Electricity demand jumped 6.9% during Q3 due in part to a hotter-than-average summer, and grew 4.5% year-to-year during the first nine months of 2010. Strong capex programs seem likely to produce reasonable earnings growth for many Regulated utilities, contingent upon maintenance of constructive regulatory relationships.

COMMENTARY

The EEI Index produced a 12.5% return for the third quarter of 2010, slightly outpacing the Dow Jones Industrials' 11.1% return, the S&P 500's 11.3% return and the Nasdaq Composite's 12.3% gain. The third quarter of 2010 represented the second consecutive quarter that the EEI Index outperformed the broad market, reversing the underperformance seen during the first quarter.

The late summer's market rally was powered by an eas-

	. Index	Comp	arisor	ı (% R	eturn)		
Index	2004	2005	2006	2007	2008	2009	9 mo. 2010
EEI Index	22.8	16.0	20.8	16.6	-25.9	10.7	5.6
Dow Jones Inds.	5.3	1.7	19.1	8.9	-31.9	22.7	5.6
S&P 500	10.9	4.9	15.8	5.5	-37.0	26.5	3.9
Nasdaq Comp.^	8.6	1.4	9.5	9.8	-40.5	43.9	4.4

Calendar year returns shown for all periods.

Price gain/loss only. Other indices show total return.

Full year, except where noted. Source: EE! Finance Department

II. Category Comparison (% Return)

U.S.	Shareho	lder-Owned	Electric	Litilities
···	Or road Carlo			Cur uc

Index	2004	2005	2006	2007	2008	2009	9 mo. 2010
All Companies	18.9	9.9	22.5	9.8	-20.9	14.1	8.3
Regulated	14.4	2.7	22.6	7.8	-15.6	14.2	10.5
Mostly Regulated	16.4	12.9	22.4	9.9	27.0	15.6	7.0
Diversified	36.7	24.7	22.2	18.5	-33.9	8.1	-4.9

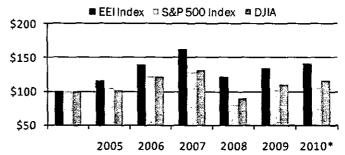
Calendar year returns shown for all periods.

Returns shown here are unweighted averages of constituent company returns. The EEI Index return shown in Table I above is cap-weighted.

Source: EEI Finance Department, SNL Financial and company annual reports.

III. Total Return Comparison

Value of \$100 invested at close on 12/31/2004

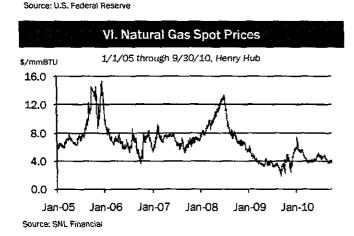


* at September 30, 2010 Note: Full year, except where noted Source: EEI Finance Department

EEI Q3 2010 Financial Update

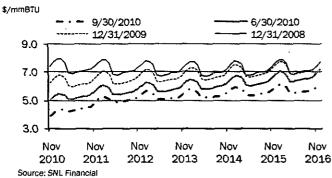
Average Monthly Yield, 1/1/00 through 9/30/10 7.0 6.0 5.0 4.0 3.0 2.0 Average Monthly Yield, 1/1/00 through 9/30/10

Source: U.S. Federal Reserve



VII. NYMEX Natural Gas Futures

Nov 2010 through December 2016, Henry Hub



EEI Q3 2010 Financial Update

VIII. Returns by Quarter

	2008	2008	2008	2008	2009	2009	2009	2009	2010	2010	2010
Index	Q1	Q2	Q3	Q4	Q1	Q2	Q3	Q4	Q1	Q2	Q3
EÉI Index	-10.4	7.1	-14.3	-9.9	-11.0	9.1	5.5	8.0	-2.5	-3.7	12.6
Dow Jones Ind.	-7.0	-6.9	-3.7	-18.4	-12.5	12.0	15.8	8.1	4.8	-9.4	11.1
S&P 500	-9.5	-2.7	-8.4	-21.9	-11.0	15.9	15.6	6.0	5.4	-11.4	11.3
Nasdaq Comp.^	-14.1	0.6	-9.2	-24.3	-3.1	20.0	15.7	6.9	5.7	-12.0	12.3

^Price gain/loss only. Other indices show total return. Source: EEI Finance Department

	2008	2008	2008	2008	2009	2009	2009	2009	2010	2010	2010
Category*	Q1	Q2	Q3	Q4	Q1	Q2	Q3	Q4	Q1	Q2	Q3
All Companies	-12.4	6.1	-6.2	-9.3	-12.6	9.8	9.0	9.0	0.3	-3.7	12.1
Regulated	-13.6	4,9	-0.3	-5.9	-11.5	7.5	9.6	9.6	1.3	-2.7	12.0
Mostly Regulated	-10.1	8.7	-13. 9	-14.0	-11.9	11.3	8.9	8.3	-0.8	-5.2	13.7
Diversified	-11.6	6.7	-15.5	-17.0	-22.8	22.8	5.6	8.0	-2.6	-7.1	5.1

Returns shown here are unweighted averages of constituent company returns. The EEI Index return shown above is cap-weighted.
 Source: EEI Finance Department, SNL Financial and company annual reports.

IX. Sector Comparison, Trailing 12 mo. Total Return

For the twelve-month period ending 9/30/10

Sector	Total Return
Basic Materials	20.2%
Consumer Services	18.8%
Industrials	17.5%
Telecommunications	17.4%
Consumer Goods	15.3%
EEI Index	14.1%
Utilities	12.6%
Technology	11.9%
Aggregate index	11.0%
Healthcare	9.3%
Oil & Gas	3.4%
Financials	0.3%

Note: Sector Comparison page based on the Dow Jones U.S. Indexes, which are market-capitalization-weighted indices. Find more information at http://www.djindexes.com/mdsidx/downloads/fact_info/Dow_Jones_US_Indexes_Industry_Indexes_Fact_Sheet.pdf

X. Sector Comparison, Q3 2010 Total Return

For the three-month period ending 9/30/10

Sector	Total Return
Basic Materials	21.2%
Telecommunications	20.7%
Consumer Services	14.0%
Industrials	13.5%
Oil & Gas	13.2%
EEI Index	12.5%
Utilities	12.2%
Technology	12.1%
Aggregate Index	1 1. 7%
Consumer Goods	11. 5%
Healthcare	9.2%
Financials	5.6%

Note: Sector Comparison page based on the Dow Jones U.S. Indexes, which are market -capitalization-weighted indices. Find more information at http://www.djindexes.com/mdsidx/dgwnloads/fact_info/

XI. Market Capitalization at September 30, 2010 (in \$ Mil.)

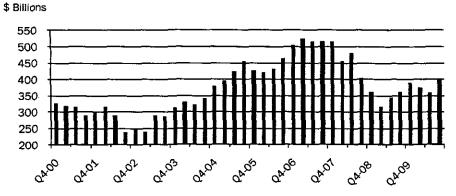
U.S. Shareholder-Owned Electric Utilities

Company	Stock Symbol	\$ Market Cap	% Total	3	ck Symbol	\$ Market Cap	% Total
Southern Company	SO	30,848.2	7.67%	Alliant Energy Corporation	LNT	4,013.4	1.00%
Exelon Corporation	EXC	28,145.4	7.00%	OGE Energy Corp.	OGE	3,879.4	0.96%
Dominion Resources, Inc		25,776.9	6.41%	MDU Resources Group, Inc.	MDU	3,753.2	0.93%
Duke Energy Corporation		23,270.9	5.79%	TECO Energy, Inc.	ΤE	3,680.5	0.92%
NextEra Energy, Inc.	NEE	22,219.6	5.53%	NV Energy, Inc.	NVE	3,090.2	0.77%
Amer. Elec. Power Comp	., Inc. AEP	17,356.0	4.32%	DPL Inc.	DPL	3,023.2	0.75%
PG&E Corporation	PCG	16,941.7	4.21%	Westar Energy, Inc.	WR	2,702.2	0.67%
Public Service Enter, Gro	up Inc. PEG	16,742.1	4.16%	Great Plains Energy Inc.	GXP	2,553.4	0.64%
Entergy Corporation	ETR	14,447.0	3.59%	Hawaiian Electric Ind. Inc.	HE	2,099.8	0.52%
Consolidated Edison, Inc	. ED	13,598.0	3.38%	Vectren Corporation	VVC	2,095.5	0.52%
Sempra Energy	SRE	13,277.0	3.30%	Cleco Corporation	CNL	1,790.0	0.45%
Progress Energy, Inc.	PGN	12,881.8	3.20%	IDACORP, Inc.	IDA	1,720.1	0.43%
FirstEnergy Corp.	FE	11,716.2	2.91%	Portland Gen. Elec. Co.	POR	1,526.6	0.38%
Edison International	EIX	11,211.1	2.79%	ALLETE, Inc.	ALE	1,242.3	0.31%
Xcel Energy Inc.	XEL	10,567.1	2.63%	UniSource Energy Corp.	UNS	1,214.2	0.30%
PPL Corporation	PPL	10,399.0	2.59%	Black Hills Corporation	BKH	1,214.1	0.30%
DTE Energy Company	DTE	7,762.2	1.93%	Avista Corporation	AVA	1,149.0	0.29%
Ameren Corporation	AEE	6,770.6	1.68%	PNM Resources, Inc.	PNM	1,041.0	0.26%
Wisconsin Energy Corp.	WEC	6,756.8	1.68%	El Paso Electric Company	EE	1,033.5	0.26%
Constellation Energy Gro	oup CEG	6,473.8	1.61%	NorthWestern Corporation	NWE	1,031.1	0.26%
CenterPoint Energy, Inc.	CNP	6,280.4	1.56%	MGE Energy, Inc.	MGEE	915.1	0.23%
Northeast Utilities	NU	5,221.2	1.30%	UIL Holdings Corporation	UIL	847.4	0.21%
SCANA Corporation	SCG	5,048.1	1.26%	Empire District Elec. Comp.	EDE	818.6	0.20%
NiSource Inc.	NI	4,829.6	1.20%	Otter Tail Corporation	OTTR	729.9	0.18%
Pinnacle West Capital C	orp. PNW	4,434.8	1.10%	CH Energy Group, Inc.	CHG	696.9	0.17%
NSTAR	NST	4,170.9	1.04%	Central Vermont Pub. Svc.	CV	243.6	0.06%
Allegheny Energy, Inc.	AYE	4,160.6	1.03%	Unitil Corporation	UTL	237.5	0.06%
Pepco Holdings, Inc.	POM	4,147.8	1.03%	Maine & Maritimes Corp.	MAM	75 <i>.</i> 6	0.02%
CMS Energy Corporation	n CMS	4,112.2	1.02%	·			
Integrys Energy Group, I	nc. TEG	4,029.4	1.00%	Total Industry		\$402,013.9	100.0%

Source: EEI Finance Department and Wall Street Journal

XII. EEI Index Market Capitalization (at Period End)

U.S. Shareholder-Owned Electric Utilities



Note: Change in EEI index market capitalization reflects the impact of buyout and spin-off activity in addition to stock market performance.

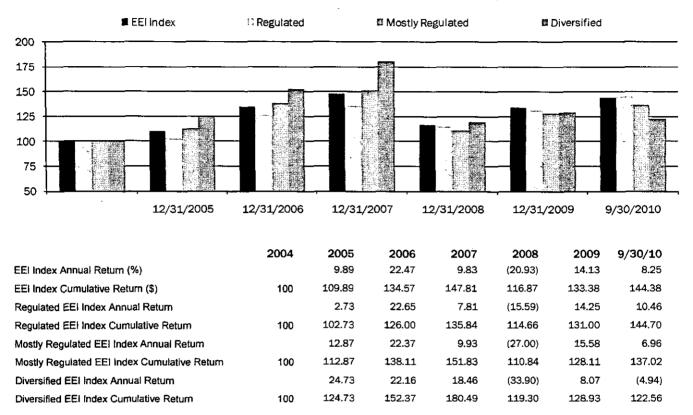
Source: EEI Finance Department and Wall Street Journal

	EEI Index Mark	et Cap (in	\$Billions)
Q1-01	319,484	Q1-06	422,899
Q2-01	317,546	Q2-06	432,848
Q3-01	291,035	Q3-06	464,281
Q4-01	300,200	Q4-06	503,858
Q1-02	317,668	Q1-07	525,088
Q2-02	292,238	Q2-07	515,565
Q3-02	238,331	Q3-07	514,946
Q4-02	249,553	Q4-07	514,486
Q1-03	240,598	Q1-08	456,711
Q2-03	289,454	Q2-08	482,024
Q3-03	288,073	Q3-08	404,472
Q4-03	314,324	Q4-08	361,921
Q1-04	329,601	Q1-09	316,070
Q2-04	323,193	Q2-09	343,844
Q3-04	342,460	Q3-09	363,185
Q4-04	380,305	Q4-09	389,672
Q1-05	395,663	Q1-10	377,281
Q2-05	425,989	Q2-10	360,044
Q3-05	454,727	Q3-10	402,014
Q4-05	428,825		

EEI Q3 2010 Financial Update

XIII. Comparative Category Total Annual Returns

U.S. Shareholder-Owned Electric Utilities, Value of \$100 invested at close on 12/31/2004



Calendar year returns shown, except where noted. Returns are unweighted averages of constituent company returns.

ing of concern about slowing U.S. economic growth and the impact of European sovereign debt loads on the stability of European banks, which drove stock prices down during May and June. Investors instead became more confident as the summer progressed about the U.S. economy's ability to avoid a dip back into recession, while European leaders pieced together a rescue plan that backstopped, at least for now, its most fragile economies and the banks that leant to them.

In such a strong quarter for the market, one might expect utilities to underperform, but continued declines during the third quarter in already low interest rates, the group's strong 4.5% dividend yield, and reasonably healthy prospects for rate base and earnings growth among regulated utilities helped the group keep pace with the major averages. Moreover, second quarter earnings were generally above expectation across the industry, buoyed by the recovery in demand and rate relief in recent rate cases.

The EEI Index likewise slightly outpaced the broad market for the first nine months of 2010, returning 5.6% versus the Dow Jones Industrials' 5.6%, the S&P 500's 3.9% and the Nasdaq Composite's gain of 4.4%.

XIV. EEI Index Top Ten Performers

For the 9-month period ending 9/30/10							
Company	Category	% Return					
Maine & Maritimes Corporation	R	29.5					
Integrys Energy Group, Inc.	MR	29.4					
Alliant Energy Corporation	R	24.4					
Black Hills Corporation	MR	21.5					
CMS Energy Corporation	R	1 8.7					
Wisconsin Energy Corporation	R	18.7					
NiSource Inc.	MR	18.1					
Northeast Utilities	R	17.9					
Pinnacle West Capital Corporation	Ŕ	17.6					
El Paso Electric Company	Ŕ	17.3					

Note: Return figures include capital gains and dividends. R = Regulated, MR = Mostly Regulated, D = Diversified Source: EEI Finance Department

EEI Q3 2010 Financial Update

Regulated Group's Strength Continues

The Regulated group of companies continued to outperform competitive power generators during the quarter, extending for the fifth consecutive quarter a trend that began in Q3 2009. As shown in Table VIII, EEI's Regulated group (80% of assets are regulated) returned 12.0% during Q3 while the Diversified group (less than 50% of assets are regulated) returned 5.1%. The Mostly Regulated group (50% to 80% of assets are regulated), a mix of companies that balance regulated and competitive operations to varying degrees, returned 13.7%. However, due to the migration of company strategies toward traditional regulated operations in recent years, the Diversified group is down to only four publicly traded companies from ten in 2004, while the Mostly Regulated group has decreased from 26 companies to 20. A more telling comparison comes against independent power producers, which are not included in the EEI Index and which generally saw negative returns during the quarter as natural gas prices eroded further, remaining at multi-year lows.

For the first nine months of 2010, the Regulated group's dominance is clear in the data, with a total return of 10.5% versus 7.0% for the Mostly Regulated group and a negative 4.9% return for the Diversified group. And as shown in Table XIV, seven out of the EEI Index's top ten

gainers for the first nine months of 2010 are members of the Regulated group, while the other three are in the Mostly Regulated group.

Natural Gas Prices Remain Depressed

The most significant trend in terms of overall macroeconomic fundamentals impacting the industry during 2010 continues to be the ongoing softness in natural gas spot and futures prices. Natural gas-fired generators are typically the marginal price setters in many competitive power markets across the country and natural gas prices, therefore, exert a strong influence on competitive power prices.

As shown in Chart VI, spot gas prices drifted further downward in Q3, falling under \$4/mm BTU by September 30 from \$4.50/mm BTU in early July. Chart VII shows the marked decline in futures prices during Q3 and over the past two years, which has resulted in analysts ratcheting down the longer-term outlook for competitive power pricing and related earnings estimates for competitive power producers, contributing to the group's share price weakness.

Domestic natural gas supply has been boosted by production from low-cost shale reserves, creating a supply glut. As a result, analysts have become increasingly bearish about the prospects for natural gas prices and long-term competitive power prices, even in a sustainable economic rebound.

XV. Share Ownership by Investor Category (% of total) U.S. Shareholder-Owned Electric Utilities

Institutional Retail Insider 2...

Retail Insider 2...

Retail Insider 2...

Insider 2...

Retail Insider 2...

Retail Insider 2...

In

	Sep-02	Dec-02	Mar-03	Jun-03	Sep-03	Dec-03	Mar-04	Jun-04	Sep-04	Dec-04	Mar-05	Jun-05	Sep-05	Dec-05	Mar-06	Jun-06
Institutional	47.2	46.6	48.6	49.6	50	51.5	51.4	53.1	53.5	55.6	54.9	53.3	56.1	55.9	55.6	60.2
Insider	1.5	1.5	1.6	1.6	1.6	1.6	1.7	1.7	1.7	1.7	1.8	1.8	1.8	1.8	1.8	1.8
Retail	51.3	51.9	49.7	48.8	48.4	46.9	47.1	45.4	45.1	43.0	43.3	44.9	42.2	42.3	42.7	38.0
Total	100.0	100.0	100.0	100.0	100.0	100.0	100.0	100.0	100.0	100.0	100.0	100.0	100.0	100.0	100.0	100.0
	Sep-06	Dec-06	Mar-07	Jun-07	Sep-07	Dec-07	Mar-08	Jun-08	Sep-08	Dec-09	Mar-09	Jun-09	Sep-09	Dec-09	Mar-10	Jun-10
Institutional	Sep-06 61.8	Dec-06 61.7	Mat-07 63.4	Jun-07 66.9	Sep-07 65.7	Dec-07 66.7	Mar-08 66.4	Jun-08 66.7	Sep-08 64.0	Dec-09 61.8	Mar-09 61.9	Jun-09 63.0	Sep-09 65.4	Dec-09 65.7	Mar-10 64.7	Jun-10 64.8
Institutional Insider	,		,													
	61.8	61.7	63.4	66.9	65.7	66.7	66.4	66.7	64.0	61.8	61.9	63.0	65.4	65.7	64.7	64.8

Source: SNL Financial and EEI Finance Department. Note: Institutional figures represent end-of-quarter, unweighted average of the 58 publicly traded EEI Index companies.

Power Demand Boosted by Hot Summer

After declining nearly 4% on an annual basis in 2009, nationwide electricity output has rebounded this year, rising 4.5% during the first nine months of 2010. Helped by a generally hot summer across the country (cooling degree days, a measure of air conditioning usage, were 22% higher than the historical average), power demand jumped 6.9% in Q3 and hit record levels in some cities, which likely contributed to the industry's share price strength. Nevertheless, the long term outlook for power demand remains uncertain, dependent not only on the strength of economic growth, which has slowed as 2010 has progressed, but on the impact that energy efficiency, smart grid and demand response technologies, along with general conservation measures, will have on power usage.

Utility Dividends Offer Relief from Low Interest Rates

Interest rates continue to be a wildcard for the industry and its investors, most directly impacting regulated utility shares, which often appeal to income-oriented investors as a bond substitute with dividend growth potential. Widespread predictions by economists in recent years that interest rates will rise have continually been confounded by declining rates, and this trend continued during the third quarter.

As shown in Table V, the 10-year Treasury yield fell from 3.0% at the start of the quarter to 2.5% by quarter-end. With bond yields low, the strong dividends offered by many utilities are no doubt one important source of support for utility stocks. At September 30, the average dividend yield for the EEI Index's 63 publicly traded utilities stood at 4.5%, about two full percentage points higher than the 10-year Treasury yield, representing the widest gap in 20 years. The gap is likely exaggerated by the government bond's status as a risk-free haven in a time of global macro uncertainty and market anticipation of additional Federal Reserve buying designed to hold down risk-free rates and force capital to flow to corporate investments, but its magnitude clearly supports the sector's investment appeal.

Industry Prospects Appear to Be Sound

Many regulated utilities are engaged in capital spending programs that should help drive solid 6% to 8% earnings growth over the next several years, which analysts point to as an ongoing source of attraction for investors in addition to the sector's dividends. Moreover, recent EPA moves to limit coal plant emissions through the Clean Air Transport Rule (CATR) — which will target SOx and NOx emission — and a Maximum Achievable Control Technology (MACT) rule for mercury will conceivably force the retirement of 50 to 60 gigawatts of older, inefficient coal plants

within the next five to ten years, according to many Wall Street analysts who follow the industry. This represents a sizeable slice of a total coal fleet that totals approximately 340 gigawatts.

Replacing this capacity and upgrading other coal plants with emissions control technology offers the potential for extended strong rate base growth at regulated utilities. However, as is always the case in this most political of industries, maintaining healthy regulatory relationships will be a key to achieving reasonable returns for investors. The sharp decline in natural gas prices in recent years has helped to moderate the rise in end-user rates required to finance the industry's elevated capital spending. While most analysts now predict that natural gas prices will remain low over the next few years, any significant uptrend has the potential to boost the fuel cost component of rates and renew the more confrontational regulatory politics as seen in some jurisdictions several years ago, when power prices were forced upward by surging natural gas prices.

However, utilities have important political strengths as well. Their capital investment programs are a source of high -quality jobs and they are often among the largest employers in a given state. In a weak economy burdened by chronically high unemployment and considerable nervousness about job stability — even among those who are employed — regulators, utility managements, company employees and local communities all agree that financially healthy utilities and the good jobs they offer serve everyone's best interest. Nevertheless, the judicious management of regulatory relationships will likely be among the most important factors in achieving success for shareholders and all stakeholders in the years ahead.

By late in the third quarter, most industry analysts were commenting that utility price earnings multiples had returned to near their average levels and that the undervaluation evident earlier in the year had largely closed. However, with interest rates as low as they are and the risk of a return to broad economic weakness still very much in play, there was a general sense of confidence that the sector's capital investment growth potential and strong dividend yields offer a floor of support for its stock prices. There were even some suggestions that the bear market in competitive power may be nearing a bottom, and that investors willing to wait for gains might take advantage of today's depressed stocks, with an eye to anticipating a lift in shares as the stock market begins in 2011 to discount a tightening in power markets driven by coal plant retirements. But such advice also came with the usual admonition that being early into an investment theme often comes hand-in-hand with a painfully long waiting period.



Moody's Investors Service

Credit Opinion: Kansas City Power & Light Company

Global Credit Research - 17 Mar 2010

Kansas City, Missouri, United States

Ratings

Category	Moody's Rating
Outlook	Stable
Issuer Rating	Baa2
First Mortgage Bonds	A3
Senior Secured Shelf	(P)A3
Senior Unsecured	Baa2
Commercial Paper	P-2
Parent: Great Plains Energy Incorporated	
Outlook	Stable
Senior Unsecured	Baa3
Subordinate	Ba1
Preferred Stock	Ba2

Contacts

Analyst	Phone
James O'Shaughnessy/New York	212.553.1607
William L. Hess/New York	212.553.3837

Key Indicators

[1]Kansas City Power & Light Company (The)

	2007	2008	2009	3-Yr AVG
(CFO Pre-W/C + Interest) / Interest Expense	5.2 x	3.2 x	3.5 x	4.0 x
(CFO Pre-W/C) / Debt	24.9%	12.1%	14.6%	17.2%
(CFO Pre-W/C - Dividends) / Debt	16.4%	5.9%	11.8%	11.4%
Debt / Capitalization	43.9%	51.3%	50.8%	48.7%
Common Dividends / Net Income	89.3%	115.0%	55.9%	86.7%
Net Income / Avg Equity	10.6%	8.1%	7.3%	8.6%

^[1] All ratios calculated in accordance with the Regulated Electric and Gas Utilities Rating Methodology using Moody's standard adjustments

Note: For definitions of Moody's most common ratio terms please see the accompanying <u>User's Guide</u>.

Opinion

Rating Drivers

- Mid-size regulated utility operating company with historically good cash flows

- Good asset mix with low-cost coal and nuclear fleet
- Construction and regulatory risks have delayed meaningful improvement in credit profile
- Reliance by parent holding company for upstream dividends to service its debt and pay common dividends

Recent Events

On March 12, 2010 Moody's downgraded the senior unsecured rating of Kansas City Power and Light (KCPL) one notch to Baa2 from Baa1, and affirmed KCPL's A3 senior secured rating, and short-term commercial paper rating at Prime-2. At the same time Moody's affirmed KCPL's parent, Great Plains Energy Incorporated (Great Plains) at Baa3 senior unsecured, and its operating subsidiary, KCPL Greater Missouri Operations (GMO) at Baa3 senior unsecured. The rating outlooks at Great Plains, KCPL, and GMO were all changed to stable from negative.

The downgrade of KCPL was reflective of our opinion that the operating company's credit metrics were weak for the rating category and that the unsecured rating would be better positioned at the Baa2 category given the still significant construction and regulatory goals the company is targeting.

Corporate Profile

Headquartered in Kansas City, Missouri, Kansas City Power and Light Company is an integrated regulated electric utility operating company serving customers in western Missouri and eastern Kansas. KCPL is also the primary operating subsidiary of Missouri based, Great Plains Energy Incorporated. Great Plains is a utility holding company operating through its two major subsidiaries, KCPL and KCPL GMO. Together, the two operating companies serve approximately 820,000 customers in Kansas and Missouri. KCPL has historically been viewed as the primary provider of cash flow for Great Plains but following the July 2008 acquisition of Aquila's Missouri based electric utility operations (renamed GMO) we believe the approximately 20% of consolidated cash flows are now derived from GMO.

On a stand-alone basis KCPL is considered a mid-size utility company with more than 4,000 MW's of controlled generating capacity. KCPL also has access to nuclear power with its 47% interest (545MW) in the Wolf Creek nuclear facility. Including the GMO operations the Great Plains system has a very favorable cost profile with its high level of electricity production sourced from coal fired and nuclear "baseload" generating assets. Together, coal and nuclear power accounted for 97% of KCPL's energy supply in 2009.

Rating Rationale

KCPL's Baa2 senior unsecured rating is based on its historical ability to achieve good levels of cash flow from its regulated utility operations in Missouri and Kansas. However, the company has and continues to face challenges including weakness in credit metrics, a need to maintain generating fleet operational efficiency, the achievement of wholesale power sales targets, and managing the stress that increased environmental expenditures and the large capital expansion program at latan 1 & 2 have placed on the company's balance sheet. The combined pressures of these challenges were primary drivers of the March 2010 downgrade of KCPL's unsecured rating. The notching of KCPL's A3 senior secured rating is consistent with Moody's implementation of a widening of the notching between most senior secured debt ratings and the senior unsecured debt ratings or Issuer Ratings of investment grade regulated utilities to two notches from one previously.

The historical reliance that KCPL's parent has placed on the company as a source of dividends has also been a rating consideration. This may be offset somewhat with the acquisition of GMO and the 2009 dividend cut but we note that on a stand-alone basis GMO continues to exhibit a more leveraged capital structure than KCPL which continues to be a consideration in our ratings. We note Great Plains provides a downstream guarantee of the unsecured debt at GMO.

DETAILED RATING CONSIDERATIONS

CREDIT METRICS MAY HAVE TURNED THE CORNER BUT REMAIN WEAK FOR RATING CATEGORY

KCPL's operating results in 2009 were challenged by weakness in the Missouri economy as well as atypically cool summer weather. Although there was modest improvement in credit metrics during the year we believe the credit profile of KCPL looking prospectively is more reflective of the Baa2 rating category given the challenges the company has faced in executing its two latan construction programs. The key issues ahead of the company, in our view, are related; successfully transition of latan 2 to rate base, and demonstrate continued improvement in its credit metrics.

At year-end 2009, Great Plains reported \$1.5 billion of construction work in progress on its balance sheet (18% of the company's total assets). A large component of that is attributable to KCPL, and principally related to the construction of latan 2, an 850MW supercritical coal plant nearing completion in Weston, Missouri (KCPL owns 55% of the project