CONFIDENTIAL INFORMATION

File No. ET-2018-0132

Ameren Missouri Charge Ahead Quarterly Report

Electric Vehicle Charging – Corridors and Local Charging Incentive Program

Report for June 2023

This report comprises the tenth quarterly report on the subject case and topics. The report includes this narrative document as well as two associated Excel spreadsheet files, and table of EV registration data. Ameren Missouri has combined the Corridors and Local Charging Incentive Program reports since the subject matter is related and for ease of production and review by interested stakeholders.

Corridor Charging Program (background)

Ameren Missouri pursued a competitive bid "reverse auction" approach to procuring one or more vendors to work with Ameren Missouri business customers to set up the corridor charging per the approved program tariff. The pricing component requested how much incentive from Ameren Missouri would be needed to accomplish the proposed projects to set up the specified charging in designated communities throughout the Ameren Missouri territory. In-person interviews were held with the two top proposals. After interviews, LilyPad EV was unanimously confirmed as the best choice for the Charge Ahead Corridors project. LilyPad EV, along with partners ChargePoint and Sachs Electric have been working with customers in the designated communities outlined in the case. A total of 11 companies and/or partnerships were solicited for 2020 and the \$4 million incentive budget accommodated three more sites (Eureka, Ironton, and Sikeston) in 2021, which resulted in a total of 14 corridor locations. Note that the tariff allowed for 8-15 sites.

Ameren Missouri's assessment that incentives of up to \$360,000 per site may be necessary was relatively accurate. While the costs for each site will vary based on unique site conditions and line extension requirements, the rough average is about \$290,000 per site. LilyPad EV, in their bid, provided an estimate per site that was based on certain reasonable assumptions. As the design for each site is finalized with the business customer and the line extension costs are determined in detail, a final cost for each site is developed.

Each site has the same configuration of charging equipment. Two ChargePoint CPE-250s, each having the capability to provide up to 62.5kW of power and that paired can provide up to 125kW, and two CP-4001 Level 2 chargers providing 6.6kW each. Any modern EV can charge at these stations.

Education and Outreach

We continue to raise awareness of the Corridor Charging Program with education and outreach efforts. To-date, our marketing activities have included the following efforts:


- Earned media (TV news, print publications, radio interviews) and social media (Twitter, Facebook, etc.)
- Outreach to municipalities, business and professional associations through newsletters and speaking opportunities
- Outreach through Key and Regional Account Executives
- Developed a Corridor Charging Program brochure provided with the third quarterly report in December 2020 and available at the Ameren Missouri EV Website page. This is updated as Ameren Missouri developments are completed as well as those occurring through the MDNR VW Trust process: https://www.ameren.com/missouri/residential/electric-vehicles/resources

Costs

The table below contains basic project information, including site status and costs. Program costs have been ontarget with assumptions made in development of the program. The cost for the 14 sites developed through the Charge Ahead – Corridor program is \$3,656,063 which is under the \$4,000,000 budget allocated for this program. The 14th site in Eureka represents the most recent site.

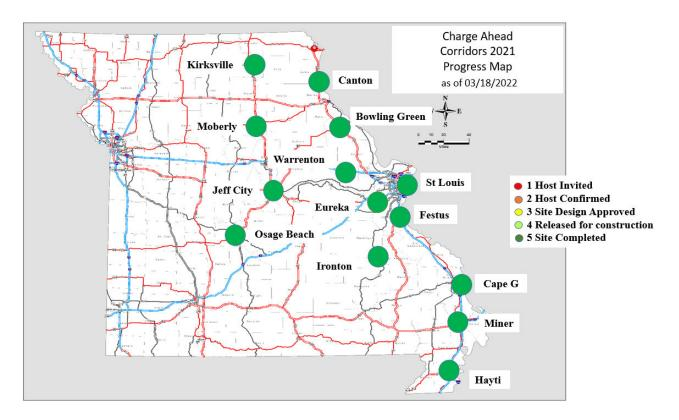
Charge Ahead Corridors - Sites Status and Costs Table

(CONFIDENTIAL)



p


Charge Ahead Corridors – Progress Map



The charts below show the **revenue**, **energy**, **and number of sessions** by month for the following locations:

(Confidential)

**




More usage reporting will be developed for the additional sites in subsequent quarterly reports. Note the Revenue is in dollars and Total Energy is in kWH.

(Confidential) Revenue Chart




(Confidential) Energy Chart **







(Confidential) Direct Revenues from Corridor Sites



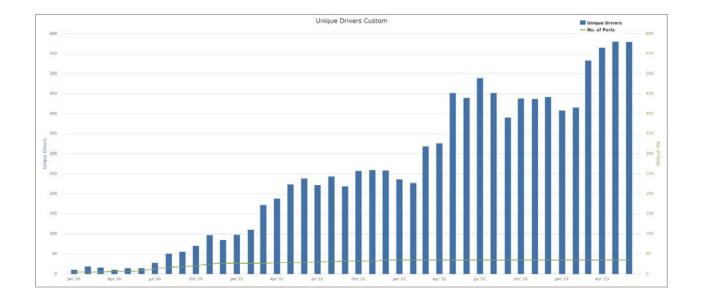
Uptime: Percentage of time that ports were capable of dispensing power. We're currently reviewing Uptime percentage calculations with ChargePoint.

The charts below represent the ChargePoint recorded "Uptime" for Q1 2023 for the following corridor sites:

Confidential

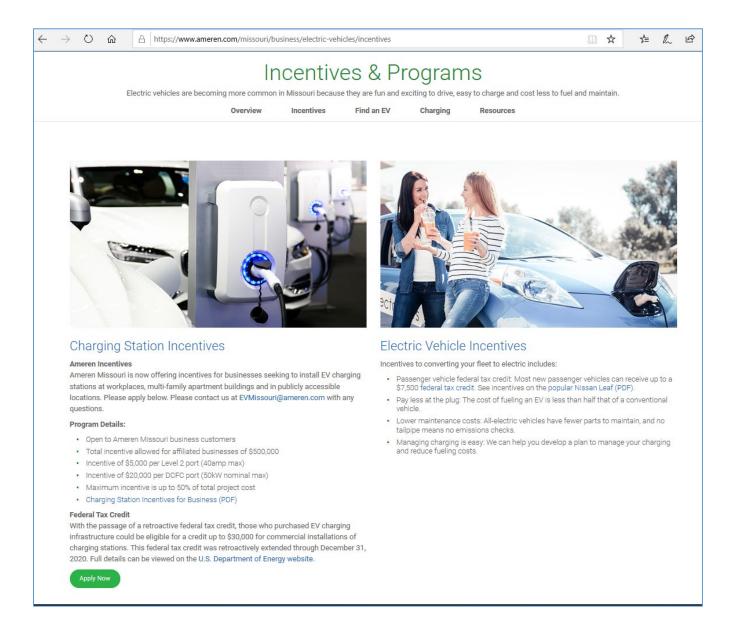


This chart represents the number of Unique Drivers during Q1 2023 for the corridor sites listed above:



Local Charging Incentive Program

The Ameren Missouri Local Charging Station Incentives Program opened on January 13, 2020, and business customers can apply through the program application portal linked to the green "Apply Now" button on the Ameren Missouri EV business incentives Web page:



Thank you for your interest in this program.

To complete the application process, you will need to enter details regarding the following items:

Your Contact and Business Information

- Business Name
- · Address, Phone/Email
- · Ameren Missouri Electric account number
- Contact Name
- · Contact Address/Phone/Email
- W9
- . Payment preference (check or bill credit). Download the Payment Release Authorization Form if re-assigning incentive payment to the installer.

Contractor Information (if not self-install)

- Contractor Name
- Contractor Address
- Contact Name
- · Contact Address/Phone/Email

Project Information

- . Number of ports and charging rate of each
- Equipment Make
- Equipment Model
- · Site Plan including electrical diagram and pictures
- · Electrical supply details-panel has sufficient capacity/is capacity review needed/additional service on site requested

Estimated Costs

- · Equipment (charger, pedestals, cord management etc.)
- Labor
- · Site Preparation (trenching/boring, conduit/wiring, concrete/asphalt)
- Battery Storage

Note: Ameren Missouri must pre-approve project prior to construction

Are you ready to begin your application?

Begin Application

Administrative, Marketing and Education Costs

The administrative costs associated with the Local Charging Incentive Program include development of the application portal and workflow management system developed by Applied Energy Group (AEG). The education costs include the Auto Show and Watt Time Pilot program. We partnered with Reach Strategies to implement a marketing plan to educate customers and bring awareness to the Local Charging Incentive Program. The cost to-date through May 2023 for total administrative, marketing, and educational costs is approximately \$674,372 and includes the following:

- AEG administrative costs \$255,440
- Reach Strategies marketing costs \$396,606
- Contractor Support Role for Portal Management \$11,340
- Watt Time Pilot \$10,986

Education and Outreach Activities

We're actively raising awareness of the Local Charging Incentive Program with education and outreach efforts. Our marketing efforts have included the following activities:

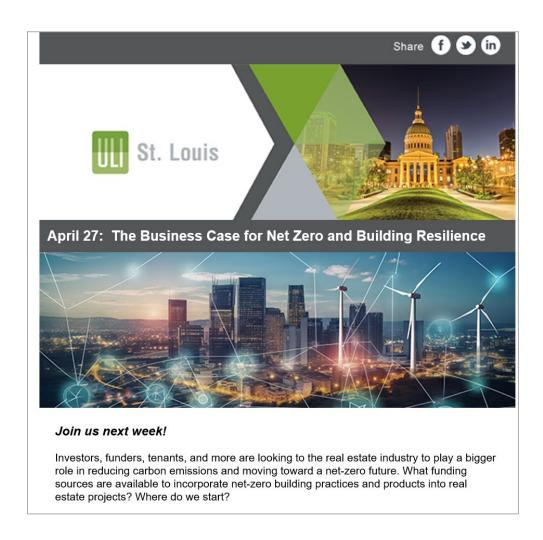
- In Person B2B Events (STL Bus Expo, Infrastructure Expo, Apartment Assoc Events)
- In Person Community Events (Earth Day, Arts Festival)
- Virtual Community Events EV 101: An Introduction to Electric Vehicles
- Virtual Community Events EV 201: Finding the EV for You
- Virtual Charge Ahead Training webinars
- Electric Vehicle Partners (EVP) Network monthly training sessions offered to EVPs
- Outreach to municipalities, business, and professional associations
- Outreach through Key and Regional Account executives
- Direct email and social media marketing to large and mid-size business customers
- Traditional and earned media (TV, print publications, radio) and social media (Twitter, Facebook, etc.)

Urban Land Institute (ULI) Event "The Business Case for Net Zero and Building Resilience"- April 27, 2023

Participated in a panel discussion to discuss the benefits of installing EV charging stations at commercial locations and also discussed the program details for the EV Charging Incentive Program.

ULI St. Louis brings together real estate professionals, civic leaders, and the St. Louis community for educational programs and initiatives impacting the community. ULI provides a platform for everyone to share, learn and connect. The mission of ULI is to shape the future of the built environment for transformative impact in communities worldwide.

Overall, there was great engagement from the attendees on the EV Charging Incentive Program.



Charge Ahead Webinars (monthly)

We continue to offer virtual webinars monthly to business customers. The webinar focuses on program details for the EV Charging Incentive Program and how to apply. During the webinar, we also share success stories from customers who have installed EV charging at their business. The May 9, 2023 virtual charge ahead event resulted in fantastic results with 37 registrants and 24 attendees.



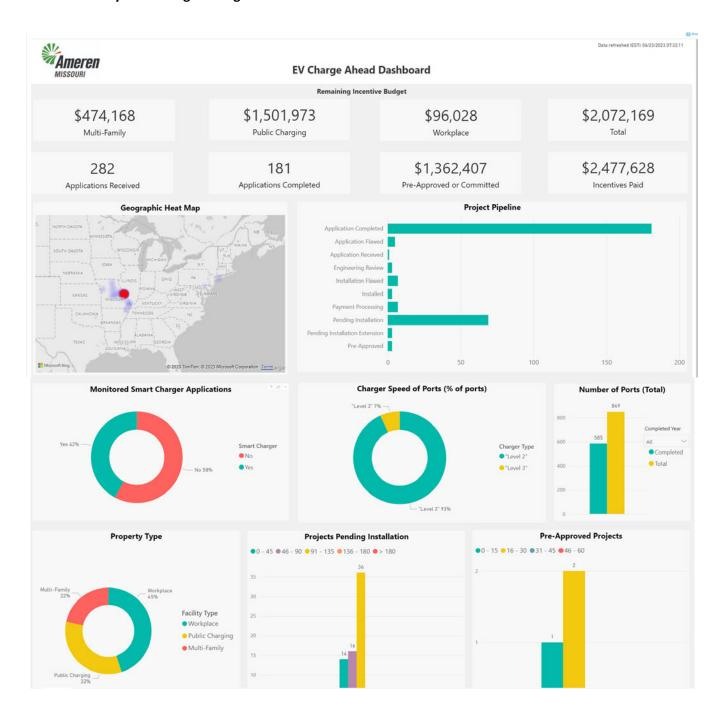
Museum Saves \$19,487 With EV Charging Incentive

The Missouri History Museum installed EV charging stations not just to make charging convenient for visitors, but also to demonstrate a tangible extension of its commitment to community leadership and sustainability. Working with an Ameren Missouri Electric Vehicle Partner for installation and assistance with the incentive process, the Museum saved half of the \$38,975 cost with incentives. Join our free one-hour webinar to discover how you can take advantage of savings and be ready for EVs.

-- (Sign Up

Charge Ahead – Local Incentives Dashboard Statistics Snapshot 6-23-2023

We're currently confirming funding amounts in the dashboard below.




Smart Chargers

For each of the completed projects listed below, the customers identified their charging equipment as a "smart charger" and agreed to monitor their energy usage. Ameren Missouri EV Team is working closely with the customers and charging manufacturers to obtain charger utilization details.

Confidential





Estimated Direct Revenue and Load from Local Charging Stations (see workbook for calculations)

The below data represents cumulative numbers for the estimated direct revenue and load for chargers that are not separately metered. Based on the 585 installed charging ports (191 projects) through 5-31-23, Ameren Missouri estimates a total annual direct load/revenue of \$452,750 to \$580,374 and a total annual direct energy consumed of approximately 6,530,293 kWh. Please refer to included work papers for information by location. Please note that the variability relates to an estimate of billing demand. The high end of the range assumes that, for all customers on rates which include a demand charge, the charging demand coincided with customer billing demand in all months. The low end of the range assumes that the charging demand never coincided with the customer billing demand in any month.

Estimated Indirect Revenue and Load (see workbook for calculations)

Estimated indirect revenue and load (based on EV registrations and Ameren Missouri assumptions) as shown in the work papers. Ameren Missouri receives a snapshot of Missouri registrations from IHS MarkIT on a quarterly basis, approximately seven weeks after the end of the calendar quarter. This report includes baseline and current data through Q1-2023 that reflects numbers for Ameren Missouri territory. See Power BI visual depiction shown at end of this report.

Attachment, "AMO Charge Ahead – Revenue Workbook 5-31-23," to this report, contains the EV counts by county and type of EV. Note these counts have been proportioned for the percentage of households served by Ameren Missouri in each county.

Ameren Missouri estimates indirect energy load of 62,033,030 kWh and indirect revenue in a range of \$5,211,594 to \$5,518,653. The variability in revenue range relates to a variable estimate of where charging is occurring (Multifamily, Workplace, or Public).

EV Registration Data as Power BI Visuals (includes snapshot as of Q1 2023)

