Exhibit No. _____ Issues: Business Model; Need; Economic Feasibility and Public Interest; Financial Viability; Conditions Witness: David Berry Type: Surrebuttal Testimony Sponsoring Party: Grain Belt Express Clean Line LLC Case No.: EA-2016-0358 Date of Testimony: February 21, 2017

MISSOURI PUBLIC SERVICE COMMISSION

CASE NO. EA-2016- 0358

SURREBUTTAL TESTIMONY OF

DAVID A. BERRY

ON BEHALF OF

GRAIN BELT EXPRESS CLEAN LINE LLC

February 21, 2017

NP

TABLE OF CONTENTS

I.	Introduction and Summary 1		
II.	Economic Feasibility		
	a.	Cost to Missouri Ratepayers	2
	b.	Levelized Cost Analysis	4
	c.	Transmission Upgrade Costs	
	d.	Other Issues	
III.	Nee	ed and Public Interest	
IV.	Fin	ancial Viability	
V.	Cor	nditions	39

1

I. **Introduction and Summary**

2 Q. Please state your name, present position and business address.

3 A. My name is David Berry. My business address is 1001 McKinney Street, Suite 700, 4 Houston, Texas 77002.

5

By whom are you employed and in what capacity? **Q**.

6 I am Chief Financial Officer and Executive Vice President for Clean Line Energy A. 7 Partners LLC ("Clean Line"). Clean Line is the ultimate parent company of Grain Belt 8 Express Clean Line LLC ("Grain Belt Express" or "Company"), the Applicant in this proceeding. Q.Have you previously submitted testimony and exhibits in this 9 proceeding? 10

11 Yes, I have previously submitted direct testimony, dated August 30, 2016, along with A. 12 accompanying schedules DAB-1 through DAB-8 in support of the Company's request for 13 a Certificate of Convenience and Necessity ("CCN") to construct, own, and operate the 14 Grain Belt Express Project ("Project") in the state of Missouri.

15

What is the purpose of your surrebuttal testimony? **O**.

I am responding to issues raised in the rebuttal testimony of other parties in this 16 A. 17 proceeding, including witnesses representing Commission Staff, the Missouri 18 Landowners Alliance ("MLA") and Show Me Concerned Landowners ("Show Me"). I 19 respond to issues concerning the economic feasibility of the Project (Section II), the need 20 for the Project and public interest considerations (Section III), the financial viability of 21 the Project (Section IV) and proposed conditions on the Company's CCN (Section V).

Please briefly summarize your testimony. 22 **Q**.

23 A. The main conclusions of my testimony are:

1 2 3 4	•	Staff's concerns that Grain Belt Express could recover costs from Missouri ratepayers are unfounded because Grain Belt Express has specifically proposed that the Commission must authorize such cost recovery. (Section II.a)
5	•	Show Me witness Glen Justis' own financial analysis indicates that the Project
6	·	and the connected wind generation are less expensive than other energy resources,
7		including combined cycle gas generation; his attempt to impose a "dependable
8		capacity" penalty on wind energy runs into a calculation error; when this error
9		and other flaws in Mr. Justis' model are corrected, the Project remains the lowest-
10		cost alternative studied. (Section II.b)
11		
12	•	Staff's concerns about transmission upgrade costs are overstated because Grain
13		Belt Express already has a reasonable basis for estimating transmission upgrade
14		costs; the Company has included this estimate in its financial models; and even a
15		large increase in transmission upgrade costs does not render the Project
16		uneconomic (Section II.c)
17		
18	•	The possibility of buying renewable energy credits ("RECs") does not eliminate
19		the need for the Project, because the generation of RECs requires wind farms to
20		obtain the necessary transmission which is otherwise unavailable without the
21 22		Project, and because buying RECs, unlike buying energy and RECs, does not
22		reduce fuel cost or increase generation portfolio diversity. (Section III)
23 24	•	Grain Belt Express accepts Staff's recommended financing conditions which
24 25	·	assures Grain Belt Express has the financing to complete the Project before
25 26		facilities are installed on easements in Missouri. (Section V)
20 27		
28	•	Grain Belt Express accepts the large majority of the other conditions proposed by
29		Staff, with some modifications as to their wording and timing of compliance
30		which will allow the Project to proceed. (Section V)
31		
22	пр	eenemie Eessibilite
32	II. <u>E</u>	<u>conomic Feasibility</u>
33	a. <u>Cost t</u>	to Missouri Ratepayers
34	Q. Grain	n Belt Express has asserted that Missouri ratepayers in general will not pay for
35	the co	osts of the Project. Witness Sarah Kliethermes states that "Staff does not agree

with Grain Belt's assumptions that underlie this conclusion." (Staff Rebuttal Report, p. 30) What is your response?

Ms. Kliethermes is not clear about which "assumptions" she does not accept. However, 3 A. 4 given her statement on page 31 of the Staff Rebuttal Report, her opinion appears to be 5 tied to the Company's position that it would not seek to cost allocate any costs of the Project to ratepayers via an RTO cost allocation process without the approval of the 6 7 Commission. She implies that Grain Belt Express may not meet the "Economic 8 Feasibility" factor of the Tartan Criteria because Missouri ratepayers may end up paying 9 for a portion of the costs of the Project if the Commission agrees. However. her 10 implication is incorrect.

Q. Why can the Commission be confident that Grain Belt Express will pay for the Project through participant funding, rather than recovering costs from Missouri ratepayers?

A. As Grain Belt Express has recommended, the Commission can impose a condition on the
Company's CCN which would prevent Grain Belt Express from "cost-allocating" the
Project to Missouri ratepayers without a future Commission authorization. Grain Belt
Express has agreed to similar conditions in its approvals from the Kansas Corporation
Commission, Illinois Commerce Commission and the Indiana Utility Regulatory
Authority.¹ I believe it is safe to assume that a state commission would not approve such
a cost allocation proposal unless it found it to be in the public interest. Similarly, Grain

¹ Kansas Corporation Commission Order Approving Stipulation and Agreement in Docket No. 11-GBEE-624-COC (December 7, 2011), p. 10; Indiana Regulatory Authority Order in Cause 44264 (May 22, 2013), p. 22-23; Illinois Commerce Commission Order in Docket 15-0277 (November 12, 2015), p. 147.

1

2

Belt Express' rate authority from the Federal Energy Regulatory Commission is premised on the fact that "Grain Belt Express is assuming full financial risk for the project."²

Q. On page 31 of Staff's Rebuttal Report, Ms. Kliethermes calls attention to the fact
 that Grain Belt Express could return to ask the Commission for authorization to
 cost allocate the Project at a later date. Does this possibility invalidate Grain Belt
 Express' commitment?

7 A. No. The Company's request for a CCN is based on the economic feasibility of its 8 participant-funded business plan. Grain Belt Express is not pursuing cost allocation of the 9 Project, has no plans to cost allocate the Project, and does not believe any mechanism to 10 cost allocate the Project exists today. In determining if Grain Belt Express' application 11 meets the Tartan Criteria, the Commission should focus on the substantial evidence that 12 clearly supports the economic feasibility of the participant-funded model, the low cost of 13 western Kansas wind energy, and the demand for such renewable energy in Missouri and 14 load centers farther to the east. If Grain Belt Express wishes to pursue cost allocation in 15 the future, it would need to return to the Commission and justify the proposal, including, if the Commission deems appropriate, compliance with the "economic feasibility" test of 16 17 the Tartan Criteria. If the Commission finds that the Company has not adequately 18 supported its proposal, it can deny the request.

19

20 b. <u>Levelized Cost Analysis</u>

21 Q. Have you reviewed the rebuttal testimony of Show-Me witness Paul Glenden Justis, Jr.?

² Federal Energy Regulatory Commission Order in Docket ER14-409-000 (May 8, 2014), p. 6.

A. Yes, I have reviewed his testimony in detail, along with the supporting workpapers and
 calculations. In his testimony, Mr. Justis performs a Levelized Cost of Energy (LCOE)
 analysis similar to the one I performed for my direct testimony. Mr. Justis produces two
 sets of results, the first using his own LCOE analysis and the second using my original
 LCOE model with modified inputs.

Q. Do Mr. Justis' modeling results dispute your finding that Kansas wind power delivered by Grain Belt Express is the least expensive form of renewable generation to serve Missouri load?

9 No. His results actually support my findings that Kansas wind power delivered via Grain A. 10 Belt Express is the lowest-cost wind resource compared to both Missouri and Iowa wind 11 resources. Figure 4 on page 14 of Mr. Justis' rebuttal testimony shows the LCOE of 12 alternatives from three models: my original model, Mr. Justis' own model, and my 13 original model with input assumptions changed by Mr. Justis. In all three models, Kansas 14 wind power delivered via Grain Belt Express is the lowest-cost wind resource. Though 15 Mr. Justis claims that an AC line would be more cost-effective than an HVDC line to bring power to Missouri, his own analysis indicates otherwise. His analysis finds that the 16 17 Project bringing wind power from western Kansas is more cost-effective than AC 18 transmission lines bringing wind power from Iowa or Missouri.

19 Q. Mr. Justis claims, however, that a new, combined cycle generator would be less
 20 expensive than the Project's delivered energy. Do you agree with his conclusion?

A. No, I do not. In the remainder of this section of my Surrebuttal Testimony, I provide the
 details supporting my conclusion that, when corrected for errors, Mr. Justis' model
 results support the LCOE conclusions stated in my Direct Testimony.

Q. When Mr. Justis claims that a combined cycle gas generator is a more cost-effective
 generation resource than the Project's delivered energy, what does he mean?

A. Mr. Justis does not analyze the cost-effectiveness of the Project's delivered energy in its own right. He adds a penalty to the cost of the Project's delivered energy, as well as to other energy resources. That penalty adds the cost of new, simple-cycle gas generators to "back up" the energy resource studied. Adding the cost of simple cycle gas generation makes all energy resources appear more expensive, but it particularly affects wind generation.

9 Q. What is the amount of the capacity penalty Mr. Justis applies to the Project's
10 delivered wind energy?

A. Mr. Justis assumes that for every 100 megawatts ("MW") of Kansas wind generation
installed, approximately 81 MW of simple-cycle gas generation must also be installed. In
the case of the Project, which enables over 4,300 MW of new wind generation, Mr.
Justis' capacity penalty implies that the cost of over 3,460 MW of simple cycle gas
generation would somehow be assessed to wind generation delivered across the Project.
This is highly implausible.

17 Q. Do MISO or PJM actually assess a capacity penalty against wind generation?

A. No. Mr. Justis' cost of supplemental capacity is not an actual cost assessed by MISO or
PJM to wind farms or their power purchasers. MISO and PJM, where Grain Belt Express
will deliver power, balance variability and plan to meet peak demand on a system-wide
basis, taking into account all generation resources. They do not pair off variable and
dispatchable resources one by one. Together, MISO and PJM have added over 20,000

1		MW of wind generation resources from 2005 to 2015. ³ I am not aware that any utilities
2		or wind generation owners in MISO and PJM have installed even a single simple-cycle
3		gas generator as a dedicated "back-up" to wind generation.
4	Q.	What does Mr. Justis' analysis show when you compare the cost of energy of the
5		Project's delivered wind energy to a combined cycle generator without imposing the
6		capacity penalty?
7	A.	To answer this question, I used Mr. Justis' workpapers and re-ran his analysis without
8		making any other changes other than removing the capacity penalty. (There are some
9		other important changes that should be made to his analysis, which I will set aside for
10		now and return to later in this testimony). As depicted below, when wind energy
11		resources are not penalized with the cost of simple cycle gas generators, the Project's
12		delivered energy cost is the lowest of all alternatives, even changing nothing else in Mr.
13		Justis' model.

³ MISO Planning Year 2016-2017 Wind Capacity Credit report (available at <u>https://www.misoenergy.org/Library/Repository/Report/2016%20Wind%20Capacity%20Report.pdf</u>; last accessed on February 18, 2017)
2005 State of the Market Report for PJM and 2015 State of the Market Report for PJM (available at <u>http://www.monitoringanalytics.com/reports/PJM_State_of_the_Market/2015.shtml</u>; last accessed on February 18, 2017)

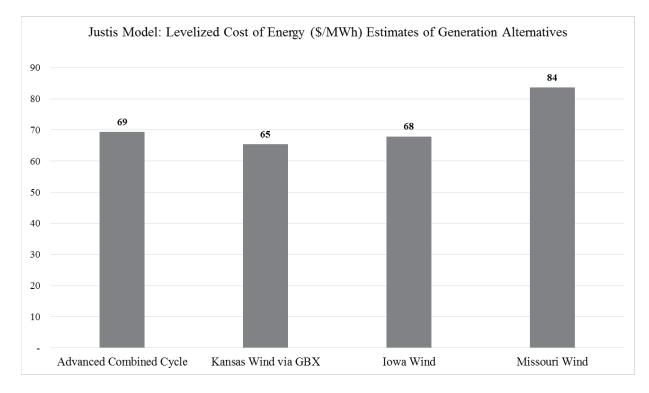
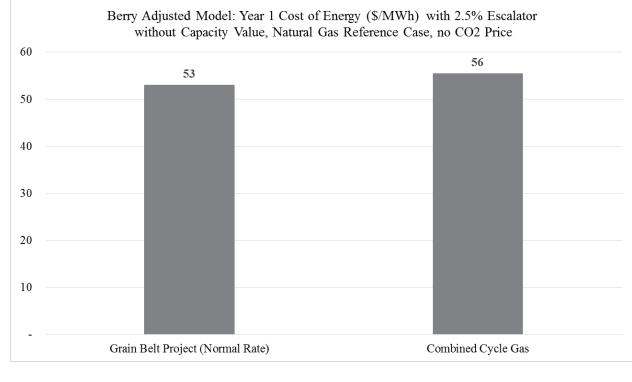
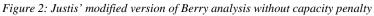




Figure 1: Justis LCOE analysis without capacity penalty





Q. Even if one were to accept Mr. Justis' method of penalizing wind energy, which I do
 not, would his analysis then prove that a combined cycle gas generator is a less
 expensive alternative than wind energy delivered by the Project?

- A. No. There are some important flaws in his analysis. These flaws fall into two categories.
 The first are calculation errors. These are calculations that I believe any reasonable
 person who is experienced with financial models would agree to be incorrect. The
 second category is input assumptions. Mr. Justis changes many assumptions from the
 model presented in my direct testimony. Some of the changes are not objectionable, but
 many are not reasonable, as I will discuss below.
- 10 Calculation errors

Q. Mr. Justis reruns your LCOE model while adding a capacity penalty. Does he do so correctly?

A. No. Mr. Justis claims that an LCOE analysis must include a capacity penalty for wind
generation so that it can be compared with thermal generation on an *equivalent basis*.
While I disagree for the reasons described above, even if one accepts Mr. Justis' position,
he does not apply the penalty correctly when he reruns my analysis.

17 Q. How does Mr. Justis apply the capacity penalty incorrectly?

A. He adds the cost of too many megawatts of simple cycle gas generation to the Grain Belt
Express alternative. As a result, the Grain Belt Express alternative actually has a 50%
higher dependable capacity value than the combined cycle gas generation alternative.
Comparing the cost of two alternatives to provide dependable capacity is meaningless
unless they provide an equivalent amount of dependable capacity.

23 Q. How do you know that Mr. Justis' application of his capacity penalty is incorrect?

A. In reviewing Mr. Justis' workpapers, he computes that Grain Belt Express' delivered
wind energy has an inherent capacity value of 58.5 MW, before any simple cycle gas
generation is added. He then adds the cost of 241.5 MW of supplemental capacity on top
of the inherent dependable capacity, so that the total dependable capacity of the Grain
Belt Express alternative is 300 MW. Mr. Justis then compares the Grain Belt Express to
a combined cycle gas plant alternative with a total dependable capacity of only 201 MW.

To confirm Mr. Justis' error, I also reviewed the similar capacity penalty applied by landowner witness Dr. Michael Proctor in Grain Belt Express' 2014 case before the Commission. Unlike Mr. Justis, Dr. Proctor applied a capacity penalty to the Kansas wind generation so that it had equivalent dependable capacity as the combined cycle gas generator.⁴ While I disagreed with other aspects of Dr. Proctor's analysis, his application of the capacity penalty is mathematically correct, while Mr. Justis' is not.

13 Q. What effect does Mr. Justis' calculation error have on his model results?

A. The error excessively penalizes the cost of the Project's delivered energy, with theconsequence that the model results are not valid.

16 Q. Does Mr. Justis make any other calculation errors?

A. Yes. Mr. Justis' own model has an error in how it calculates the cost for Kansas wind
generation to use the Grain Belt Express Project and the cost for other wind alternatives
to use new AC transmission lines. Mr. Justis first calculates an annual charge to build,
own and operate the Grain Belt Express Project. He then converts this annual charge to a
cost per megawatt-hour (MWh) of "delivered energy" after electric losses. But then Mr.
Justis applies the transmission cost per MWh of delivered energy to the total amount of

⁴ See Rebuttal Testimony of Show-Me witness Dr. Michael S. Proctor at page 16 in the 2014 Case, No. EA-2014-0207.

wind energy generated in western Kansas <u>before</u> electric losses, resulting in a
 transmission charge that is too high because it was applied to the wrong number of MWh.

3

Q. What are the impacts of these two calculation errors?

- A. Both errors make the combined cycle gas alternative appear more competitive than it
 should—by increasing the cost of the Grain Belt Express Project and other wind
 generation alternatives.
- 7 Input Assumptions

8 Q. Schedule PGJ-01 HC contains a table of changes Mr. Justis made to your LCOE

9

analysis. What is your response to these change?

10 A. Some of these changes are simply updating the Energy Information Administration 11 ("EIA") input assumptions with new data that were released after my direct testimony 12 was filed. I have no objection to these changes. However, Mr. Justis makes four main changes that are objectionable. First, Mr. Justis adds \$690 million (a 24% increase) to 13 14 the capital cost of the Grain Belt Express project, unreasonably relying on a report for 15 generic transmission line planning in the western United States. Second, Mr. Justis 16 assumes the Project's rate from Kansas-Missouri will be the same as the Kansas-PJM 17 rate, while Grain Belt Express has been clear that this is not the case. Third, Mr. Justis 18 uses a capital cost for wind energy generation which is significantly more expensive than 19 current values--and wind energy costs are likely to decline between now and when wind 20 farms connecting to the Project are constructed. Fourth, Mr. Justis reduces the PTC value 21 from 80% to 60%, claiming this to be a more realistic assumption.

22 Q. Why does Mr. Justis increase the Grain Belt Express capital cost estimate?

A. Mr. Justis does not identify any specific issues with or deficiencies in Grain Belt Express'
 capital cost estimate. His only support is a three year-old report prepared by a consultant

1

2

to the Western Electric Coordinating Council ("WECC"), a transmission planning body in the western United States.

3 Q. Please explain the basis for Grain Belt Express' capital cost estimate.

A. The capital cost estimate is based on our EPC development partner PAR's input for the
line cost and a market survey by industry-leading HVDC consultants. For the
transmission line, Clean Line consulted with PAR to estimate the cost to construct the
project. The estimates are based on current market data for specific components of the
transmission line and include PAR's own labor costs and markup assumptions. The cost
includes adders for contingency to account for potential capital cost increases due to, for
example, inflation in material costs, increases in labor rates, or weather delays.

11 Grain Belt Express' HVDC converter estimates are based on a survey, conducted 12 by TransGrid Solutions, of HVDC projects around the world with a size between 700 13 MW and 6,000 MW. The survey included the actually awarded prices of recent HVDC 14 projects with the same HVDC technology as the Grain Belt Express Project (a line-15 commutated converter or LCC). Some examples are the 2,200 MW Western HVDC link that connects England to Scotland (\$209/kW), as well as the 3,000 MW K-C HVDC Link 16 17 and the 6,000 MW NER-Agra line in India (\$171/kW and \$165/kW, respectively). Using 18 these data points, the HVDC engineering TransGrid Solutions estimated that a 3,500 MW 19 HVDC bipole with a 500 MW mid-point converter station, such as the Grain Belt Express Project, would cost approximately \$690 million. Taking into account the 20 21 potential for higher labor rates and materials costs in North American projects and 22 contingency, we estimate the cost of the Project converter stations to be approximately 23 \$850 million.

1 Q, Does the WECC report cited by Mr. Justis make any estimates specific to the Grain

2 **Belt Express?**

13

- A. No. As stated on page 1-4, the report provides a tool to estimate "indicative" capital
 costs for "the WECC region." As the report further explains on page 1-2:
- 5 The costs included in this report are believed to reasonably represent the cost to 6 develop transmission and substation facilities in the WECC region. It is imperative 7 to note, however, that transmission lines and substations are all unique, and the cost 8 of a specific line or substation may be significantly different than the costs 9 provided here due to a variety of factors. [...] The costs here should be used as a 10 guide to develop approximate costs for new transmission, but should not be used to measure the cost or cost-effectiveness of any specific transmission facility. 11 12 (emphasis added)
- The WECC region does not include any of the states in which the Grain Belt Express project will be located. Given that they cover a different region of the country, the WECC report assumptions are not appropriate to use for the Grain Belt Express Project. Further, the WECC report contains no substantive discussion of how the HVDC estimates were developed or benchmarked.
- 19 Q. Setting aside the inapplicability of the WECC report, did Mr. Justis apply the
 20 WECC report in a reasonable manner?

A. No. Mr. Justis assumes the cost for all three converter stations to be \$1.5 billion. This appears to reflect the WECC report's assumption that each 600 kV HVDC converter station costs \$500 million. While \$500 million is an excessive estimate for each of the Kansas and PJM converter stations, it is dramatically too high for the 500 MW Missouri converter station. Due its lower power rating of 500 MW, the Missouri converter will cost less than the Kansas or PJM converters. As is discussed in Dr. Galli's direct testimony on page 39, the cost for the Missouri converter station is estimated at about

1	\$100 million.	Mr. Justi	s' estimated	cost for	the	Missouri	converter	station	is	about	five
2	times too high.	_									

3 Q. How does Mr. Justis' estimate of the capital cost of Grain Belt Express impact the 4 LCOE analysis?

A. Mr. Justis uses his capital cost estimate to calculate the annual transmission charge
needed to generate sufficient revenue to cover the costs of the project. Because his capital
cost estimate is unreasonably high, they result in a transmission charge that is also
unreasonably high, which increases the cost of the Project's delivered energy.

9 Q. Does Mr. Justis assess a different transmission service cost on the Project for
 10 delivery to Missouri, as compared to delivery to PJM?

A. No. Mr. Justis ignores the fact that Grain Belt Express will charge more for Kansas-PJM
 service than for Kansas-Missouri service based on the shorter distance to Missouri and
 the smaller MISO market size. By charging the same transmission service price to
 Missouri, even though the Missouri converter station is much closer to the Project's
 Kansas converter station, Mr. Justis makes the Project's delivered energy to Missouri
 seem more expensive than it really is.

17 Q. Why can the Project's Kansas to PJM service support a higher transmission

18 charge?

19 A. It is a matter of supply and demand. The supply of renewable energy is higher in MISO 20 compared to PJM, with 14.7 GW of wind installed in MISO and 7.0 GW of wind 21 installed in PJM as of the end of 2015.⁵ On the other hand, demand for renewable energy

⁵ MISO Planning Year 2016-2017 Wind Capacity Credit report (available at <u>https://www.misoenergy.org/Library/Repository/Report/2016%20Wind%20Capacity%20Report.pdf;</u> last accessed on February 18, 2017);

is higher in the PJM states. Page 40 of my direct testimony describes the MISO and PJM
 renewable demand in more detail. The PJM wholesale energy market is also much larger
 than the MISO market. As a result of these supply-demand dynamics, REC prices are
 higher in PJM, allowing a higher delivered cost of renewable energy to be competitive.⁶
 The PJM market can support a higher price for delivered wind energy and justify a higher
 transmission charge for Kansas-PJM service on the Project.

Q. Mr. Justis uses a capital cost for wind that is \$1,933/kW (in 2016 dollars). Is this number realistic for wind farms built in Kansas?

9 A. No, it is not. As an initial matter, Mr. Justis makes a small error in coming up with his
10 estimate. The EIA report that is Mr. Justis' source suggests the base cost for wind is
\$1,877/kW in 2016 dollars. Mr. Justis then uses a regional cost adjustment factor to
12 increase the cost to \$1,933/kW.

A \$1,933/kW installation cost is well above costs today in southwest Kansas. For the original LCOE analysis, I used data from the Lawrence Berkeley National Laboratory (LBNL), which are based on a comprehensive survey of actual market data from 2015 wind projects.

Wind technology costs have continued to decline every year since 2009.⁷ In light
of this trend, my use of average 2015 installation cost of \$1,637/kW (in 2022 dollars) for

2016 State of the Market Report for PJM (available at <u>http://www.monitoringanalytics.com/reports/PJM_State_of_the_Market/2016.shtml</u>; last accessed on February 18, 2017)

⁷ LBNL, 2015 Wind Technologies Market Report 2015 (available at <u>https://emp.lbl.gov/publications/2015-wind-technologies-market-report</u>; last accessed on February 18, 2017) page 52, figure 39.

⁶ As of February 10, 2017, PJM Tier 1/Class 1 REC prices average approximately \$7.60/MWh according to SNL Energy's Power Daily report.

1		projects built in the a 2020-2021 is, if anything, a conservative assumption. ⁸ On the other
2		hand, Mr. Justis' use of a capital cost that is almost 20% over current market values is
3		highly unreasonable for future wind generation installations.
4	Q.	Why does Mr. Justis reduce the production tax credit ("PTC") value associated with
5		the Project to 60% of the full value?
6	A.	His explanation is limited to the following:
7 8 9 10		Currently, GBX development schedule indicates completion at end of 2021. Due to regulatory and land acquistion (<i>sic</i>) issues, the project schedule contains significant (<i>sic</i>) risk. It is unlikely that new wind facilities planning to deliver energy via GBX would qualify for the 80% PTC level. (Schedule PGJ-01 HC)
11 12	Q.	What is your response to Mr. Justis' change?
13	A.	Given the lack of details he offers, I can only suppose that Mr. Justis' concern is that, if
14		the Project suffers unexpected delays, it cannot be in service by 2021, and the delay could
15		decrease the value of the PTC received by connected wind generators. In the recent IRS
16		guidance on this matter, the start date for a wind project, not the completion date, is the
17		most important factor to determine the appropriate PTC value. If wind projects can begin
18		construction or spend 5% of the total project cost in 2017, they are deemed to start
19		construction for the purposes of qualifying for 80% of the full value of the PTC.
20		If wind projects which start construction in 2017 become operational by the end
21		of 2021, the expected online date of the Grain Belt Express Project, they automatically
22		meet the Internal Revenue Service's "continuity" requirements. (IRS Notice 2016-31)
23		However, even if there is a delay in the transmission line construction that prevents the

⁸ The investment bank Lazard Freres recently estimated installed wind costs at \$1,250-\$1,700 per kW. Lazard's Levelized Cost of Energy Analysis – Version 10.0 (available at <u>https://www.lazard.com/media/438038/levelized-cost-of-energy-v100.pdf</u>; last accessed on February 18, 2017) page 11.

1 wind farms from coming online in 2021, it is still possible for wind projects to qualify for 2 80% of the full value of the PTC. The deadline for the wind farm to come online by the end of 2021 is merely a "safe harbor," not a strict requirement. Wind farms can still 3 4 qualify for the higher tax credit value if they show "continuous construction" or 5 "continuous efforts" as defined in the IRS guidance. Of note, the IRS guidance specifically calls out "interconnection-related delays, such as those relating to the 6 7 completion of construction on a new transmission line" (emphasis added) as an excusable 8 disruption in continuous efforts or continuous construction for tax credit qualification. 9 Therefore, a wind farm that otherwise qualifies for the higher tax credit value but must 10 wait on the Grain Belt Express Project may still claim the higher value PTC. In light of Grain Belt Express' current schedule for a 2021 commercial online date and the IRS' 11 12 specific allowance for transmission line delays, the 80% PTC is a reasonable assumption.9 13

14 Q. Does Mr. Justis make any other questionable assumptions in his LCOE analyses?

A. Yes. In his analysis comparing Missouri and Iowa wind to the cost of the Project's delivered energy, Mr. Justis erroneously spreads the cost for a double-circuit 345 kilo-volt ("kV") AC transmission line over 3,000 MW of new generation. This is too high a capacity for a 345 kV AC line. The WECC report that Mr. Justis references assumes the capacity of this type of transmission line is 1,500 MW, which, unlike 3,000 MW, is a reasonable value. When I reran Mr. Justis' model, I used the 1,500 MW capacity, but I

⁹ On page 13-16 of his rebuttal testimony, Mr. Joseph Jaskulski also argues that wind generators connected to Grain Belt Express are likely to receive only 60% of the full PTC value. My response here also applies to Mr. Jaskulski's position.

also reduced the network upgrades for the Missouri and Iowa wind alternatives by 50%, which made them more competitive.

In addition, Mr. Justis assumes the cost of the Grain Belt Express is spread over the delivered capacity of the Project (4,000 MW) rather than the amount of generation in western Kansas (approximately 4,300 MW). Grain Belt Express's transmission service rate is charged based on the amount of generation which converted to HVDC in western Kansas. Mr. Justis' model should do the same.

Finally, Mr. Justis applied the property tax assessment for commercial property in Kansas for the entire Grain Belt Express Project. Though a more minor error than the others discussed above, this is still incorrect as each state has a different property tax regime. The composite rate for Kansas, Missouri, Indiana and Illinois is significantly lower than Kansas, with the result that Mr. Justis' use of the wrong property tax rate penalizes the delivered cost of energy for the Project.

14 Q. Have you modified Mr. Justis' LCOE analysis based on the issues described above?

A. Yes, I have. I took Mr. Justis' workpapers and corrected the calculation errors described
above. I also modified the input assumptions in both his analyses to correct the issues I
described above. Finally, I updated the upgrade cost for the MISO interconnection to
equal \$21 million based on the Project's most recent MISO study results, discussed by
Grain Belt Express witness Wayne Galli in his surrebuttal testimony. The changes I
made to Mr. Justis' own analysis are summarized in the table below.

21

1

2

Input Assumption	Justis Rebuttal Value	Berry Adjusted Value
GBX Capital Cost	\$3.59 billion	\$3.19 billion
GBX Transmission Capacity	4,000 MW	4,385 MW
GBX Effective Property Tax Rate	3.75%	1.93%
Transmission Cost Adder Adjustment	1.0	0.67
for GBX KS-MO Service		
Transmission Cost Adder Calculation	Off Gross Energy	Off Net Energy
Method		
AC Line Capital Cost	\$1.33 billion	\$1.06 billion
AC Line Transmission Capacity	3,000 MW	1,500 MW
Wind Base Capital Cost	\$1,877/kW (2016)	\$1,637/kW (2021)
	\$2,187/kW (2021)	
PTC Value	60%	80%

1

Q. How do the results of Mr. Justis LCOE analyses change after making the input assumption changes you describe above?

A. The graph below shows the results of Mr. Justis' model after making the corrections
described above. The modified analysis shows that the Kansas wind via GBX alternative
is the lowest-cost generation alternative, both with and without including the cost penalty
of supplemental capacity. Without the cost penalty of supplemental capacity, the Kansas
wind via GBX alternative is \$31/MWh cheaper than combined cycle gas, and with the
cost penalty of supplemental capacity, Kansas wind is \$3/MWh cheaper than combined
cycle gas generation.

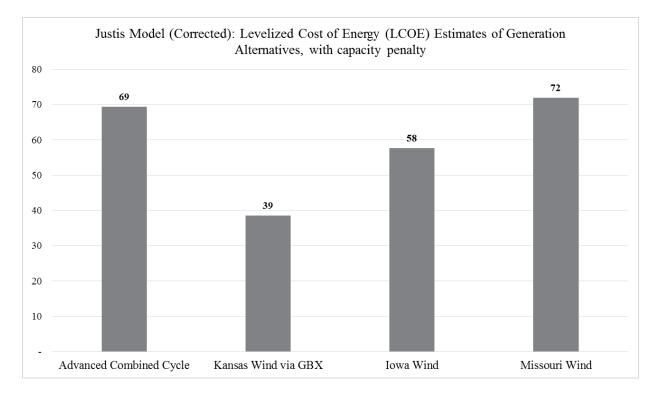


Figure 3: Justis LCOE analysis after model corrections without capacity penalty

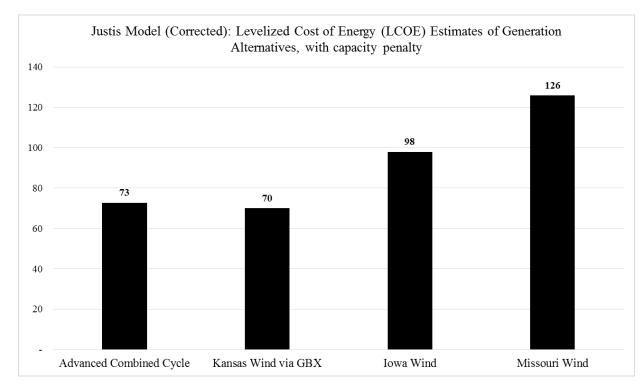
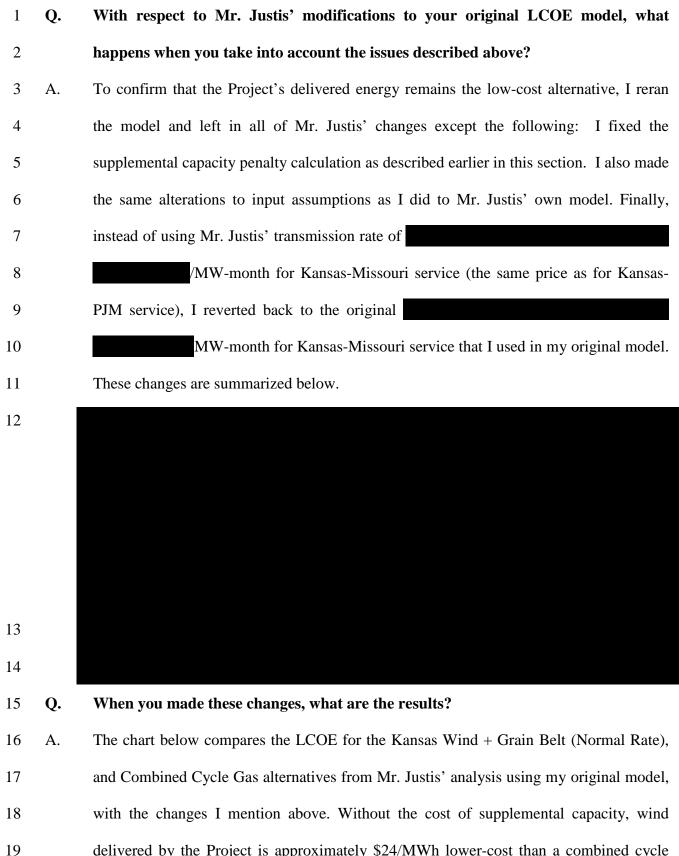




Figure 4: Justis LCOE analysis after model corrections with capacity penalty



delivered by the Project is approximately \$24/MWh lower-cost than a combined cycle

gas alternative. Including the appropriate amount of supplemental capacity penalty in the
 Kansas wind alternative to match the dependable capacity of the combined cycle gas
 alternative, the Kansas Wind + Grain Belt (Normal Rate) LCOE increases, but is still
 approximately \$13/MWh lower than the combined cycle alternative.

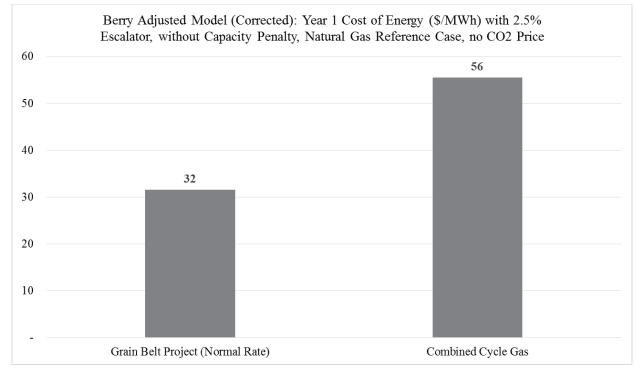
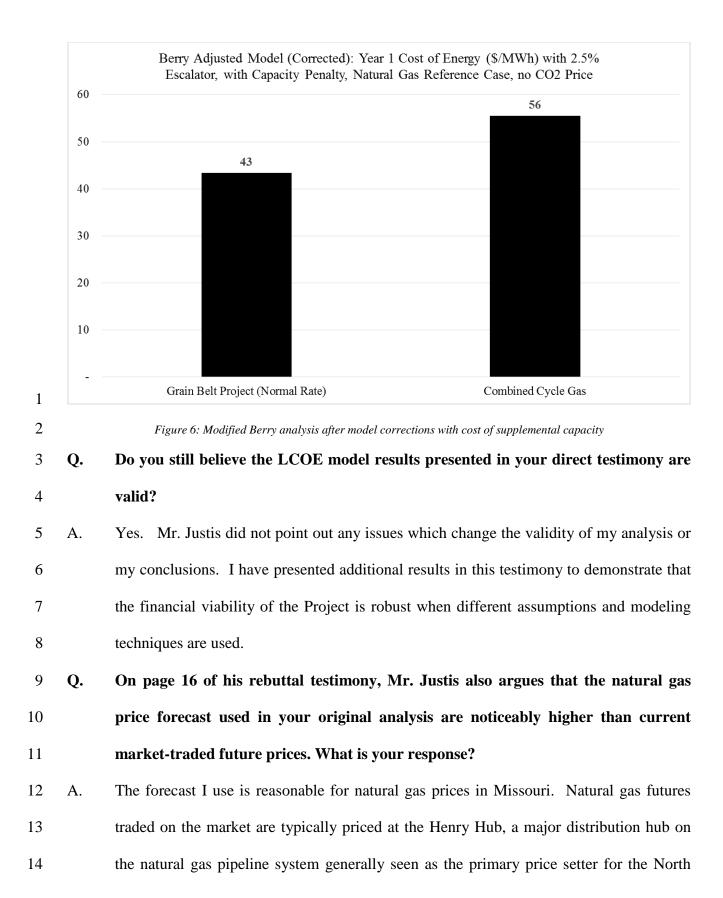


Figure 5: Modified Berry analysis after model corrections without capacity penalty



1 American natural gas market. Henry Hub prices do not take into account any 2 adjustments due to the cost of moving the gas to a generator unit in Missouri to use for 3 electric power generation.

4 Looking at historical citygate gas prices from 2012-2016, the average cost of 5 natural gas delivered to distribution points in Missouri has been about 22% more 6 expensive than the average cost to all other U.S. citygate prices, and 81% more expensive than Henry Hub prices.¹⁰ While average Henry Hub spot prices were \$2.42/mmBtu in 7 8 2016, the average citygate price in Missouri was \$4.78/mmBtu. My analysis assumes gas 9 prices in Missouri in 2022 (corresponding to the first full year of Grain Belt operation) to 10 be \$5.46/mmBtu, which is lower than the price estimated if you escalate the 2016 price 11 annually with inflation. That is, the reference case natural gas prices I use in my model 12 assume a price that is slightly lower than today's citygate natural gas prices in Missouri 13 in real dollar terms.

In addition, my original LCOE analysis looked at a range of natural gas forecasts. The low natural gas price scenario assumes gas prices are approximately 29% lower than the reference case (in 2022). Even with these low natural gas prices, my analysis showed that in all cases Kansas wind delivered by Grain Belt was lower-cost than combined cycle gas.

19Q.Do you agree with Mr. Justis' assessment at page 20 that the status of the Clean20Power Plan and a possible nation-wide carbon tax raise doubts regarding further

21 expansion of wind generation?

¹⁰ Citygate gas prices represent a point or measuring station at which a distributing gas utility receives gas from a natural gas pipeline company or transmission system. Data available at https://www.eia.gov/dnav/ng/ng_pri_sum_a_EPG0_PG1_DMcf_m.htm (last accessed on February 18, 2017).

1 A. Even with no carbon rule in place and even if the Clean Power Plan is scaled back or 2 reversed, the further expansion of wind generation will continue. Today, wind generation 3 procurement is primarily driven by economics and state policies. This trend will continue 4 even without a national carbon policy that would further increase the appetite for 5 renewable energy. As the LCOE analysis in my direct testimony showed, even the no carbon price scenarios all resulted in Kansas wind delivered via Grain Belt Express 6 7 having the lowest LCOE of all alternatives studied. The analyses presented earlier in this 8 testimony also show that even without a carbon price, the Project's delivered energy is 9 the lowest-cost resource option. If carbon legislation or rules are implemented at some 10 point in the future, the economics will only favor wind more. Buying wind energy is, at a 11 minimum, an insurance policy against future environmental regulation. But carbon 12 regulation is not necessary for wind energy expansion and the Project to be economically 13 compelling.

Q. On page 11 of his rebuttal testimony, Mr. Justis suggests that it is also appropriate to consider the Levelized Avoided Cost of Energy (LACE) in analyzing the Grain Belt Express Project. Do you agree?

A. I agree that LACE comparison can provide valuable information about a generation
resource's economic value relative to the existing resource mix in a region. A LACE
comparison is, most basically, a comparison of the cost of a new generation resource with
a utility's avoided cost of generating or purchasing power through another means. If the
cost of a new resource is below the LACE, that resource will save money for the utility
and its customers.

Based on Mr. Justis' testimony, wind generation in general compares favorably to utilities' LACE. According to the EIA report Mr. Justis references, both combined cycle gas and wind can generate energy for less than the forecasted LACE, implying both resources provide benefits relative to buying power from the market or generating it with existing resources.

The values cited by Mr. Justis, however, do not pertain to any particular resource; 6 7 they represent an average over 22 regions across the entire United States. A better 8 analysis must be specific to the region and generation resource studied. The PROMOD 9 analysis provided by Grain Belt Express witness J. Neil Copeland provides an avoided 10 cost of energy that is specific to a wind resource delivered to Missouri. In Mr. Copeland's 11 Business as Usual simulations, the average locational marginal price at the Missouri Load 12 Hub during hours in which Grain Belt Express delivers wind energy to the Missouri 13 converter station is about \$36.70/MWh. In an RTO, the locational marginal price at a 14 load hub represents the avoided cost of energy for a utility to buy power on the market, 15 and is therefore the most precise estimate of a utility's avoided cost. Mr. Copeland's forecasted avoided cost of \$7/MWh is about \$5/MWh higher than the Kansas Wind + 16 17 Grain Belt (Normal Rate) LCOE calculation presented in my model above, even taking 18 into account the changes by Mr. Justis which I specifically refuted in this testimony. Mr. 19 Copeland's forecasted avoided cost of \$37/MWh is \$9/MWh higher than the LCOE 20 calculation presented in my direct testimony. These comparisons support the fact that 21 Grain Belt Express can deliver wind energy for a price lower than a reasonably expected 22 avoided cost.

Q. Is low cost the only benefit that should be considered regarding Kansas wind delivered by the Grain Belt Project?

3 No, it is not. There are other benefits to having direct transmission access to the best wind A. 4 resources and including wind generation in a utility's portfolio. For example, wind can 5 reduce fuel risk in such a portfolio. The recent downward trend in gas prices has been the primary driver for coal plant retirements. The shift has resulted in a strong dependency on 6 7 natural gas for power generation. If gas prices were to spike as they have in the past, the 8 cost to utilities to meet demand would be very high as they wouldn't be able to switch 9 back to coal. Having a transmission line that connects to the windiest regions of the U.S. 10 reduces this risk, as the cost of wind energy will be the same regardless of commodity prices. Similarly, wind generation in a utility portfolio serves to reduce the risk of a 11 12 carbon policy in the future. Even if the price of wind generation is similar to or slightly 13 more expensive than other resources, reducing the risk of fuel price fluctuations and 14 future environmental policy changes is a valuable benefit of the resource.

15

c.

Transmission Upgrade Costs

Q. Commission Staff has expressed concern that the Project may not be economically
 feasible because of the cost of transmission upgrades to interconnect the Project to
 SPP, MISO and PJM. What is your response?

- A. As discussed in the surrebuttal testimony of Grain Belt Express witness Dr. Wayne Galli,
 there is more certainty on upgrade costs than Staff implies. As Dr. Galli details there:
- Many of the technical studies discussed by Staff as potentially driving higher upgrade costs are actually design-level studies that affect the HVDC converter design within the fence boundaries of the converter station, not the level of transmission upgrades on the existing transmission grid.
 - 27

- 1 2. Each of SPP, MISO and PJM have completed technical studies that provide a reasonable basis for estimating Grain Belt Express' network upgrade costs. 2 3 4 3. Reputable third-party technical consultants such as Siemens PTI and TransGrid 5 Solutions, Inc. have completed additional studies that provide a further basis for 6 Grain Belt Express' cost estimates. 7 8 While Staff is correct that Grain Belt Express' upgrade costs are not known to the last 9 dollar and cent, Staff chooses to emphasize what studies have not yet been completed, 10 rather than recognize the substantial number of technical studies that have been 11 completed to date. For the purposes of the Project's economic feasibility, the important 12 point is that Grain Belt Express has completed enough technical work to form a 13 reasonable estimate of the Project's transmission upgrade costs. 14 **Q**. Does Grain Belt Express currently include an estimate of transmission upgrade 15 costs in its financial model and business plan?
- Yes. The capital cost estimate presented in this testimony includes an estimate for SPP 16 A. 17 upgrades (based on Grain Belt Express' executed interconnection agreement with ITC 18 and SPP), for MISO upgrades (based on the recently completed Optional Study by 19 MISO, which is attached to the surrebuttal testimony of Company witness Dr. Wayne 20 Galli as Schedule AWG-9), and PJM upgrades (based on the System Impact Study 21 completed by PJM and Grain Belt Express' own analyses). The total estimate for 22 transmission upgrades is about \$550 million.

23 Q. Is it possible that this cost estimate could change?

- A. Yes, however it is very unlikely that the transmission upgrade costs will change by a
 magnitude that makes the Project economically infeasible.
- Q. Is it likely that changes in transmission upgrade costs will negatively affect the
 economic feasibility of Grain Belt Express' proposal?

1 A. No. First, as discussed by Dr. Galli in his surrebuttal testimony, Grain Belt Express 2 already has a reasonable basis for its upgrade cost estimates, reducing the risk of major cost changes in the future. Second, for the purposes of the Project's economic feasibility, 3 4 the relevant consequence of any increase in the upgrade costs is the effect of these 5 changes on the Project's delivered cost of wind energy. As noted above in the discussion of levelized cost analysis, the Project will be economically feasible if it can deliver 6 7 energy at a cost that is competitive with other alternatives to generate or purchase 8 electricity. Although higher upgrade costs may reduce the profitability of the Project, if 9 its delivered energy is still cost competitive with alternatives, then the Project is 10 economically feasible.

Q. Will potential transmission upgrade costs be significant enough to affect the economic feasibility of the Project?

A. No. They are far from the largest cost component. When looking at the combined cost of
the Project and the connected wind generation, the transmission upgrade costs comprise
about 5.5% of the total cost.¹¹ Therefore, even in the unlikely scenario that transmission
upgrade costs increased by 50%, it would only increase the overall costs of the Project to
deliver wind energy by 2.75%.

18 Q. How much could transmission upgrade costs increase while the Project still remains 19 lower cost than other alternatives?

A. Based on my analysis presented above, the transmission upgrade costs could increase by
over 500% and the Project's delivered wind energy would still be less expensive that the

¹¹ Assumes 4,300 MW of new wind generation with a capital cost \$7.04 billion (or \$1,637/kW), and \$2.9 billion capital cost for the project, including the \$550 million total upgrade cost. \$550 million divided by the total capital cost of \$9.94 billion equals 5.5%.

other alternatives studied.¹² Some relatively small level of uncertainty in transmission
 upgrade costs should not obscure the overall economic feasibility of Grain Belt Express'
 proposal.

4

Q. If transmission upgrade costs are higher than expected, who bears that risk?

A. Grain Belt Express and its investors bear the risk. The only possible exception is that ten
 percent of a network upgrade with a reliability benefit to Missouri could be allocated to
 MISO's general transmission rates, with a portion of that cost recovered from Missouri
 customers if this Commission allows that recovery.

9 Grain Belt Express' and MISO's study work to date have identified only about \$2.02 million of upgrades that may be subject to broader cost allocation, of which Missouri's 10 estimated share would be \$125,200. Dr. Wayne Galli discusses this topic in Section II.a 11 12 of his surrebuttal testimony. Based on the load allocation formula discussed in Dr. 13 Galli's testimony, Missouri would be allocated 0.62% of any eligible upgrades. If, for 14 some reason, \$100 million of reliability transmission upgrades arise through the MISO 15 interconnection, the total bill to Missouri would be \$620,000, to be recovered over many 16 years. On the other hand, MJMEUC has estimated the benefits to its customers of the Grain Belt Express Project at \$10 million per year for its 37% of the Kansas-Missouri 17 capacity.¹³ Even in this extreme scenario, the potential cost of MISO upgrades does not 18 come close to outweighing the Project's benefits to the public. 19

¹² In my original LCOE analysis, the next lowest-cost resource after the Kansas Wind + Grain Belt (Normal Rate) alternative was the Missouri Wind alternative. I solved for the amount of upgrades for which, if 100% of the upgrade cost increase were reflected in a higher transmission charge, the Kansas Wind + Grain Belt (Normal Rate) alternative would be equal in cost to the Missouri wind alternative. The result was a 521% increase.

¹³ Rebuttal Testimony of John Grotzinger, p. 5.

1 d. <u>Other Issues</u>

Q. At page 31 of Staff's Rebuttal Report, Ms. Kliethermes suggests that Grain Belt
Express has ignored "the basis differential between the MISO converter station and
the ultimate sink within MISO." Please respond to that statement.

A. The basis differential, or difference in locational wholesale electric prices, is in fact
incorporated into the wholesale market analysis performed by Grain Belt Express witness
Neil Copeland in his direct testimony. Mr. Copeland elaborates on this point in his
surrebuttal testimony.

9 With respect to Grain Belt Express' levelized cost analysis, basis differential is 10 not explicitly incorporated because all of the resources considered will have a basis 11 differential, though it may vary based on their location. The fact that Grain Belt Express 12 delivers directly to Missouri is an advantage over more remote wind resources delivered 13 via the AC grid, which are exposed to a much greater degree of basis differential. 14 Generally speaking, the farther away a generation resource is from load, the higher the 15 risk of basis differential.

In his surrebuttal testimony, Mr. Copeland states that the forecasted basis differential between Grain Belt Express' point of delivery and Missouri load hub is only \$0.16 per MWh. Compared to the price of the wholesale energy and the cost of generation, the basis differential is insignificant. Mr. Copeland supports Ms. Kliethermes' statement at page 31 of Staff's Rebuttal Report that, while it is reasonable to study potential congestion costs, "[congestion] amounts are not likely to be of such a magnitude to impact the economic feasibility of the Project one way or the other."

1Q.On pages 15-16 of his rebuttal testimony, Mr. Justis claims the Ameren Missouri22014 Integrated Resource Plan ("IRP") supports his claim that wind energy is more3expensive than conventional generation. What is your response?

4 A. As Mr. Justis notes, the Ameren Missouri RFP did in fact find that wind energy was "competitive." As I explained in my direct testimony, the Ameren IRP identifies high 5 capacity factor wind resources to have the lowest levelized cost of energy of all new 6 supply options.¹⁴ Ameren's IRP concludes that wind energy is competitive despite some 7 8 outdated (and in light of what we know today, unreasonable) assumptions about wind 9 energy. Ameren's IRP assumes zero production tax credit value for wind energy. Since 10 Ameren published its IRP, Congress extended the PTCs for wind for all projects starting 11 construction by the end of 2019. Moreover, Ameren's IRP considered a range of wind generation capital costs from about \$2,000 per kW to \$2,800 per kW.¹⁵ As discussed 12 13 above, this range is substantially above the current market prices for wind generation 14 equipment. The IRP's outdated assumptions about PTCs and wind costs penalize wind 15 energy as compared to conventional generation, and therefore the IRP is not the best 16 document to evaluate whether wind energy is less expensive than conventional 17 generation.

Furthermore, Ameren's IRP did not study Grain Belt Express' proposal or the windiest sites in western Kansas, which can connect to the Project's converter station. Therefore, the IRP is not directly relevant to evaluate the economic feasibility of the Project.

¹⁴ Ameren Missouri Integrated Resource Plan, 2014, Chapter 1, Figure 1.3

¹⁵ Ameren Missouri Integrated Resource Plan, 2014, Chapter 6, Table 6.16-6.18

1Q.Some intervenors have suggested that the MJMEUC contract does not support the2economics of the Project.¹⁶ What is your response?

A. The expected revenue from Grain Belt Express' contract with MJMEUC is not a
benchmark of expected revenue from the rest of the line. MJMEUC's "first mover" rate
is lower than the rate that will be offered to subsequent customers. A first mover
discount was appropriate for MJMEUC given the development status of the Project.
MJMEUC's discounted rate provides additional benefits to MJMEUC and increases
MJMEUC's savings from the contract.

9 Q. Is there a demand for transmission service on the Project at a rate higher than that
10 set forth in the MJMEUC contract?

- A. Yes. All but one of the 14 respondents to the Grain Belt Express open solicitation
 accepted the full rate offered by Grain Belt Express for Kansas-PJM service. The
 average rate offered by other shippers for Kansas-Missouri service was approximately
 per kw-month, much higher than the
- 15 MJMEUC first-mover rate of \$1.60 per kw-month.

Q. On page 30 of Staff's Rebuttal Report, Staff testifies that the MJMEUC contract
 accounts for only 5.71% of the Project's Kansas-Missouri capacity. Is that correct?

- A. No. The correct number is 37%. MJMEUC purchased 200 MW of a total of over 537
 MW of Kansas-Missouri capacity. The MJMEUC contract assures that a substantial
 amount of the Project's Kansas-Missouri capacity is allocated to benefit to Missouri load
 serving entities.
- 22 III. Need and Public Interest

¹⁶ Staff Rebuttal Report p. 29-30, Shaw Rebuttal Testimony, p. 5.

1Q.At page 17 of Staff's Rebuttal Report, Daniel Beck testifies that Grain Belt Express2is not needed for investor owned utilities in Missouri to meet the state's 20213Renewable Energy Standard compliance requirements because utilities can just buy4RECs. What is your response?

5 Mr. Beck is technically correct that utilities can purchase Renewable Energy Credits A. ("RECs") without purchasing the accompanying renewable energy to comply with the 6 7 Missouri RES. However, the logical extension of this view without consideration of the 8 purpose of the RES would lead to the irrational result that no renewable energy facility or 9 transmission line is ever needed. Missouri's statutory renewable energy "portfolio 10 requirement" in Section 393.1030.1 directs investor-owned electric utilities "to generate 11 or purchase electricity from renewable energy resources." New facilities are in fact 12 needed because the only way to generate a REC is to actually produce and transmit 13 renewable energy to a buyer or power pool.

14 Wind generators in western Kansas cannot and will not build their projects unless 15 and until adequate transmission is in place to deliver their energy. New transmission lines, including the Project, are essential to expanding the supply of renewable energy 16 generation. By delivering 500 MW of the lowest cost renewable energy generation to 17 18 Missouri, the Project enables a large and affordable supply of renewable energy and 19 RECs that could not otherwise enter the market. In addition, by actually delivering power to Missouri, the Project enables Missouri load serving entities to buy actual 20 21 electricity along with RECs, which reduces fuel costs and improves the diversity of their 22 generation portfolios. RECs alone do not reduce fuel costs or improve portfolio 23 diversity.

Q. On page 17 of is Rebuttal Report, Staff suggests that the estimate of 12-15 million
 MWh in Grain Belt Express' Application is too high. What is your response?

A. Staff is correct. The Application contained an error. It should have stated that expected
RES demand in Missouri is nine million MWh. The correct value is shown on Schedule
DAB-1 to my direct testimony.

Q. Show Me witness Donald Shaw testifies that "there has been no request for service
requiring the project, and, therefore, there is no need." (Shaw Rebuttal Testimony,
page 4-5) What is your response?

9 A. Mr. Shaw is incorrect that there has been no request for service on the Project. As
10 detailed in my direct testimony on page 25, Grain Belt Express has received transmission
11 service requests for 20,825 MW, almost five times the total available capacity of the
12 Project.

13Q.At pages 5-6 of his rebuttal testimony, MLA witness Joseph Jaskulski testifies that14the Project does not have any commitments for capacity purchases from load15serving entities other than MJMEUC. How do you respond to the concern that16Grain Belt Express has not yet signed binding contracts for the full capacity of the17Project?

A. Shippers usually do not enter into large transmission service commitments until they
know the schedule on which service can be provided, the route of the transmission line,
and whether the line has the necessary approvals to be built. Grain Belt Express will not
be able to make these firm commitments until it receives a CCN from the Commission.
Load serving entities prefer to execute commercial contracts closer to the date when
generation projects begin construction and enter service, because this reduces planning

1 uncertainty for the load serving entity and the generation project. Grain Belt Express has 2 presented a great deal of evidence in this proceeding (including in my direct testimony at 3 pages 38-42) that load serving entities are likely to buy transmission service from Grain 4 Belt Express or wind power delivered by Grain Belt Express. As discussed in my direct 5 testimony at pages 28-32 and in this surrebuttal testimony, the levelized cost of wind energy delivered by Grain Belt Express is lower than other alternative sources of power. 6 7 Consequently, load serving entities will be likely to participate in the Grain Belt Express 8 Project because it will save them money relative to other alternatives.

Is the transmission service that the Project will provide duplicative, as Mr. Justis

9 10 **O**.

suggests on page 8 of his rebuttal testimony?

11 No, it is not. Mr. Justis attempts to argue that because a wind generator can request A. 12 transmission service across an RTO to deliver wind power to Missouri, the Grain Belt 13 Express Project is duplicative and is not needed. Mr. Justis is correct that there is a 14 process for wind generators to request service from an RTO. But the mere existence of 15 that process does not mean that the service is available or that building new lines to provide the service would be desirable. As illustrated earlier in my testimony, building 16 17 new AC transmission lines to deliver wind energy to Missouri, as suggested by Mr. 18 Justis, would be substantially more expensive that the Project. Compared to new AC 19 lines, the Project can provide transmission service that is the lowest-cost and minimizes 20 electrical losses and congestion risk, all at a fixed rate to shippers.

Q. At page 5 of his rebuttal testimony, Mr. Donald Shaw states that MISO and SPP have not determined a need for the Project through a "system wide study." What is your response?

1 A. MISO and SPP do not have a process to evaluate the need for participant-funded 2 transmission lines like the Project. The Project also reaches into the PJM footprint. SPP, 3 MISO and PJM have not yet established an interregional planning process to establish the 4 low-cost transmission approach to meet the large demand for renewables among states 5 and customers within their footprints. RTOs like MISO and SPP identify projects that 6 are regionally cost-allocated. In contrast, participant-funded projects like the Grain Belt 7 Express Project offer the benefit that they are not socialized through transmission rates 8 paid by all users of the grid. The determination of need for a participant-funded line must 9 be made based on the benefits offered to customers and the public because the RTOs are 10 not in a position to make any such determination.

11 IV. Financial Viability

Q. Staff states on page 21 of its Rebuttal Report: "Other than the addition of a new
investor and additional equity capital investments, Staff did not discover any issues
that caused it to change its previous position that Grain Belt is financially capable to
be granted a CCN." Do you agree with this statement?

A. Yes. The basic facts of Grain Belt Express' capitalization and financing plan have not
changed since the 2014 case. Since the 2014 Case, Clean Line Energy Partners LLC
("Clean Line," the parent company of Grain Belt Express) has added Bluescape
Resources as an investor. The addition of Bluescape is discussed further on page 12 of
my direct testimony. The addition of Bluescape evidences the continued ability of Clean
Line to attract capital to the Grain Belt Express Project and the other transmission
projects Clean Line is developing.

Q. Notwithstanding Staff's conclusion that the Project is financially viable, on page 38
 of the Staff Rebuttal Report, witness Michael Stahlman states that "obtaining
 financing" is not "conclusive evidence of economic feasibility." Please respond.

4 A. Mr. Stahlman's opinion relies on speculative internet research and reflects a basic 5 misunderstanding of Grain Belt Express' financing plan. Mr. Stahlman claims "[o]nly 45% of startup companies in an industry category identified as 'Transportation, 6 7 Communication and Utilities' remained in operation after four years, which was the 8 second highest failure rate of all industry categories." The source for his statement is a website called "statisticbrain.com." In response to Grain Belt Express Data Request No. 9 10 5 to Staff, Mr. Stahlman confirmed that "Staff did not seek further documentation of 11 which companies were included in the Transportation, Communication and Utilities category" of "Statistic Brain's" survey, and that "Staff does not know" whether any 12 13 companies owning transmission lines were included in the survey. The "Statistic Brain" 14 survey lumps Grain Belt Express in with transportation and communications start-up 15 companies. Such companies might include developers of iPhone applications or modem manufacturers. The "Statistic Brain" web site does not even list the authors of the study 16 Mr. Stahlman cites. Mr. Stahlman's use of the survey should be accorded no weight 17 18 whatsoever.

Grain Belt Express was established in 2010, and Clean Line in 2009. They have
 already been in existence much longer than four years. In their careers, executives at
 Grain Belt Express have completed many billions of dollars of project financings. The
 financing condition proposed by Mr. Murray, and accepted by Grain Belt Express,
 requires the Project to obtain financing to complete the Project and contracted revenues

to service debt before physical facilities are ever installed on easements in Missouri.
Once the condition is met, Grain Belt Express will have committed financing to become a
company with over \$2.5 billion in assets. In light of the above, I do not think it is
reasonable to compare Grain Belt Express to "start-up" companies from very different
industries. The comparison is particularly unreasonable since the identity of those start-up
companies is completely unknown.

Q. Staff expresses the concern that, if Grain Belt Express encounters financial
difficulties, landowners might not receive their expected annual structure payments.
(Staff Rebuttal Report, p. 36) What is your response?

10 As described in the direct testimony of Deann Lanz, any landowner has the option to A. 11 elect a much larger, upfront structure payment instead of annual payments. However, 12 landowners electing annual payments have a high degree of payment security. The 13 obligation to pay landowners will be senior in priority to paying back any of Grain Belt 14 Express' equity investors. Lenders to Grain Belt Express will explicitly incorporate 15 landowner payments into the amount they are willing to loan to the Project. Payments to landowners will be supported by the long-term, creditworthy transmission service 16 17 agreements, which I describe in my direct testimony.

18 V. Conditions

Q. Commission Staff's Rebuttal Report recommends the Commission impose a number of Conditions on the Company's Certificate of Convenience and Necessity. What is your response to these recommended conditions?

A. Grain Belt Express agrees with the large majority of conditions recommended by Staff.
 For convenience, the Company's response to each recommendation is summarized in

Schedule DAB-9, attached to this testimony. The schedule summarizes the conditions
 proposed by Staff; the Company's position on each condition, including any proposed
 modifications; and a citation to the Grain Belt Express surrebuttal testimony addressing
 the condition.

5

Q. What is the Company's general response to Staff's proposed conditions?

A. We appreciate Staff's efforts to provide the Commission a path to grant the Company's
Application. As detailed in our surrebuttal testimony, we do not agree with all of Staff's
opinions about the Project. However, the right conditions on the CCN can address Staff's
issues while allowing the Project to proceed and provide benefits to Missouri.

10Q.Many of Staff's proposed conditions pertain to technical studies that are not yet11completed. Should the Commission deny the Application without prejudice, with12Grain Belt Express retaining the ability to file a new Application when the studies13are complete?

14 No. This approach is not a viable path forward for the Project. Since its previous A. 15 application, the Company has performed numerous additional studies to address issues raised by Staff in the 2014 case. For example, the Company has refined its production 16 17 cost modeling with input from Commission Staff, as described in Grain Belt Express 18 witness Neil Copeland's direct testimony. The Company has asked MISO to perform, and 19 MISO has completed, a more detailed interconnection study on the Project, as described 20 in the surrebuttal testimony of Grain Belt Express witness Dr. Wayne Galli. Finalizing the additional technical studies discussed by Staff, beyond those which are currently 21 22 completed, would require many months, and in some cases years. Requiring the 23 completion of these studies before the Commission grants a CCN would cause an

unwarranted delay in the Project, both decreasing and jeopardizing the benefits to
Missouri. In addition, the cost of some studies, such as the final MISO interconnection
studies, is prohibitively high for Grain Belt Express to undertake without the regulatory
certainty of an approval from the Commission. A far better alternative is to grant the
Application subject to reasonable conditions concerning the remaining technical studies.
This alternative assures that the required studies will be completed before the Project
begins construction or is energized, as appropriate, but still allows the Project to proceed.

Q. Staff recommends that "Grain Belt must comply with the conditions prior to
acquiring involuntary easements or starting construction of the transmission line."
(Staff Rebuttal Report, p. 7) What is your response?

A. Some of the conditions, such as those related to right-of-way acquisition, are ongoing commitments, not milestones to complete at a set moment in time. Other conditions, such as filing final technical studies related to underground utilities, would not be possible until survey permission is obtained on all parcels, which would occur after right-of-way acquisition is completed. Accordingly, Grain Belt Express recommends that the Commission address the required timing in the context of each condition rather than any blanket compliance deadline.

Q. Staff's Rebuttal Report recommends at page 7 that "the conditions [on the CCN] be
subject to a demonstration to the Commission that the outstanding studies do not
raise any new issues, and if they do, that the Commission is satisfied with Grain Belt
Express' solution to address those issues?" What is your view of this
recommendation?

1 A. Staff's recommendation is unclear. If Staff is recommending a new proceeding where the 2 Commission would issue findings with respect to each of the technical studies filed by 3 Grain Belt Express, this would lead to an unnecessary and overly bureaucratic process, 4 causing significant delays and regulatory uncertainty. Staff's recommendation that Grain 5 Belt Express prove that "[additional] studies do not raise any new issues" is also unclear. The standard by which a "new issue" would be judged is undefined and vague. Even 6 7 without a formal requirement for the Commission to "accept" new information provided 8 by Grain Belt Express, the Commission will retain broad authority to review in this 9 docket, or open a new docket with respect to any information filed by Grain Belt Express 10 once it receives a CCN. By virtue of becoming a public utility, Grain Belt Express will be 11 subject to the Commission's ongoing authority to regulate and oversee the Project if 12 subsequently filed studies raise new issues of concern. We recommend that the 13 Commission reject Staff's recommendation on this issue and rely on its continuing 14 authority, instead of predetermining the need for future proceedings.

15Q.Staff recommends that Grain Belt Express must demonstrate that it has financing16commitments to complete the Project before it constructs on easement property in17Missouri. Staff also recommends a number of filings allowing the Commission to18verify Grain Belt Express' compliance with the requirement. (Staff Rebuttal Report,

19 pp. 63-64) Does the Company accept Staff's recommendation?

20 A. Yes. The Company accepts these conditions as proposed by Staff.

21 Q. Does this conclude your surrebuttal testimony?

A. Yes, it does.

BEFORE THE PUBLIC SERVICE COMMISSION OF THE STATE OF MISSOURI

In the Matter of the Application of Grain Belt Express) Clean Line LLC for a Certificate of Convenience and) Necessity Authorizing it to Construct, Own, Control,) Manage, Operate and Maintain a High Voltage, Direct) Current Transmission Line and an Associated Converter) Station Providing an Interconnection on the Maywood-) Montgomery 345 kV Transmission Line)

Case No. EA-2016-0358

AFFIDAVIT OF DAVID A. BERRY

STATE OF PLAS COUNTY OF Harris

David A. Berry, being first duly sworn on his oath, states:

1. My name is David A. Berry. I am Chief Financial Officer and Executive Vice President for Clean Line Energy Partners LLC.

2. Attached hereto and made a part hereof for all purposes is my Surrebuttal Testimony on behalf of Grain Belt Express Clean Line LLC consisting of 44 pages, having been prepared in written form for introduction into evidence in the above-captioned docket.

3. I have knowledge of the matters set forth therein. I hereby swear and affirm that my answers contained in the attached testimony to the questions therein propounded, including any attachments thereto, are true and accurate to the best of my knowledge, information and belief.

David A. Berry

Subscribed and sworn before me this 21 day of February, 2017.

Notary Public

My commission expires. Auro 2018

