BEFORE THE PUBLIC SERVICE COMMISSION OF THE STATE OF MISSOURI

In the Matter of Proposed Modifications to the) Missouri Universal Service Fund)

STAFF'S NOTICE

COMES NOW the Staff of the Missouri Public Service Commission, by and through counsel, and for its *Notice* in this matter hereby states:

1. The Commission opened this docket May 15, 2019, to permit Staff to review and make recommendations regarding the Missouri Universal Service Fund (MoUSF). The Commission issued an order on November 3, 2021 further suspending the MoUSF assessment until September 2022. In addition, the Commission directed Staff to file updated fund financial information and an assessment recommendation no later than June 1, 2022. Staff now presents its findings in order to seek feedback based on its most recent review of the MoUSF.

2. Staff's Memorandum attached here as Appendix A provides updated information and recommendations. Staff recommends continuing the suspension of the MoUSF assessment through December 31, 2022, and then reinstate the assessment on January 1, 2023. In addition, Staff recommends increasing the MoUSF support amount for Lifeline voice-only service from \$18.75 to \$24.00 if the FCC reduces federal Lifeline voice-only support by \$5.25 on December 1, 2022.¹ The MoUSF assessment should be reinstated at .0015 or .0020 depending on if MoUSF Lifeline voice-only support is increased. If MoUSF Lifeline voice-only support is increased then companies should be

¹ On November 5, 2021 the FCC delayed the elimination of Lifeline voice-only support and indicated a desire to reconsider its plan to phase-out such support.

given flexibility to implement the support increase any time from December 1, 2022 through February 1, 2023.

3. Staff recommends that the Commission seek comments from interested

parties based on the timing considerations identified in Staff's Memorandum.

WHEREFORE, Staff prays that the Commission will accept its Notice and grant

such other and further relief as the Commission considers just in the circumstances.

<u>/s/ Ron Irving</u>

Ron Irving Senior Staff Counsel Missouri Bar No. 56147 Attorney for the Staff of the Missouri Public Service Commission P. O. Box 360 Jefferson City, MO 65102 (573) 751-8702 (Telephone) (573) 751-9285 (Fax) ron.irving@psc.mo.gov

CERTIFICATE OF SERVICE

I hereby certify that a true and correct copy of the foregoing was served by electronic mail, or First Class United States Postal Mail, postage prepaid, on this 25th day of May, 2022, to all counsel of record.

<u>/s/ Ron Irving</u>

MEMORANDUM

To:	Official Case File Case No. TO-2019-0346
From:	John Van Eschen, Regulatory Compliance Manager Kari Salsman, Senior Research/Data Analyst Telecommunications Department
Subject:	Missouri USF Assessment and Support Levels
Date:	May 25, 2022

Summary

The Missouri Public Service Commission ("Commission") directed Staff to file updated fund financial information and an assessment recommendation no later than June 1, 2022. This filing provides ten additional months of updated information through April 2022 and an additional year of reported net jurisdictional revenues.¹ This updated information appears to support all of the assumptions and projections contained in Staff's September 2, 2021 filing. Consequently Staff will maintain all of the assumptions and projections described in Staff's prior filing. Staff recommends extending the Missouri USF assessment suspension time period through December 31, 2022 and then reinstate the assessment on January 1, 2023. The Missouri USF assessment should be reinstated at .0015 or .0020 depending on if Missouri USF Lifeline voice-only support is increased. Staff recommends increasing the Missouri USF support amount for Lifeline voice-only service from \$18.75 to \$24.00 if the Federal Communications Commission ("FCC") reduces federal Lifeline voice-only support by \$5.25 on December 1, 2022.² Companies should be given as much advance notice and flexibility as possible to implement any change in Missouri USF support. The Commission should also solicit feedback from any interested parties.³

Background

The Missouri USF is a fund enabled by Missouri statutes that became operational in 2005.⁴ The fund provides financial support to landline companies participating in the Lifeline and

¹ This updated financial information includes Missouri USF support distributions, administrative expenses, miscellaneous revenues and subscriber quantities. 2021 NJR as recently reported in company annual reports is also being provided and used in Staff's projections contained in this filing.

² Staff's proposed support increase is limited to Lifeline voice-only service. Existing Missouri USF support should remain at \$14.75 for a Lifeline subscriber with voice and broadband services and \$24 for a Disabled program subscriber.

³ The Commission should solicit feedback regarding the Missouri USF and Staff's proposals. Such feedback should be sought as soon as practical so that both the Missouri USF Board and Missouri Commission have such information before making any decisions about the Missouri USF.

⁴ Section 392.248, RSMo.

Disabled programs.⁵ This financial support ultimately provides discounted voice service to subscribers in both programs.⁶ Overall, the current fund balance is \$1,062,304 and is declining at the rate of approximately \$72,606 per month.⁷ The fund's decline is based on two factors: (1) suspension of the Missouri USF assessment and (2) an increase in Missouri USF support. The Missouri USF assessment is currently suspended through September 30, 2022. MoUSF support is available at the following support levels:⁸

- \$18.75 for any Lifeline subscriber with voice-only service or voice service bundled with a non-qualifying broadband service.⁹
- \$14.75 for any Lifeline subscriber with a bundled voice and qualifying broadband service.
- \$24.00 for any Disabled program subscriber.

Relevant Federal Action

Federal Lifeline support is \$9.25 for Lifeline subscribers with qualifying broadband-only service or voice service bundled with a qualifying broadband service. Federal Lifeline support is currently \$5.25 for voice-only service or for voice service bundled with a non-qualifying broadband service. The FCC had intended to eliminate this \$5.25 support on December 1, 2021, however the FCC paused this elimination for one year to further study whether to follow-through with this plan.¹⁰ If the FCC takes no further action then federal Lifeline support for voice-only service will be eliminated as planned.

New federal broadband assistance programs have been implemented within the past year. The Emergency Broadband Benefit Program (EBBP) became operational on May 12, 2021, providing a \$50 discount for broadband service. The Affordable Connectivity Program (ACP) replaced the EBBP on December 31, 2021, reducing the discount for broadband service from \$50 to \$30 monthly. The broadband discount program can impact Missouri USF support provided to landline subscribers with bundled voice and broadband service in the Lifeline and Disabled programs. The Missouri Commission provided clarification that Missouri USF support could be combined with such support but total federal support when

⁵ The Lifeline program is a national program designed to provide discounted voice and broadband services to qualifying low-income consumers. The Lifeline program is administered by a partnership arrangement between the Federal Communications Commission and state commissions. The Disabled program is a unique Missouri program designed to provide discounted voice service to qualifying disabled consumers. For additional info see: <u>https://psc.mo.gov/Telecommunications/Lifeline and Disabled Programs 1</u>

⁶ The Missouri USF provides support for discounted voice-only service and discounted voice service bundled with broadband service; however, the Missouri USF does not support a discounted broadband-only service. ⁷ Account balance as of April 30, 2022 per Missouri USF Administrator's Monthly Report. The average decline is the average of the monthly change over the last 12 months (May 2021 to April 2022).

⁸ These amounts strive to ensure a subscriber in either program receives a total discount of \$24 per month. Lifeline support has two different Missouri USF support amounts to correspond with federal Lifeline funding's structure.

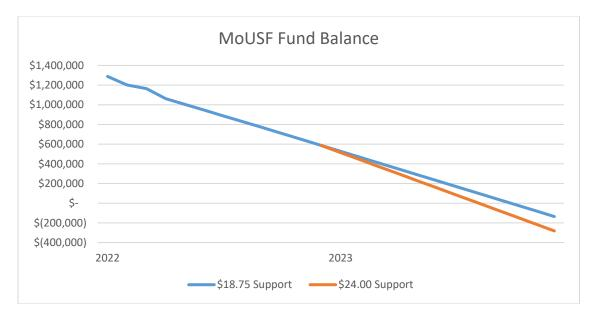
⁹ Qualifying broadband service is defined by the FCC and is currently referring to a broadband speed of at least 25 (down) /3 (up) Mbps or meets the exceptions identified in FCC rule 54.408(d).

¹⁰ The FCC provides a variety of reasons for reconsideration and maintain federal Lifeline support for voiceonly service in its order. The FCC's order is attached to Staff's Notice Regarding Continued Lifeline Support filed on November 22, 2021 in this docket.

combined with Missouri USF support should not exceed the subscriber's monthly rate for service. The Missouri USF support is applied after the ACP support which can result in a subscriber's discount from the Missouri USF being less than the maximum \$14.75 for a Lifeline subscriber or \$24.00 for a Disabled subscriber.

Current Status of the Missouri USF

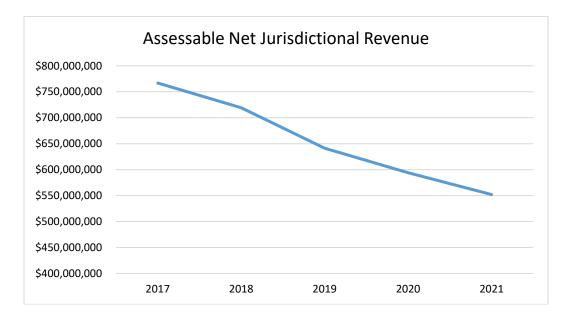
Suspending the assessment, combined with maximizing Missouri USF support, has reduced the fund balance as intended. The graph below shows Missouri USF fund balance projections if Missouri USF support remains at current levels as shown by the \$18.75 support line versus increasing Missouri USF support for Lifeline voice-only service to \$24.00. This graph shows that a continued suspension of the assessment results in the fund balance becoming negative in 2023. Without incoming revenue the fund can't be sustained on a long term basis and the assessment needs to be reinstated.



Staff Projections

Staff projections essentially forecast future fund balances by applying the basic formula of subtracting expenses from revenues. Revenues or fund inflows consist primarily of assessment remittances; however, revenue can also be attributed to late payment fees as well as interest earned on the fund's balance. Expenses or fund outflows consist primarily of Missouri USF support payments to companies for providing discounted voice service to qualifying landline subscribers in the Lifeline and Disabled programs but fund expenses can also include payments to a fund administrator for providing fund administration services and also payments to a third party performing independent auditing services and tax preparations services.

Fund Revenues: The Missouri USF receives most of its revenue through an assessment applied to a company's net jurisdictional revenue (NJR).¹¹ Companies bill consumers the Missouri USF assessment and remit the amount collected to the Missouri USF fund.¹² Remittances are either made monthly, quarterly or annually depending on a company's NJR.¹³ Assessable NJR has been declining as shown below:¹⁴



From 2019 to 2020, annual assessable NJR declined 7.3%. Staff projected assessable NJR would continue to decline at the annual rate of 7.3%. The most recent time period, from 2020 to 2021, annual assessable NJR declined 7.1%. Staff projects assessable NJR will continue to decline at the 7.3%. This rate is only slightly greater than the most recent time period but reflects a slightly more conservative approach to forecasting future fund balances.¹⁵

Fund revenues can also include interest and late payment fees. The Missouri USF earns a small amount of interest. Interest is earned daily by taking each day's collected balance by the current interest rate which is then divided by the number of days in the year. Interest earned is not included in Staff's projections. Late payment fees are applied if a company fails to remit in a timely manner. Staff's projections assume all companies will remit on a timely basis and consequently no late payment fees are included in Staff's projections.

¹¹ Net Jurisdictional Revenue is defined by Missouri Commission rule 20 CSR 4240-31.010(10) and refers to a company's intrastate retail (but not wholesale) revenue for telecommunications and IVoIP services.

¹² An exception provided by Missouri Commission rule is a company with less than \$24,000 in annual net jurisdictional revenue is not required to remit.

¹³ A total of 211 companies had above \$24,000 in NJR and would have been required to submit payments to the Missouri USF had the assessment not been suspended in 2021.

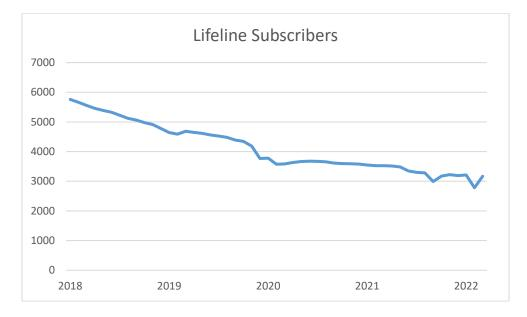
¹⁴ Assessable NJR is the sum of NJR of all Missouri telecommunications and IVoIP companies that reported at least \$24,000 in annual NJR for that year.

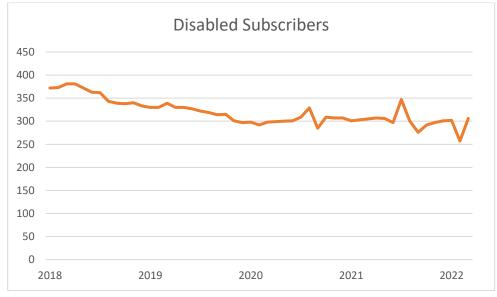
¹⁵ For example, a greater amount of funding will flow into the fund if actual assessable NJR declines at -7.1% rather than Staff's projected -7.3%.

Fund Expenses

Fund expenses consist of two components: (1) Support payments made to companies for providing discounted service to qualifying consumers in the Lifeline and Disabled programs and (2) administrative expenses. Support payments essentially replace lost revenue created by the discounts provided to subscribers within the Lifeline and Disabled programs. Future support payment projections will depend on subscriber quantities and the amount of Missouri USF support provided to these subscribers.

Subscriber quantities in the Lifeline and Disabled programs that receive Missouri USF support are shown below since 2018 to March 2022:





These graphs show subscriber quantities were declining and while there are months of sporadic increases and decreases, the quantities appear to have leveled out. As of March 2022 the total number of Lifeline and Disabled program subscribers was 3,169 and 306, respectively. Among the Lifeline program subscribers, 2,321 subscribers (73%) are classified as voice-only subscribers and receive up to \$18.75 in Missouri USF support and 848 subscribers (27%) have a bundled voice and qualifying broadband service and receive up to \$14.75 in Missouri USF support. Among the Disabled program subscribers, 280 subscribers (92%) are classified as voice-only subscribers and 26 subscribers (8%) have a bundled voice and qualifying broadband service. A closer look at subscriber quantities over time indicate voice-only subscribers are declining while bundled service subscribers are increasing but overall the total number of subscribers receiving Missouri USF support are declining at the rate of 29 subscribers per month.¹⁶ Despite this overall slight decline in subscribers Staff projections assume subscriber quantities remain stable at current levels to try and ensure fund expenses are not under-estimated. In addition, Staff's projections do not attempt to take into account some companies are appropriately seeking a smaller Missouri USF support amount than \$14.75 for bundled service subscribers.¹⁷

Fund administrative expenses consist of payments made to two outside parties who perform various fund services. These services are performed under two, competitively bid, Board approved contracts. One contract pertains to fund management services while the other contract is for an independent annual audit and tax preparation services. These expenses are paid on a quarterly basis; however, to simplify Staff projections fund administrative expenses are reflected on a monthly basis.¹⁸

Staff recommendation for Missouri USF support levels

Staff recommends the Missouri USF support level for Lifeline voice-only service increase from \$18.75 to \$24.00 if the FCC eliminates federal monthly subscriber support for Lifeline voice-only service on December 1, 2022. Should the FCC not proceed with this plan then Staff recommends Missouri USF support levels remain unchanged. Staff's recommendation is intended to prevent affected Lifeline voice-only subscribers from experiencing a rate increase. Overall, this recommendation will benefit most Lifeline subscribers supported by the Missouri USF because as previously indicated 73% of Lifeline subscribers benefiting from Missouri USF support are voice-only subscribers.

¹⁶ The Missouri USF Administrator started maintaining these records beginning in May 2020. Voice-only Lifeline subscriber quantities receiving \$18.75 in Missouri USF support have been declining at the rate of approximately 43 subscribers per month. In contrast, Lifeline bundled service subscribers receiving \$14.75 in Missouri USF support have been increasing at the rate of approximately 14 subscribers per month.

¹⁷ This situation occurs if a company needs to seek a smaller amount of per-subscriber Missouri USF support in order to ensure the total of all federal and state support does not exceed the monthly rate for service plus subscriber line charge. Four companies applied for MoUSF support that is less than the maximum \$14.75 amount by requesting amounts ranging from \$12.36 to \$13.77.

¹⁸ Fund administrative expenses are totaled for the year then divided by 12 months. New contracts were awarded in August 2021 and these expenses reflect the rates contained in the new contracts. The contracts are for one-year terms with the option to annually renew.

Staff further recommends the support for the Disabled Program and the Lifeline bundled service subscribers remain unchanged.

The timing of a decision to increase the Missouri USF support level for Lifeline voice-only service should provide as much advance notice as possible to enable companies to make billing system adjustments. Missouri's rules specify companies will be provided with 60 days advance notice for changes to the Missouri USF assessment. Staff recommends similar advance notice provided, if possible, for changes in Missouri USF support levels.¹⁹ If Missouri USF support is increased as recommended by Staff then companies should be given some flexibility to accommodate the change so a company can implement the change on December 1, 2022 or soon as possible after that date but before February 1, 2023.

Staff recommendation for the Missouri USF assessment

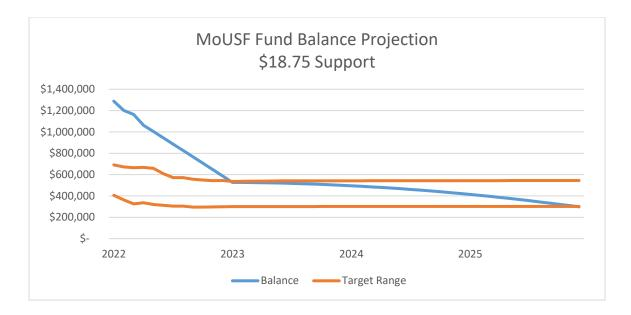
The Missouri USF can accommodate continued suspension of the Missouri USF assessment according to Staff's projections through December 2022, however the assessment then needs to be reinstated. Regardless of whether the Missouri Commission increases Missouri USF support for Lifeline voice-only service, the assessment suspension can be extended to December 31, 2022. The assessment will need to be reinstated in order to stabilize the fund balance at a level to recover five to nine months' worth of expenses. ²⁰ Staff projects the following assessment levels and date of implementation depending on the Board's decision regarding increasing Missouri USF support for Lifeline voice-only service:

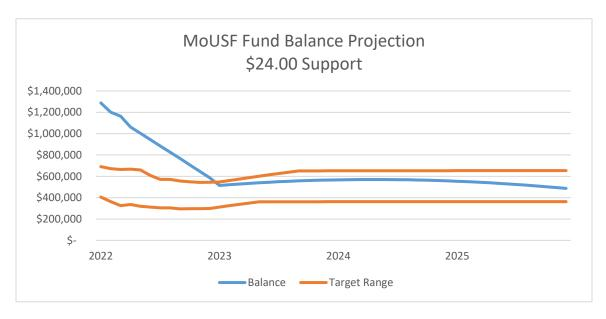
Board Action	Assessment Level	Date of reinstating Assessment
Maintain \$18.75	.0015	January 1, 2023
Increase to \$24.00	.0020	January 1, 2023

These projections are contained in Attachment A and B and also graphically shown below:

¹⁹ Advance notice is generally needed to make changes to consumer bills. In this instance, adjustments to consumer bills may not be ultimately necessary but uncertainty of federal or state support levels places companies in a difficult position.

²⁰ This desired range is based on prior guidance provided by the Missouri USF Board.





Timing Considerations

The Commission should invite interested parties to file comments. The comment deadline should be set so that the Board has access to any comments prior to a Missouri USF Board meeting where this matter is placed on the Board's agenda. The Board typically meets on a quarterly basis with its next meeting scheduled sometime in July. Ultimately the timing of a Missouri USF Board decision should be done to accommodate the issuance of a Missouri Commission order by September 30, 2022. Ideally the order should address all issues related to the Missouri USF but if a decision about reinstating the assessment is not

issued in the same order then November 2, 2022 is the deadline for a Commission order if the decision is to reinstate the assessment by January 1, 2023.²¹

Summary of Staff recommendations

- Extend the suspension of the MoUSF assessment through December 31, 2022.
- Increase Missouri USF support for Lifeline voice-only service from \$18.75 to \$24.00, effective December 1, 2022 on the condition the FCC eliminates federal support for these subscribers. Companies should be allowed flexibility to implement this increase on or after December 1, 2022 but no later than February 1, 2023.
- Maintain the existing \$24 support for the Disabled Program and the \$14.75 for Lifeline service with voice and broadband services.
- Reinstate the Missouri USF assessment on January 1, 2023. The assessment factor should be .0015 if Missouri USF support levels remain unchanged or .0020 if Missouri USF support for voice-only Lifeline service is increased.
- Seek comments from interested parties based on the timing considerations identified in this memo.

Attachment A: Projections for \$18.75 lifeline discount Attachment B: Projections for \$24.00 lifeline discount

²¹ Missouri Commission rule 20 CSR 4240-31.012(2) requires at least 60 days advance notice of an assessment change. If the assessment is reinstated on January 1, 2023 then a Commission order must be issued no later than Tuesday November 2, 2022.

Missouri USF

Proposed MoUSF Lif	eline Support Amount	\$18.75		
Assessment I	Rate 1/1/2023	0.0015		
Projections:	-0.61%	Monthly chan	ge in net jursidictional revenue	-7.30% Annual change
riojections.	0	Monthly chan	ge in subscriber projections	

		Red numbe	ers reflect ac	tuals Revent	100							Expense	ae						Target	Ralanca	 1
		NJR re	evenue		Revenue			~	Lifeline		Lifeline					1		Unadjusted	Target	barance	Comment
		(actual is s		Assessment Rate	(assessments + late	Interest	Lifeline Subscribers	Support Amount	Subscribers	Support Amount	Subscribers	Support Amount	Disabled Subscribers	Support Amount	Total Support	Administrative	Total Expenses	Balance	Low	High	Comment
Yea	Month	companies	s > \$24K)		fees)		Subscribers		Voice Only	Amount	w/Broadband	Amount	Subscribers		* *****						
	January February		-	0.10%	\$ 67,454 \$ 65,270	\$ 2,879 \$ 2,809	5,759	\$6.50 \$6.50					372	\$6.50 \$6.50	\$ 41,646 \$ 40,895	\$ 31,154	\$ 72,800 \$ 40,895	\$ 2,354,536 \$ 2,381,720		\$ 612,860 \$ 557,457	-
	March		-	0.10%	\$ 64,041	\$ 3,463	5,554	\$6.50					381	\$6.50	\$ 39,865	\$ -	\$ 39,865	\$ 2,409,149		\$ 518,034	
	April			0.10%	\$ 65,461	\$ 3,532	5,456	\$6.50					381	\$6.50	\$ 39,174	\$ -	\$ 39,174	\$ 2,438,968		\$ 463,308	
	May			0.10%	\$ 63,498	\$ 3,852	5,387	\$6.50					372	\$6.50	\$ 38,364	\$ 17,234	\$ 55,598	\$ 2,450,712	\$ 248,332	\$ 445,523	
2018	June July	\$ 711	1,485,969	0.10%	\$ 62,523 \$ 67,686	\$ 3,849 \$ 4,145	5,329	\$6.50 \$6.50					363	\$6.50 \$6.50	\$ 38,267 \$ 37,901	\$ - \$ 17,175	\$ 38,267 \$ 55.076	\$ 2,494,561 \$ 2,496,231	\$ 213,799 \$ 227,979	\$ 438,444 \$ 426,554	_
	August		-	0.10%	\$ 67,214	\$ 4,382	5,124	\$6.50					343	\$6.50	\$ 37,146	\$ -	\$ 37,146	\$ 2,518,478	\$ 225,260		
	September			0.10%	\$ 61,569	\$ 4,875	5,061	\$6.50					339	\$6.50	\$ 36,290	\$ -	\$ 36,290	\$ 2,562,716	\$ 222,376	\$ 415,110	
	October			0.10%	\$ 63,299	\$ 4,875	4,977	\$6.50					338 340	\$6.50	\$ 35,469	\$ 18,517	\$ 53,986	\$ 2,561,761	\$ 220,765		
	November December		-	0.10%	\$ 54,980 \$ 57,623	\$ 4,938 \$ 5,279	4,910 4,778	\$6.50 \$6.50					340	\$6.50 \$6.50	\$ 35,195 \$ 34,383	s -	\$ 35,195 \$ 34,383	\$ 2,605,280 \$ 2,619,878	\$ 217,693 \$ 197,000	\$ 390,596 \$ 385,114	-
	January			0.10%	\$ 65,993	\$ 5,390	4,645	\$6.50					330	\$6.50	\$ 34,088	\$ 37,107	\$ 71,195	\$ 2,647,608	\$ 71,195	\$ 71.195	
	February		Ē	0.10%	\$ 59,441	\$ 4,832	4,587	\$6.50					330	\$6.50	\$ 33,391	\$ -	\$ 33,391	\$ 2,650,949	\$ 104,586		
	March		_	0.10%	\$ 59,555	\$ 5,447	4,683	\$6.50					339	\$6.50	\$ 29,381		\$ 29,381	\$ 2,683,763		\$ 133,967	
	April May		-	0.10%	\$ 63,281 \$ 56,903	\$ 5,288 \$ 5,426	4,646 4,618	\$6.50 \$6.50					330	\$6.50 \$6.50	\$ 31,437 \$ 31,484	\$ 17,497	\$ 31,437 \$ 48,981	\$ 2,728,118 \$ 2,729,908		\$ 165,404 \$ 214,385	-
2019	June	e (1)	1,242,670	0.10%	\$ 56,247	\$ 4,976	4,560	\$6.50					327	\$6.50	\$ 31,479	\$ 11,471	\$ 31,479	\$ 2,758,652	\$ 174,669	\$ 245,864	
20	July	\$ 041	1,242,670	0.10%	\$ 60,893	\$ 4,979	4,525	\$6.50					322	\$6.50	\$ 31,291	\$ 17,497	\$ 48,788	\$ 2,775,834	\$ 190,066	\$ 294,652	
1	August	1	Ļ	0.10%	\$ 55,023 \$ 65,434	\$ 4,654	4,481	\$6.50					319	\$6.50	\$ 29,772		\$ 29,772		\$ 190,457		4
1	September October	1	ŀ	0.10%	\$ 65,434 \$ 61,760	\$ 4,465 \$ 4,118	4,390 4,343	\$6.50 \$6.50					314	\$6.50 \$6.50	\$ 30,965 \$ 29,990	\$ 18,887	\$ 30,965 \$ 48,877	\$ 2,857,256 \$ 2,875,572	\$ 189,985 \$ 189,881	\$ 355,389 \$ 333,071	-
1	November	1	F	0.10%	\$ 56,574	\$ 3,671	4,343	\$6.50					315	\$6.50	\$ 29,990 \$ 29,315	÷ 10,08/	\$ 29,315	\$ 2,875,572 \$ 2,887,487	\$ 189,881		1
	December			0.10%	\$ 58,676	\$ 3,812	3,769	\$6.50					297	\$6.50	\$ 28,351		\$ 28,351	\$ 2,931,778	\$ 167,280	\$ 327,965	
	January			0.00%	\$ 59,006	\$ 3,795	3,777		3,012	\$16.75	765	\$14.75	298	\$24.00	\$ 51,920	\$ 23,569	\$ 75,489	\$ 2,944,674	\$ 212,997	\$ 372,017	Assessment Suspended. Support
	February		Ļ	0.00%	\$ 4,337 \$ 678	\$ 3,562 \$ 1,259	3,575		2,758	\$16.75	807	\$14.75 \$14.75	292	\$24.00	\$ 31,808 \$ 42,101	\$ 14,000	\$ 31,808 \$ 56,101	\$ 2,905,960 \$ 2,851,796	\$ 213,840 \$ 221,064		-
	March April		F	0.00%	\$ 6/8 \$ 60		3,585		3,052	\$16.75 \$16.75	584	\$14.75	298	\$24.00 \$24.00	\$ 42,101 \$ 62,157	\$ 14,000	\$ 56,101 \$ 62,157	\$ 2,851,796 \$ 2,791,381			
	May		-	0.00%	\$ -	\$ 286	3,668		3,047	\$16.75	621	\$14.75	300	\$24.00	\$ 62,366	\$ 17,847	\$ 80,213			\$ 443,276	
2020	June	\$ 594	4,152,945	0.00%	\$ -	\$ 353	3,677		3,034	\$16.75	643	\$14.75	301	\$24.00	\$ 64,671		\$ 64,671	\$ 2,646,704		\$ 476,982	
5	July		· · ·	0.00%	\$ -	\$ 301	3,674 3,655		3,030 3,010	\$16.75 \$16.75	644 645	\$14.75 \$14.75	309	\$24.00 \$24.00	\$ 63,793 \$ 64,305	\$ 14,469	\$ 78,262 \$ 64,305	\$ 2,582,494	\$ 341,404 \$ 349,608		-
	August September		-	0.00%	\$ -	\$ 221 \$ 217	3,055		2.987	\$16.75	624	\$14.75	285	\$24.00	\$ 64,080		\$ 64,080	\$ 2,512,293 \$ 2,442,284	\$ 351,531	\$ 541,557	_
	October		Ē	0.00%	\$ 217	\$ 204	3,596		2,957	\$16.75	639	\$14.75	309	\$24.00	\$ 63,957		\$ 63,957	\$ 2,400,836			
	November		[0.00%	\$ 1,001	\$ 179	3,593		2,943	\$16.75	650	\$14.75	307	\$24.00	\$ 63,412	\$ 19,265	\$ 82,677	\$ 2,297,140		\$ 616,423	
-	December			0.00%	Ş -		3,582		2,922	\$16.75	660	\$14.75	307	\$24.00	\$ 63,004		\$ 63,004	\$ 2,234,296		\$ 623,326	Voice-only Lifeline sunnort
	January			0.00%	\$ -		3,548		2,900	\$18.75	648	\$14.75	301	\$24.00	\$ 63,167		\$ 63,167	\$ 2,194,748	,	\$ 624,336	increased.
	February		-	0.00%	<u>\$</u> -		3,524		2,876 2,864	\$18.75 \$18.75	648 661	\$14.75 \$14.75	303 305	\$24.00 \$24.00	\$ 65,400 \$ 67,428	\$ 38,041	\$ 103,441 \$ 67,428	\$ 2,090,009 \$ 2,000,590	\$ 376,246	\$ 647,564 \$ 650,321	
	March April		F	0.00%	\$ - \$ 25	\$ 34	3,525		2,804	\$18.75	676	\$14.75	305	\$24.00	\$ 67,097		\$ 67.097	\$ 2,000,590 \$ 1,933,573		\$ 639,156	
	May			0.00%	\$ 519	\$ 25	3,484		2,786	\$18.75	698	\$14.75	306	\$24.00	\$ 67,048	\$ 18,204	\$ 85,252	\$ 1,874,472	\$ 386,384	\$ 660,103	EBBP starts
2021	June	\$ 552	2,030,969	0.00%	\$ -	\$ 45	3,347		2,683	\$18.75	664	\$14.75	297	\$24.00	\$ 66,829		\$ 66,829	\$ 1,782,070		\$ 662,851	
	July August		F	0.00%	\$ - e	\$ 74	3,300		2,614	\$18.75 \$18.75	686	\$14.75 \$14.75	347	\$24.00 \$24.00	\$ 66,250 \$ 66,873		\$ 66,250 \$ 66,873	\$ 1,715,864	\$ 352,856 \$ 352,301	\$ 665,145 \$ 649,340	
	September		-	0.00%	ş - \$ -	\$ 64	2,994		2,300	\$18.75	569	\$14.75	276	\$24.00	\$ 109,495		\$ 109,495	\$ 1,593,548	\$ 394,699	\$ 695,831	
	October			0.00%	\$ 441		3,175		2,484	\$18.75	691	\$14.75	292	\$24.00	\$ 77,619	\$ 18,204	\$ 95,823	\$ 1,459,400			
	November		L	0.00%	<u>s</u> -	\$ 59 \$ 58	3,223		2,467 2,388	\$18.75	756	\$14.75	297 301	\$24.00	\$ 59,189	<u>s</u> -	\$ 59,189	\$ 1,399,844 \$ 1,323,013		\$ 684,236	
	January (2022			0.00%	\$ -	\$ 58	3,191		2,388	\$18.75	803	\$14.75	301	\$24.00	\$ 74,782	\$ -	\$ 74,782	\$ 1,323,013	\$ 406,162	\$ 691,590	
	total of these NJR	\$ 42	2,741,266	0.00%						\$18.75		\$14.75		\$24.00			\$ 66,650		\$ 405,939	\$ 691,143	Voice-only Lifeline support wasn't
	projected amounts is \$512,895,196)	+	,,=		s -	\$ 55	3,214		2,395		819		302		\$ 51,650	\$ 15,000		\$ 1,288,048			increased due to FCC not eliminating as planned.
	February		2,481,257	0.00%	\$ -	\$ 47	2,782		2,152	\$18.75	630	\$14.75	257	\$24.00	\$ 66,454	\$ -	\$ 66,454	\$ 1,201,265		\$ 672,345	
	March		2,222,829	0.00%	\$ -	\$ 50	3,169		2,321	\$18.75	848	\$14.75	306	\$24.00	\$ 58,639	s -	\$ 58,639	φ 1,105,772		\$ 664,155	_
12	April May		1,965,974	0.00%	<u></u> - <u></u>	\$ 45	3,169 3,169		2,321 2,321	\$18.75 \$18.75	848 848	\$14.75 \$14.75	306 306	\$24.00 \$24.00	\$ 38,342 \$ 51,726	\$ 30,650 \$ 7,304	\$ 68,992 \$ 59,030	\$ 1,062,304 \$ 1,003,274	\$ 335,517 \$ 319,765	\$ 666,897 \$ 659,054	-
2022	June		1,456,941		s - \$ -		3,169		2,321 2,321	\$18.75	848	\$14.75	306	\$24.00	\$ 51,726 \$ 51,726					\$ 608,588	1
1	July	\$ 41	1,204,744	0.00%	\$ -		3,169		2,321	\$18.75	848	\$14.75	306	\$24.00	\$ 51,726	\$ 7,304	\$ 59,030	\$ 885,215	\$ 304,720	\$ 571,795	1
1	August		0,954,082	0.00%	\$ - ¢		3,169		2,321	\$18.75	848	\$14.75	306	\$24.00	\$ 51,726		\$ 59,030 \$ 59,030	\$ 826,186		\$ 571,635	1
1	September October),704,945),457,323	0.00%	\$ - \$ -		3,169 3,169		2,321 2,321	\$18.75 \$18.75	848 848	\$14.75 \$14.75	306 306	\$24.00 \$24.00	\$ 51,726 \$ 51,726			\$ 767,156 \$ 706,987	\$ 295,148 \$ 296,288	\$ 555,883 \$ 549,402	+
1	November),211,208	0.00%	\$ -		3,169		2,321	\$18.75	848	\$14.75	306	\$24.00	\$ 51,726						1
L	December		9,966,590		\$ -		3,169		2,321	\$18.75		\$14.75	306	\$24.00	\$ 51,726					\$ 544,648	
																					Assessment Reinstated. FCC
1	January		9,723,459	0.15%	\$ -		3,169		2,321	\$18.75	848	\$14.75	306	\$24.00	\$ 51,726	\$ 8,444		\$ 526,478	\$ 299,708	\$ 535,826	eliminate voice-only support?
1	February March		9,481,808 9,241,627	0.15%	\$ 59,585 \$ 59,223		3,169 3,169		2,321 2,321	\$18.75 \$18.75	848 848	\$14.75 \$14.75	306 306	\$24.00 \$24.00	\$ 51,726 \$ 51,726			\$ 525,894 \$ 524,947		\$ 536,966 \$ 538,106	
1	April		9,241,627	0.15%	\$ 59,225 \$ 58,862		3,169		2,321	\$18.75	848	\$14.75	306	\$24.00	\$ 51,726 \$ 51,726				\$ 300,848 \$ 300,848		†
3	May	\$ 38	3,765,640	0.15%	\$ 58,504		3,169		2,321	\$18.75	848	\$14.75	306	\$24.00	\$ 51,726	\$ 8,444	\$ 60,170	\$ 521,975	\$ 300,848	\$ 540,386	1
202	June		8,529,815	0.1570	\$ 58,148		3,169		2,321	\$18.75	848	\$14.75	306	\$24.00	\$ 51,726			\$ 519,954			1
1	July	\$ 38	3,295,426	0.15%	\$ 57,795		3,169		2,321	\$18.75	848	\$14.75	306	\$24.00	\$ 51,726	\$ 8,444	\$ 60,170	\$ 517,579	\$ 300,848	\$ 541,526	1

				Rever	nnes								Expens	ies						Target H	Balance	
Yea	r Month	(actua	JR revenue al is sum of all anies > \$24K)	Assessment Rate	Re (assess	evenue sments + late fees)	Interest	Lifeline Subscribers	Support Amount	Lifeline Subscribers Voice Only	Support Amount	Lifeline Subscribers w/Broadband	Support Amount	Disabled Subscribers	Support Amount	Total Support	Administrative	Total Expenses	Unadjusted Balance	Low	High	Comment
	August	\$	38,062,462	0.15%	\$	57,443		3,169		2,321	\$18.75	848	\$14.75	306	\$24.00	\$ 51,726	\$ 8,444	\$ 60,170	\$ 514,853	\$ 300,848	\$ 541,526	
	September	\$	37,830,915	0.15%	\$	57,094		3,169		2,321	\$18.75	848	\$14.75	306	\$24.00	\$ 51,726	\$ 8,444	\$ 60,170	\$ 511,777 5	\$ 300,848	\$ 541,526	
	October	\$	37,600,777	0.15%	\$	56,746		3,169		2,321	\$18.75	848	\$14.75	306	\$24.00	\$ 51,726	\$ 8,587	\$ 60,313	\$ 508,211	\$ 300,991	\$ 541,669	
	November	\$	37,372,039	0.15%	\$	56,401		3,169		2,321	\$18.75	848	\$14.75	306	\$24.00	\$ 51,726	\$ 8,587	\$ 60,313	\$ 504,299	\$ 301,134	\$ 541,812	
	December	\$	37,144,693	0.15%	\$	56,058		3,169		2,321	\$18.75	848	\$14.75	306	\$24.00	\$ 51,726	\$ 8,587	\$ 60,313	\$ 500,045 5	\$ 301,277	\$ 541,955	
	January	\$	36,918,729	0.15%	\$	55,717		3,169		2,321	\$18.75	848	\$14.75	306	\$24.00	\$ 51,726	\$ 8,587	\$ 60,313	\$ 495,449	\$ 301,420	\$ 542,098	
	February	\$	36,694,140	0.15%	\$	55,378		3,169		2,321	\$18.75	848	\$14.75	306	\$24.00	\$ 51,726	\$ 8,587	\$ 60,313	\$ 490,515 5	\$ 301,563	\$ 542,241	
	March	\$	36,470,917	0.15%	\$	55,041		3,169		2,321	\$18.75	848	\$14.75	306	\$24.00	\$ 51,726	\$ 8,587	\$ 60,313	\$ 485,244 5	\$ 301,563	\$ 542,384	
	April	\$	36,249,053	0.15%	\$	54,706		3,169		2,321	\$18.75		\$14.75	306				\$ 60,313			\$ 542,527	
	May	\$	36,028,538	0.15%	\$	54,374		3,169		2,321	\$18.75		\$14.75	306				\$ 60,313		\$ 301,563		
24	June	\$	35,809,364	0.15%	\$	54,043		3,169		2,321	\$18.75		\$14.75	306			\$ 8,587	\$ 60,313		\$ 301,563	\$ 542,813	
20	July	\$	35,591,524	0.15%	\$	53,714		3,169		2,321	\$18.75	0.0	\$14.75	306				\$ 60,313	+		\$ 542,813	
	August	\$	35,375,009	0.15%	\$	53,387		3,169		2,321	\$18.75	848	\$14.75	306			\$ 8,587	\$ 60,313		\$ 301,563	\$ 542,813	
	September	\$	35,159,811	0.15%	\$	53,063		3,169		2,321	\$18.75	848	\$14.75	306				\$ 60,313			\$ 542,813	
	October	\$	34,945,922	0.15%	\$	52,740		3,169		2,321	\$18.75	0.0	\$14.75	306				\$ 60,458		\$ 301,708	\$ 542,958	
	November	\$	34,733,334	0.15%	\$	52,419		3,169		2,321	\$18.75	848	\$14.75	306				\$ 60,458		\$ 301,853	\$ 543,103	
	December	\$	34,522,040	0.15%	\$	52,100		3,169		2,321	\$18.75		\$14.75	306				,		,	\$ 543,248	
	January	\$	34,312,031	0.15%	\$	51,783		3,169		2,321	\$18.75		\$14.75	306							\$ 543,393	
	February	\$	34,103,299	0.15%	\$	51,468		3,169		2,321	\$18.75		\$14.75	306						\$ 302,288	\$ 543,538	
	March	\$	33,895,837	0.15%	\$	51,155		3,169		2,321	\$18.75	848	\$14.75	306						,	\$ 543,683	
	April	\$	33,689,638	0.15%	\$	50,844		3,169		2,321	\$18.75	0.0	\$14.75	306				\$ 60,458	*		\$ 543,828	
	May	\$	33,484,692	0.15%	\$	50,534		3,169		2,321	\$18.75	848	\$14.75	306			\$ 8,732	\$ 60,458		\$ 302,288	\$ 543,973	
325	June	\$	33,280,994	0.15%	\$	50,227		3,169		2,321	\$18.75		\$14.75	306				\$ 60,458		\$ 302,288	\$ 544,118	
2	July	\$	33,078,534	0.15%	\$	49,921		3,169		2,321	\$18.75		\$14.75	306						\$ 302,288	\$ 544,118	
1	August	\$	32,877,307	0.15%	\$	49,618		3,169		2,321	\$18.75	848	\$14.75	306						\$ 302,288	\$ 544,118	
1	September	\$	32,677,303	0.15%	\$	49,316		3,169		2,321	\$18.75	0.0	\$14.75	306				4 00,100	+	\$ 302,288	\$ 544,118	
1	October	\$	32,478,516	0.15%	5	49,016		3,169		2,321	\$18.75	848	\$14.75	306			\$ 8,732	\$ 60,458		\$ 302,288	\$ 544,118	
1	November	\$	32,280,938	0.15%	\$	48,718		3,169		2,321	\$18.75	848	\$14.75	306						\$ 302,288	\$ 544,118	
	December	\$	32,084,563	0.15%	\$	48,421		3,169		2,321	\$18.75	848	\$14.75	306	\$24.00	\$ 51,726	\$ 8,732	\$ 60,458	\$ 298,073 5	\$ 302,288	\$ 544,118	

Missouri USF

Proposed MoUSF Lif	eline Support Amount	\$24.00	
Assessment	Rate 1/1/2023	0.0020	
	0.61%	Monthly chan	ge in net jurgidiction

 0.61%
 Monthly change in net jursidictional revenue
 -7.30%
 Annual change

 0
 Monthly change in subscriber projections
 -7.30%
 Annual change
 Projections:

		Red numbers reflect actuals																			
-		N	ID	Reven					T if line		T : 6-11	Expen	ses					Unadjusted	Target I	Balance	+
		(actua	JR revenue al is sum of all	Assessment Rate	Revenue (assessments + late	Interest	Lifeline Subscribers	Support Amount	Lifeline Subscribers	Support Amount	Lifeline Subscribers	Support Amount	Disabled Subscribers	Support Amount	Total Support	Administrative	Total Expenses	Balance	Low	High	Comment
Ye	ar Month	comp	anies > \$24K)		fees)		Subscribers		Voice Only	Amount	w/Broadband	Amount	Subscribers								
	January February	-		0.10%	\$ 67,454 \$ 65,270	\$ 2,879 \$ 2,809	5,759	\$6.50 \$6.50					372	\$6.50 \$6.50	\$ 41,646 \$ 40,895	\$ 31,154	\$ 72,800 \$ 40,895	\$ 2,354,536	\$ 269,992 \$ 265,540	\$ 612,860 \$ 557,457	-
	March			0.10%	\$ 64,041	\$ 3,463	5,554	\$6.50					375	\$6.50	\$ 39,865	s -	\$ 39,865	\$ 2,409,149		\$ 518,034	
	April			0.10%	\$ 65,461	\$ 3,532	5,456	\$6.50					381	\$6.50	\$ 39,174	\$ -	\$ 39,174	\$ 2,438,968	\$ 234,684		
~	May	-		0.10%	\$ 63,498 \$ 62,523	\$ 3,852 \$ 3,849	5,387	\$6.50 \$6.50					372	\$6.50 \$6.50	\$ 38,364 \$ 38,267	\$ 17,234	\$ 55,598 \$ 38,267	\$ 2,450,712 \$ 2,494,561	\$ 248,332 \$ 213,799	\$ 445,523 \$ 438,444	
2018	June Julv	\$	711,485,969	0.10%	\$ 62,523 \$ 67,686	\$ 3,849	5,329	\$6.50					363	\$6.50	\$ 38,267 \$ 37,901	\$ - \$ 17,175	\$ 38,267 \$ 55,076	\$ 2,494,561 \$ 2,496,231	\$ 213,799 \$ 227,979	\$ 438,444 \$ 426,554	
	August			0.10%	\$ 67,214	\$ 4,382	5,124	\$6.50					343	\$6.50	\$ 37,146	\$ -	\$ 37,146	\$ 2,518,478		\$ 420,770	
	September			0.10%	\$ 61,569	\$ 4,875	5,061	\$6.50					339	\$6.50	\$ 36,290	\$ -	\$ 36,290			\$ 415,110	
	October November	-		0.10%	\$ 63,299 \$ 54,980	\$ 4,875 \$ 4,938	4,977 4,910	\$6.50 \$6.50					338 340	\$6.50 \$6.50	\$ 35,469 \$ 35,195	\$ 18,517	\$ 53,986 \$ 35,195		\$ 220,765 \$ 217,693	\$ 396,296 \$ 390,596	-
	December			0.10%	\$ 57,623	\$ 5,279	4,910	\$6.50					340	\$6.50	\$ 34,383	s -	\$ 34,383		\$ 197,000	\$ 385,114	
	January			0.10%	\$ 65,993	\$ 5,390	4,645	\$6.50					330	\$6.50	\$ 34,088	\$ 37,107	\$ 71,195	\$ 2,647,608	\$ 71,195	\$ 71,195	
	February			0.10%	\$ 59,441	\$ 4,832	4,587	\$6.50					330	\$6.50	\$ 33,391	\$-	\$ 33,391	\$ 2,650,949	\$ 104,586	\$ 104,586	
	March April	-		0.10%	\$ 59,555 \$ 63,281	\$ 5,447 \$ 5,288	4,683	\$6.50 \$6.50					339	\$6.50 \$6.50	\$ 29,381 \$ 31,437		\$ 29,381 \$ 31,437	\$ 2,683,763 \$ 2,728,118	\$ 133,967 \$ 165,404	\$ 133,967 \$ 165,404	-
	May			0.10%	\$ 56,903	\$ 5,426	4,618	\$6.50					330	\$6.50	\$ 31,484	\$ 17,497	\$ 48,981	\$ 2,729,908	\$ 214,385	\$ 214,385	
2019	June	\$	641,242,670	0.10%	\$ 56,247	\$ 4,976	4,560	\$6.50					327	\$6.50	\$ 31,479		\$ 31,479	\$ 2,758,652	\$ 174,669	\$ 245,864	
5		1		0.10%	\$ 60,893 \$ 55,023	\$ 4,979 \$ 4,654	4,525	\$6.50 \$6.50					322 319	\$6.50 \$6.50	\$ 31,291 \$ 29,772	\$ 17,497	\$ 48,788 \$ 29,772	\$ 2,775,834 \$ 2,804,650	\$ 190,066 \$ 100.457	\$ 294,652 \$ 324,424	
	August September	-		0.10%	\$ 65,434	\$ 4,654	4,481	\$6.50					319	\$6.50	\$ 29,112 \$ 30,965		\$ 29,772 \$ 30,965	\$ 2,804,650 \$ 2,857,256	\$ 190,457 \$ 189,985	\$ 324,424	-
	October			0.10%	\$ 61,760	\$ 4,118	4,343	\$6.50					315	\$6.50	\$ 29,990	\$ 18,887	\$ 48,877	\$ 2,875,572	\$ 189,881	\$ 333,071	
	November	-		0.10%	\$ 56,574	\$ 3,671	4,182	\$6.50					301	\$6.50	\$ 29,315		\$ 29,315			\$ 328,995	
-	December			0.10%	\$ 58,676 \$ 59,006	\$ 3,812 \$ 3,795	3,769	\$6.50	3.012	\$16.75	765	\$14.75	297 298	\$6.50 \$24.00	\$ 28,351 \$ 51,920	\$ 23,569	\$ 28,351 \$ 75,489	\$ 2,931,778 \$ 2,944,674		\$ 327,965 \$ 372,017	Assessment Suspended. Support
	January February			0.00%	\$ 4,337	\$ 3,562	3,575		2,758	\$16.75	807	\$14.75	292	\$24.00	\$ 31,808	\$ 25,507	\$ 31,808	\$ 2,905,960		\$ 354,844	Increased
	March			0.00%	\$ 678	\$ 1,259	3,585		2,929	\$16.75	656	\$14.75	298	\$24.00	\$ 42,101	\$ 14,000	\$ 56,101	\$ 2,851,796	\$ 221,064	\$ 379,466	
	April May	-		0.00%	\$ 60	\$ 351 \$ 286	3,636 3,668		3,052 3,047	\$16.75 \$16.75	584 621	\$14.75	299 300	\$24.00 \$24.00	\$ 62,157 \$ 62,366	\$ 17,847	\$ 62,157 \$ 80,213	\$ 2,791,381 \$ 2,739,520	\$ 253,906 \$ 305,768	\$ 392,835 \$ 443,276	
20			504 152 045	0.00%	3 - S -	\$ 353	3,608		3,047	\$16.75	643	\$14.75	300	\$24.00	\$ 64,671	3 17,047	\$ 64,671	\$ 2,646,704	\$ 294,950	\$ 476,982	
2020	July	3	594,152,945	0.00%	\$ -	\$ 301	3,674		3,030	\$16.75	644	\$14.75	309	\$24.00	\$ 63,793	\$ 14,469	\$ 78,262	\$ 2,582,494	\$ 341,404	\$ 506,367	
	August	-		0.00%	\$ - \$ 240	\$ 221	3,655		3,010	\$16.75	645	\$14.75	329	\$24.00	\$ 64,305		\$ 64,305	\$ 2,512,293	\$ 349,608	\$ 541,357	
	September October	-		0.00%	\$ 240 \$ 217	\$ 217 \$ 204	3,611		2,987	\$16.75 \$16.75	624 639	\$14.75 \$14.75	285 309	\$24.00 \$24.00	\$ 64,080 \$ 63,957		\$ 64,080 \$ 63,957	\$ 2,442,284 \$ 2,400,836	\$ 351,531 \$ 335,275	\$ 577,086 \$ 565,554	-
	November			0.00%	\$ 1,001	\$ 179	3,593		2,943	\$16.75	650	\$14.75	307	\$24.00	\$ 63,412	\$ 19,265	\$ 82,677	\$ 2,297,140	\$ 353,281	\$ 616,423	
	December			0.00%	\$ -		3,582		2,922	\$16.75	660	\$14.75	307	\$24.00	\$ 63,004		\$ 63,004	\$ 2,234,296	\$ 338,024	\$ 623,326	
	January (2021 total of these NJR			0.00%	s -		3,548		2,900	\$18.75	648	\$14.75	301	\$24.00	\$ 63,167		\$ 63,167	\$ 2,194,748	\$ 336,885	\$ 624,336	Voice-only Lifeline support
	projected amounts is \$553,570,701)																				increased.
	February	-		0.00%	\$ -		3,524		2,876	\$18.75	648	\$14.75	303 305	\$24.00	\$ 65,400 \$ 67,428	\$ 38,041	\$ 103,441	\$ 2,090,009		\$ 647,564	
	March April	-		0.00%	\$ - \$ 25	\$ 34	3,525		2,864	\$18.75 \$18.75	661 676	\$14.75 \$14.75	305	\$24.00 \$24.00	\$ 67,428 \$ 67,097		\$ 67,428 \$ 67,097	\$ 2,000,590 \$ 1,933,573	\$ 3/9,/1/ \$ 364,136	\$ 650,321 \$ 639,156	-
2021		s	552,030,969	0.00%	\$ 519		3,484		2,786	\$18.75	698	\$14.75	306	\$24.00	\$ 67,048	\$ 18,204	\$ 85,252	\$ 1,874,472		\$ 660,103	EBBP starts
20	June	- T		0.00%	\$ -	\$ 45	3,347		2,683	\$18.75	664	\$14.75	297	\$24.00	\$ 66,829		\$ 66,829	\$ 1,782,070	\$ 390,047	\$ 662,851	
	July August	-		0.00%	<u>s</u> .	\$ 74 \$ 79	3,300 3,281		2,614 2,566	\$18.75 \$18.75	686 715	\$14.75 \$14.75	347 301	\$24.00 \$24.00	\$ 66,250 \$ 66,873		\$ 66,250 \$ 66,873	\$ 1,715,864 \$ 1,633,862	\$ 352,856 \$ 352,301	\$ 665,145 \$ 649,340	
	September			0.00%	\$ -	\$ 64	2,994		2,425	\$18.75	569	\$14.75	276	\$24.00	\$ 109,495		\$ 109,495		\$ 394,699	\$ 695,831	
	October			0.00%	\$ 441		3,175		2,484	\$18.75	691	\$14.75	292	\$24.00	\$ 77,619	\$ 18,204	\$ 95,823			\$ 728,488	
	November December	-		0.00%	<u>s</u> -	\$ 59 \$ 58	3,223 3,191		2,467 2,388	\$18.75 \$18.75	756 803	\$14.75 \$14.75	297	\$24.00 \$24.00	\$ 59,189 \$ 74,782	\$ - \$	\$ 59,189 \$ 74,782	\$ 1,399,844 \$ 1,323,013		\$ 684,236 \$ 691,590	-
-	January (2022	1		0.0070	.	4 J0	5,171		2,300	\$10.75	005	\$14.75	501	\$24.00	φ 14,102	÷	\$ 14,102	\$ 1,525,015	3 400,102	\$ 071,570	
	total of these NJR	\$	42,741,266	0.00%						\$18.75		\$14.75		\$24.00			\$ 66,650		\$ 405,939	\$ 691,143	Voice-only Lifeline support wasn't increased due to FCC not
	projected amounts is \$512 895 196)				\$ -	\$ 55	3,214		2,395		819		302		\$ 51,650	\$ 15,000		\$ 1,288,048			eliminating as planned.
	February	\$	42,481,257		<u>\$</u> -	\$ 47 \$ 50	2,782		2,152	\$18.75 \$18.75	630 848	\$14.75	257 306	\$24.00	\$ 66,454		\$ 66,454 \$ 58,639	\$ 1,201,265		\$ 672,345	
	March April	\$	42,222,829 41,965,974	0.00%	s -	\$ 50	3,169 3,169		2,321 2,321	\$18.75	848	\$14.75 \$14.75	306	\$24.00 \$24.00	\$ 58,639 \$ 38,342	\$ 30,650	\$ 58,639 \$ 68,992	\$ 1,163,992 \$ 1,062,304	\$ 335,517	\$ 664,155 \$ 666,897	
2022		\$	41,710,681	0.00%	\$ -		3,169		2,321	\$18.75	848	\$14.75	306	\$24.00	\$ 51,726			\$ 1,003,274	\$ 319,765	\$ 659,054	
20	sunc	\$	41,456,941	0.00%	s -		3,169		2,321	\$18.75	848	\$14.75	306	\$24.00	\$ 51,726			\$ 944,245	\$ 312,144 \$ 204,720	\$ 608,588	4
	July August	\$ \$	41,204,744 40,954,082	0.00%	s -		3,169 3,169		2,321 2,321	\$18.75 \$18.75	848 848	\$14.75 \$14.75	306 306	\$24.00 \$24.00	\$ 51,726 \$ 51,726			\$ 885,215 \$ 826,186	\$ 304,720 \$ 305,110	\$ 571,795 \$ 571,635	1
	September	\$	40,704,945	0.00%	\$ -		3,169		2,321	\$18.75	848	\$14.75	306	\$24.00	\$ 51,726	\$ 7,304		\$ 767,156	\$ 295,148	\$ 555,883	1
	October	\$	40,457,323		s -		3,169		2,321	\$18.75	848	\$14.75	306		\$ 51,726					\$ 549,402	Assessment Reinstated.
	November December	\$	40,211,208 39,966,590	0.00%	\$ - \$ -		3,169 3,169		2,321 2,321	\$18.75 \$18.75	848 848	\$14.75 \$14.75	306 306	\$24.00 \$24.00	\$ 51,726 \$ 51,726				\$ 297,428 \$ 298,568	\$ 543,118 \$ 544,648	1
	Becchioer	φ	57,700,590	0.0070	÷ -		5,109		2,321	\$10.75	0+0	\$1 4 .75	300	\$24.00	φ 51,720	÷ 0,444	\$ 00,170	÷ 500,040	\$ 270,500	\$ 544,040	1
	January	\$	39,723,459	0.20%	ş -		3,169		2,321	\$24.00	848	\$14.75	306	\$24.00	\$ 63,911	\$ 8,444	\$ 72,355	\$ 514,293	\$ 311,893	\$ 548,011	Assessment Reinstated. FCC eliminate voice-only support?
	February	\$	39,481,808	0.20%	\$ 79,447		3,169		2,321	\$24.00	848	\$14.75	306	\$24.00	\$ 63,911	\$ 8,444		\$ 521,385	\$ 325,218	\$ 561,336	1
	March April	\$	39,241,627 39,002,907	0.20%	\$ 78,964 \$ 78,483		3,169 3,169		2,321 2,321	\$24.00 \$24.00	848 848	\$14.75 \$14.75	306 306	\$24.00 \$24.00	\$ 63,911 \$ 63,911			\$ 527,994 \$ 534,122	\$ 337,403 \$ 349,589		4
	Maria	\$	39,002,907 38,765,640	0.20%	\$ 78,006		3,169		2,321	\$24.00	848	\$14.75	306		\$ 63,911					\$ 601,312	1
. 14																					-

			Reven	ues							Target B	Balance								
Ye	ear Month	NJR revenue (actual is sum of all companies > \$24K)	Assessment Rate	Revenue (assessments + late fees)	Interest	Lifeline Subscribers	Support Amount	Lifeline Subscribers Voice Only	Support Amount	Lifeline Subscribers w/Broadband	Support Amount	Disabled Subscribers	Support Amount	Total Support	Administrative	Total Expenses	Unadjusted Balance	Low	High	Comment
8	June	\$ 38,529,815	0.20%	\$ 77,531		3,169		2,321	\$24.00	848	\$14.75	306	\$24.00	\$ 63,911	\$ 8,444	\$ 72,355	\$ 544,950	\$ 361,774	\$ 614,637	
6	July	\$ 38,295,426	0.20%	\$ 77,060		3,169		2,321	\$24.00	848	\$14.75	306	\$24.00	\$ 63,911	\$ 8,444	\$ 72,355	\$ 549,655	361,774	\$ 626,822	
	August	\$ 38,062,462	0.20%	\$ 76,591		3,169		2,321	\$24.00	848	\$14.75	306	\$24.00	\$ 63,911	\$ 8,444	\$ 72,355	\$ 553,891	\$ 361,774	\$ 639,008	
	September	\$ 37,830,915	0.20%	\$ 76,125		3,169		2,321	\$24.00	848	\$14.75	306	\$24.00	\$ 63,911	\$ 8,444	\$ 72,355	\$ 557,661	\$ 361,774	\$ 651,193	
	October	\$ 37,600,777	0.20%	\$ 75,662		3,169		2,321	\$24.00	848	\$14.75	306	\$24.00	\$ 63,911	\$ 8,587	\$ 72,498	\$ 560,825	\$ 361,917	\$ 651,336	
	November	\$ 37,372,039	0.20%	\$ 75,202		3,169		2,321	\$24.00	848	\$14.75	306			\$ 8,587	\$ 72,498	\$ 563,529	\$ 362,060	\$ 651,479	
	December	\$ 37,144,693	0.20%	\$ 74,744		3,169		2,321	\$24.00	848	\$14.75	306	\$24.00	\$ 63,911		\$ 72,498	\$ 565,775	\$ 362,203	\$ 651,622	
	January	\$ 36,918,729	0.20%	\$ 74,289		3,169		2,321	\$24.00	848	\$14.75	306	\$24.00	\$ 63,911	\$ 8,587	\$ 72,498	\$ 567,567	\$ 362,346	\$ 651,765	
	February	\$ 36,694,140	0.20%	\$ 73,837		3,169		2,321	\$24.00	848	\$14.75	306			\$ 8,587	\$ 72,498	\$ 568,907	\$ 362,489	\$ 651,908	
	March	\$ 36,470,917	0.20%	\$ 73,388		3,169		2,321	\$24.00	848	\$14.75	306			\$ 8,587	\$ 72,498	\$ 569,797	\$ 362,489	\$ 652,051	
	April	\$ 36,249,053	0.20%	\$ 72,942		3,169		2,321	\$24.00	848	\$14.75	306				\$ 72,498	\$ 570,241	\$ 362,489	\$ 652,194	
	May	\$ 36,028,538	0.20%	\$ 72,498		3,169		2,321	\$24.00	848	\$14.75	306				\$ 72,498	\$ 570,242	\$ 362,489	\$ 652,337	
ŝ	June	\$ 35,809,364	0.20%	\$ 72,057		3,169		2,321	\$24.00	848	\$14.75	306				\$ 72,498	\$ 569,801	\$ 362,489	\$ 652,480	
2	5 July	\$ 35,591,524	0.20%	\$ 71,619		3,169		2,321	\$24.00	848	\$14.75	306	4=1100			\$ 72,498	\$ 568,922	\$ 362,489	\$ 652,480	
	August	\$ 35,375,009	0.20%	\$ 71,183		3,169		2,321	\$24.00	848	\$14.75	306			\$ 8,587	\$ 72,498	\$ 567,607	\$ 362,489	\$ 652,480	
	September	\$ 35,159,811	0.20%	\$ 70,750		3,169		2,321	\$24.00	848	\$14.75	306				\$ 72,498	\$ 565,859	\$ 362,489	\$ 652,480	
	October	\$ 34,945,922	0.20%	\$ 70,320		3,169		2,321	\$24.00	848	\$14.75	306				\$ 72,643	\$ 563,536	362,634	\$ 652,625	
	November	\$ 34,733,334	0.20%	\$ 69,892		3,169		2,321	\$24.00	848	\$14.75	306				\$ 72,643	\$ 560,785	362,779	\$ 652,770	
	December	\$ 34,522,040	0.20%	\$ 69,467		3,169		2,321	\$24.00	848	\$14.75	306					\$ 557,609	362,924	\$ 652,915	
	January	\$ 34,312,031	0.20%	\$ 69,044		3,169		2,321	\$24.00	848	\$14.75	306						\$ 363,069	\$ 653,060	
	February	\$ 34,103,299	0.20%	\$ 68,624		3,169		2,321	\$24.00	848	\$14.75	306					\$ 549,992	363,214		
	March	\$ 33,895,837	0.20%	\$ 68,207		3,169		2,321	\$24.00	848	\$14.75	306	42 1100				\$ 545,556	\$ 363,214		
	April	\$ 33,689,638	0.20%	\$ 67,792		3,169		2,321	\$24.00	848	\$14.75	306					\$ 540,705	505,214		
	May	\$ 33,484,692	0.20%	\$ 67,379		3,169		2,321	\$24.00	848	\$14.75	306				\$ 72,643	\$ 535,441	363,214		
ŝ	June	\$ 33,280,994	0.20%	\$ 66,969		3,169		2,321	\$24.00	848	\$14.75	306				\$ 72,643	\$ 529,768	363,214		
ć	July	\$ 33,078,534	0.20%	\$ 66,562		3,169		2,321	\$24.00	848	\$14.75	306				\$ 72,643	\$ 523,687	363,214	\$ 653,785	
	August	\$ 32,877,307	0.20%	\$ 66,157 \$ 65,755		3,169		2,321	\$24.00	848	\$14.75	306				\$ 72,643	\$ 517,201	363,214	\$ 653,785	
	September	\$ 32,677,303	0.20%	\$ 05,755		3,169		2,321	\$24.00	848	\$14.75	306	42 1100			\$ 72,643	\$ 510,313	363,214		
	October	\$ 32,478,516 \$ 32,280,938	0.20%	\$ 65,355 \$ 64,957		3,169		2,321 2,321	\$24.00 \$24.00	848	\$14.75 \$14.75	306	+=		\$ 8,732 \$ 8,732	\$ 72,643 \$ 72.643	\$ 503,025 \$ 495,339	363,214 363,214	\$ 653,785	
	November		0.20%	\$ 64,957 \$ 64,562		3,169		2,321 2.321	\$24.00 \$24.00	848	\$14.75	306	4=1100				\$ 495,339 \$ 487,259	5 363,214 5 363,214	\$ 653,785	
	December	\$ 32,084,563	0.20%	\$ 64,562	1	3,169		2,321	\$24.00	848	\$14.75	306	\$24.00	\$ 63,911	\$ 8,732	\$ 72,643	\$ 487,259	5 563,214	\$ 653,785	