Public Version

BEFORE THE PUBLIC SERVICE COMMISSION OF THE STATE OF MISSOURI

In the Matter of Evergy Metro, Inc. d/b/a Evergy) Missouri Metro's 2021 Triennial Compliance Filing) Pursuant to 20 CSR 4240-22)	File No. EO-2021-0035
In the Matter of Evergy Missouri West, Inc. d/b/a) Evergy Missouri West's 2021 Triennial Compliance) Filing Pursuant to 20 CSR 4240-22)	File No. EO-2021-0036

NOTICE

COME NOW, Evergy Metro, Inc. d/b/a Evergy Missouri Metro ("Evergy MO Metro") and Evergy Missouri West, Inc. d/b/a Evergy Missouri West ("Evergy MO West") (collectively, the "Company") and respectfully state as follows to the Missouri Public Service Commission ("Commission"):

1. On March 26, 2021, the Company held a meeting with stakeholders which included a presentation, attached hereto as **CONFIDENTIAL Exhibit A**.

WHEREFORE, the Company respectfully request the Commission take notice of the attached.

Respectfully submitted,

|s| Robert J. Hack

Robert J. Hack, #36496 Roger W. Steiner, #39586 Evergy, Inc. 1200 Main Street Kansas City, MO 64105 Phone: (816) 556-2791

Phone: (816) 556-2314
Fax: (816) 556-2787
rob.hack@evergy.com
roger.steiner@evergy.com

ATTORNEYS FOR EVERGY MISSOURI METRO AND EVERGY MISSOURI WEST

CERTIFICATE OF SERVICE

I hereby certify that copies of the foregoing have been mailed, hand-delivered, transmitted by facsimile or electronically mailed to all counsel of record this 29th day of March 2021.

Roger W. Steiner

Roger W. Steiner



IRP Stakeholder Meeting

March 26th, 2021





- Update on IRP Development Progress
- Inputs & Assumptions Update
 - Documentation Provided
 - Load Forecast Summary
 - Updated Request for Proposal (RFP)
- Alternative Resource Plans Modeled To-Date
- Uncertain Factors & Scenarios Update
- Preliminary Revenue Requirement Results
- Preferred Plan Selection Framework
- Next Steps



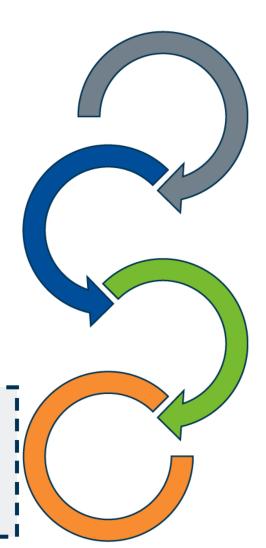
Triennial IRP Development Timeline

Gathering Input

July: Stakeholder meeting to discuss modeling assumptions / inputs

Reviewing Results

Q1 2021: Review updated results and distribute draft volumes .030 to .050



Refining Assumptions and Inputs

Early April: 2020 Annual **Update Stakeholder Meeting** to introduce process

Conducting Analysis

Late Q3 – Early Q1: Stakeholder meeting(s) to discuss preliminary results

- October 19th: Initial review of preliminary results
- December 16th: Additional stakeholder meeting to review next round of results
- January 21st: Demand-Side (Electrification, DSM, Behindthe-Meter solar & storage) Focused Discussion
- As Needed: Topical meetings with specific stakeholders on comments received



Recap of Engagement To-Date

Gathering Input

July 2020

Reviewed key input assumptions and provided overview of analytical process

Received stakeholder feedback on assumptions and inputs


Reviewing Results

March 2021¹

Providing additional preliminary modeling results

Submitting draft documentation for key inputs

> Receiving final pre-filing stakeholder feedback



Refining Assumptions and Inputs

April 2020

Reviewed 2020 Annual Update findings

Provided overview of stakeholder process for 2021 Triennial

Conducting Analysis

October, December 2020 January 2021

Provided confidential input assumptions and expected modeling scenarios

Reviewed 2 rounds of early ARP

Provided details on electrification. behind-the-meter solar and storage, and DSM studies

Received stakeholder feedback on inputs, scenarios, and ARPs



Overall Analytical Process

Gather Inputs & Assumptions

Develop **Alternative Resource Plans** (ARPs)

Test Critical Uncertain Factors & Create Scenarios

Model Revenue Requirement & Other Key Metrics

Select Preferred Plan

Load Forecasts Low, Mid, High, Electrification

> **Fuel Forecasts** Nat Gas, Coal, Fuel Oil

DSM Forecasts Maximum and Realistic Potential

New Generation Capital, O&M, Operational info

Existing Generation Capital, O&M, Operational info

ARPs include combinations of unit retirements, unit additions, DSM levels

> **Evergy Combined** 50 ARPs

> > **Evergy Metro** 10 ARPs

Evergy MO West 6 ARPs

Combinations of Critical Uncertain Factors analyzed - currently 27 total combinations:

> Load Low, Mid, High

> **Nat Gas** Low, Mid, High

CO Low, Mid, High

20-Year Net Present Revenue Requirement (NPVRR) calculation of ARPs for each of the 27 scenarios

ARP providing lowest **NPVRR** across scenarios is generally selected as the Preferred Plan.

Higher NPVRR ARP can be selected but decision must be supported

Public Exhibit A Page 6 of 49

Gather Inputs & Assumptions

Laura Becker Al Bass



Public Exhibit A Page 7 of 49



Draft Documentation Provided

- 4 CSR 240-22.030: Load Analysis and Load Forecasting
- 4 CSR 240-22.040: Supply-Side Resource Analysis
- 4 CSR 240-22.045: Transmission and Distribution Analysis
- 4 CSR 240-22.050: Demand-Side Resource Analysis

Public Exhibit A Page 8 of 49



Changes in Inputs to Load Forecasting Models

- Historical data for customers, kwh and \$/kwh: June 2020
- DOE forecasts of appliance and equipment saturations and kwh/unit: Updated 2020
- Class models in the 2021 Metro and MO West filing are the same as the 2018 filing.
- The Company also re-evaluated the elasticities (price, output, household income, household size) used in the models and adjusted them to improve the model fit as applicable.
- EPRI electric vehicle adoption projections in the 2021 Triennial filing are updated from the 2018 filing.
- EIA West North Central end-use saturations were calibrated to the Metro and MO West 2020 appliance saturation survey and C&I saturation survey results.
- End-use intensity estimates from the EIA West North Central division were calibrated to the conditional demand outputs from the 2020 Metro and MO West potential study.
- An electrification adoption scenario was layered onto the high case energy and peak forecasts to produce a high case electrification scenario.



Net System Input and Peak Forecast – Evergy Metro





Evergy Metro Historical and Comparison of Mid-Case Forecasts of Net System Input, Excluding DSM Forecasted Impact



Evergy Metro Historical and Comparison of Mid-Case Forecasts of Demand, Excluding DSM Forecasted Impact






Net System Input and Peak Forecast – Evergy MO West





Evergy MO West Historical and Comparison of Mid-Case Forecasts of Net System Input, Excluding DSM Forecasted Impact





Evergy MO West Historical and Comparison of Mid-Case Forecasts of Demand, Excluding DSM Forecasted Impact







- RFP distribution
 - Notification of RFP sent to over 800 1898 & Co. industry contacts
 - Notification of RFP sent via NAEMA email blast to over 800 recipients (NAEMA members, industry participants, and other interested parties)
- 130+ potential respondents downloaded RFP documents
- 30 companies submitted Notice of Intent (NOI)
 - 1 has retracted their NOI
- ~50 projects from 21 companies received on or before March 5th
- Project submittals currently being evaluated for potential future acquisition

Public Exhibit A Page 16 of 49

Develop Alternative Resource Plans

Laura Becker





Alternative Resource Plan Selection Methodology

- Additional Alternative Resource Plans developed since the December Stakeholder Meeting
 - 30 new Evergy ARPs, 1 new Evergy Metro and 1 new Evergy Missouri West



- See results slides for details
- Alternative Resource Plans developed since planned February Stakeholder Meeting
 - 14 new Evergy ARPs –

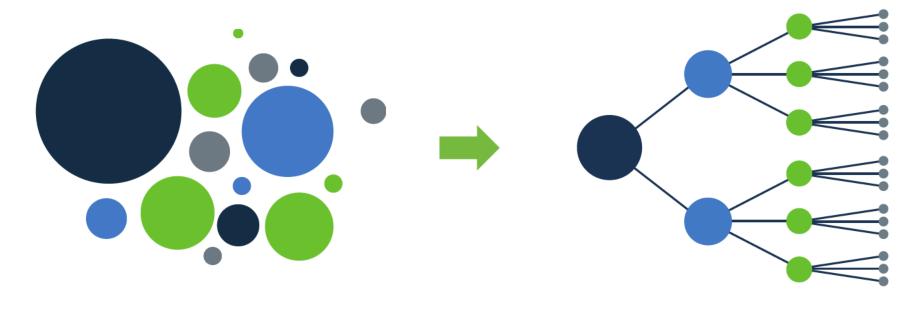
Test Critical Uncertain Factors & Create Scenarios

Laura Becker





Critical Uncertain Factor Approach



Uncertain Factors

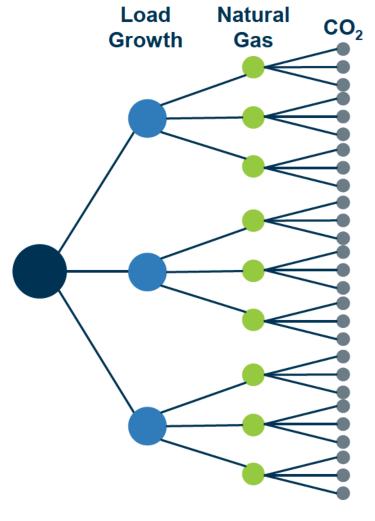
Analyzed individually to determine criticality (i.e., impact on Alternative Resource Plan ranking)

Scenarios

Constructed based on combinations of Critical Uncertain Factors (gas price, CO₂ pricing, load forecast, etc.)



Scenarios & Probabilities Modeled To-Date



Updated Probability Distribution

	Low	Mid	High
Load Growth	35%	50%	15%
Natural Gas	35%	50%	15%
CO ₂ Price	20%	60%	20%

Endpoint	Load Growth	Natural Gas	CO ₂	Endpoint Probability
1	High	High	High	0.5%
2	High	High	Mid	1.4%
3	High	High	Low	0.5%
4	High	Mid	High	1.5%
5	High	Mid	Mid	4.5%
6	High	Mid	Low	1.5%
7	High	Low	High	1.1%
8	High	Low	Mid	3.2%
9	High	Low	Low	1.1%
10	Mid	High	High	1.5%
11	Mid	High	Mid	4.5%
12	Mid	High	Low	1.5%
13	Mid	Mid	High	5.0%
14	Mid	Mid	Mid	15.0%
15	Mid	Mid	Low	5.0%
16	Mid	Low	High	3.5%
17	Mid	Low	Mid	10.5%
18	Mid	Low	Low	3.5%
19	Low	High	High	1.1%
20	Low	High	Mid	3.2%
21	Low	High	Low	1.1%
22	Low	Mid	High	3.5%
23	Low	Mid	Mid	10.5%
24	Low	Mid	Low	3.5%
25	Low	Low	High	2.5%
26	Low	Low	Mid	7.4%
27	Low	Low	Low	2.5%

Model Revenue Requirement & Other Key Metrics

Laura Becker





Revenue Requirement Calculations

ARP #1

ARP #2

ARP #3

ARP #4

ARP #n

Combinations of Resource Retirements / New Generation / DSM over 20 years

Scenario #1

Scenario #2

Scenario #3

...

Scenario #n

Net Present Value of Revenue Requirement (NPVRR) results for **Individual Scenarios**

Expected Value of NPVRR across all Scenarios

Made up of Critical Uncertain Factors (e.g., may consist of different wholesale market prices)











Preliminary Evergy Results – High CO₂ Restrictions







Preliminary Evergy Metro Results – No CO₂ Restrictions



Preliminary Evergy Metro Results – Mid CO₂ Restrictions



Preliminary Evergy Metro Results – High CO₂ Restrictions



Preliminary Evergy Metro Results – Expected Value









Preliminary Evergy Missouri West Results – Mid CO₂ Restrictions















Public Exhibit A Page 36 of 49

Preferred Plan Evaluation Framework

Kayla Messamore





Core Tenets of the IRP Process



Public Exhibit A Page 38 of 49

Next Steps

Kayla Messamore



Analytical Next Steps

- Additional Alternative Resource Plans
 - Grain Belt Express plans
 - Additional stand-alone utility plans
- Other
 - Flat to declining market price impacts
 - Behind-the-meter solar and energy storage sensitivity testing
 - Re-evaluate SPP renewable penetration scenario impacts



Per 20 CSR 4240-22.080 (5)(B) submit comments to:

Evergy Missouri Metro - EO-2021-0035

Evergy Missouri West - EO-2021-0036

by April 24th

Public Exhibit A Page 41 of 49

Appendix









Preliminary Evergy Results - No CO Restrictions (Cont.)



Preliminary Evergy Results – Mid CO Restrictions



Preliminary Evergy Results - Mid CO Restrictions (Cont.)



Preliminary Evergy Results – High CO Restrictions











Preliminary Evergy Results - Expected Value (Cont.)